# Mid-term Review Chapters 2-5, 13, 14

- Review Agents (2.1-2.3)
- Review State Space Search
  - Problem Formulation (3.1, 3.3)
  - Blind (Uninformed) Search (3.4)
  - Heuristic Search (3.5)
  - Local Search (4.1, 4.2)
- Review Adversarial (Game) Search (5.1-5.4)
- Review Probability & Bayesian Networks (13, 14.1-14.5)
- Please review your quizzes and old CS-171 tests
  - At least one question from a prior quiz or old CS-171 test will appear on the mid-term (and all other tests)

Review Agents Chapter 2.1-2.3

• Agent definition (2.1)

Rational Agent definition (2.2)
 – Performance measure

Task evironment definition (2.3)
 – PEAS acronym

#### Agents

 An agent is anything that can be viewed as perceiving its environment through sensors and acting upon that environment through actuators

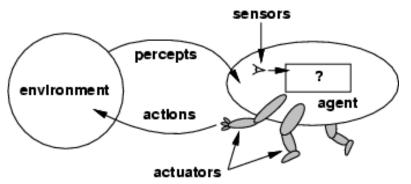
Human agent:

eyes, ears, and other organs for sensors; hands, legs, mouth, and other body parts for actuators

• Robotic agent:

cameras and infrared range finders for sensors; various motors for actuators

# Agents and environments



- Percept: agent's perceptual inputs at an instant
- The agent function maps from percept sequences to actions:  $[f: \mathcal{P}^* \rightarrow \mathcal{A}]$
- The agent program runs on the physical architecture to produce *f*
- agent = architecture + program

# Rational agents

- Rational Agent: For each possible percept sequence, a rational agent should select an action that is *expected* to maximize its performance measure, based on the evidence provided by the percept sequence and whatever built-in knowledge the agent has.
- Performance measure: An objective criterion for success of an agent's behavior ("cost", "reward", "utility")
- E.g., performance measure of a vacuum-cleaner agent could be amount of dirt cleaned up, amount of time taken, amount of electricity consumed, amount of noise generated, etc.

#### Task Environment

• Before we design an intelligent agent, we must specify its "task environment":

PEAS:

Performance measure Environment Actuators Sensors

## **Environment types**

- Fully observable (vs. partially observable): An agent's sensors give it access to the complete state of the environment at each point in time.
- Deterministic (vs. stochastic): The next state of the environment is completely determined by the current state and the action executed by the agent. (If the environment is deterministic except for the actions of other agents, then the environment is strategic)
- Episodic (vs. sequential): An agent's action is divided into atomic episodes. Decisions do not depend on previous decisions/actions.
- Known (vs. unknown): An environment is considered to be "known" if the agent understands the laws that govern the environment's behavior.

# Environment types

- Static (vs. dynamic): The environment is unchanged while an agent is deliberating. (The environment is semidynamic if the environment itself does not change with the passage of time but the agent's performance score does)
- **Discrete (vs. continuous):** A limited number of distinct, clearly defined percepts and actions.
  - How do we represent or abstract or model the world?
- Single agent (vs. multi-agent): An agent operating by itself in an environment. Does the other agent interfere with my performance measure?

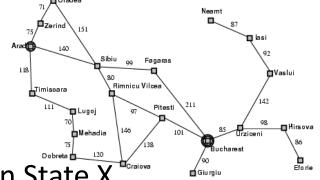
# Review State Space Search Chapters 3-4

- Problem Formulation (3.1, 3.3)
- Blind (Uninformed) Search (3.4)
  - Depth-First, Breadth-First, Iterative Deepening
  - Uniform-Cost, Bidirectional (if applicable)
  - Time? Space? Complete? Optimal?
- Heuristic Search (3.5)
  - A\*, Greedy-Best-First
- Local Search (4.1, 4.2)
  - Hill-climbing, Simulated Annealing, Genetic Algorithms
  - Gradient descent

#### **Problem Formulation**

A **problem** is defined by five items:

```
initial state, e.g., "at Arad"
actions
```



- Actions(X) = set of actions available in State  $\overline{X}$ 

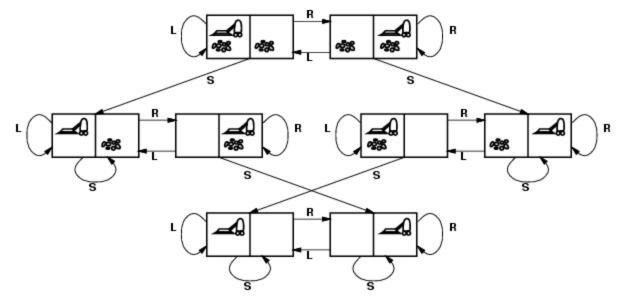
#### transition model

Result(S,A) = state resulting from doing action A in state S goal test, e.g., x = "at Bucharest", Checkmate(x) path cost (additive, i.e., the sum of the step costs)

- c(x,a,y) = step cost of action a in state x to reach state y
  - assumed to be  $\geq 0$

A **solution** is a sequence of actions leading from the initial state to a goal state

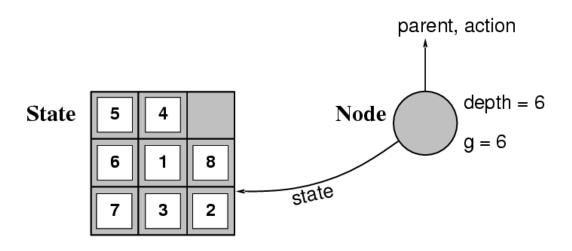
#### Vacuum world state space graph



- <u>states?</u> discrete: dirt and robot locations
- initial state? any
- actions? Left, Right, Suck
- transition model? as shown on graph
- goal test? no dirt at all locations
- path cost? 1 per action

#### Implementation: states vs. nodes

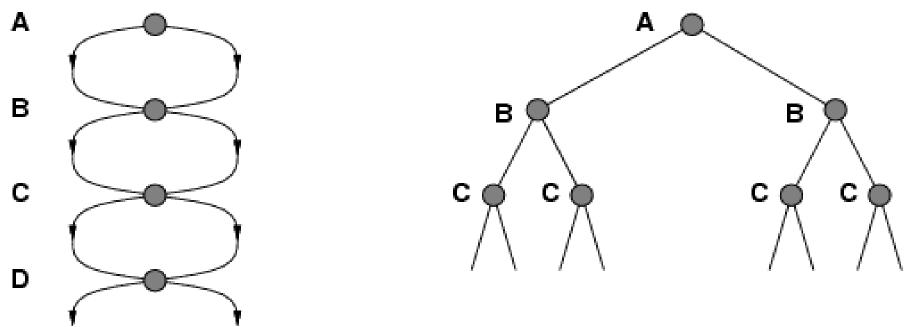
- A state is a (representation of) a physical configuration
- A node is a data structure constituting part of a search tree
- A node contains info such as:
  - state, parent node, action, path cost g(x), depth, etc.

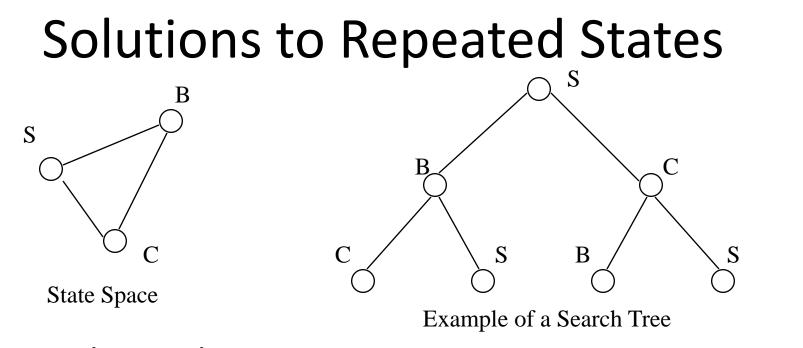


• The Expand function creates new nodes, filling in the various fields using the Actions(S) and Result(S,A) functions associated with the problem.

# Tree search vs. Graph search Review Fig. 3.7, p. 77

- Failure to detect repeated states can turn a linear problem into an exponential one!
- Test is often implemented as a hash table.





- Graph search
  - never generate a state generated before
    - must keep track of all possible states (uses a lot of memory)
    - e.g., 8-puzzle problem, we have 9! = 362,880 states
    - approximation for DFS/DLS: only avoid states in its (limited) memory: avoid infinite loops by checking path back to root.
  - "visited?" test usually implemented as a hash table

faster, but memory inefficient

#### General tree search Do <u>not</u> remember visited nodes

function TREE-SEARCH( problem, fringe) returns a solution, or failure  $fringe \leftarrow \text{INSERT}(\text{MAKE-NODE}(\text{INITIAL-STATE}[problem]), fringe)$ loop do Goal test after pop if *fringe* is empty then return failure  $node \leftarrow \text{REMOVE-FRONT}(fringe)$ **if** GOAL-TEST[*problem*](STATE[*node*]) **then return** SOLUTION(*node*)  $fringe \leftarrow \text{INSERTALL}(\text{EXPAND}(node, problem), fringe)$ function EXPAND(*node*, *problem*) returns a set of nodes  $successors \leftarrow \text{the empty set}$ for each action, result in SUCCESSOR-FN[problem](STATE[node]) do  $s \leftarrow a \text{ new NODE}$ PARENT-NODE[s]  $\leftarrow$  node; ACTION[s]  $\leftarrow$  action; STATE[s]  $\leftarrow$  result  $PATH-COST[s] \leftarrow PATH-COST[node] + STEP-COST(node, action, s)$  $\text{DEPTH}[s] \leftarrow \text{DEPTH}[node] + 1$ add s to successors return successors

# General graph search <u>Do</u> remember visited nodes

```
function GRAPH-SEARCH(problem, fringe) returns a solution, or failure

closed \leftarrow an empty set

fringe \leftarrow INSERT(MAKE-NODE(INITIAL-STATE[problem]), fringe)

loop do

if fringe is empty then return failure

node \leftarrow REMOVE-FRONT(fringe)

if GOAL-TEST[problem](STATE[node]) then return SOLUTION(node)

if STATE[node] is not in closed then

add STATE[node] to closed

fringe \leftarrow INSERTALL(EXPAND(node, problem), fringe)
```

# Breadth-first graph search

function BREADTH-FIRST-SEARCH(problem) returns a solution, or failure

node  $\leftarrow$  a node with STATE = problem.INITIAL-STATE, PATH-COST = 0 if problem.GOAL-TEST(node.STATE) then return SOLUTION(node) frontier  $\leftarrow$ a FIFO queue with node as the only element explored  $\leftarrow$  an empty set loop do if EMPTY?(frontier) then return failure node  $\leftarrow$  POP(frontier) /\* chooses the shallowest node in frontier \*/ add node.STATE to explored Goal test before push for each action in problem.ACTIONS(node.STATE) do child  $\leftarrow$  CHILD-NODE(problem, node, action) if child.STATE is not in explored or frontier then if problem.GOAL-TEST(child.STATE) then return SOLUTION(child) frontier  $\leftarrow$  INSERT(child, frontier)

**Figure 3.11** Breadth-first search on a graph.

#### Uniform cost graph search: sort by g A\* is identical but uses f=g+hGreedy best-first is identical but uses h

function UNIFORM-COST-SEARCH(problem) returns a solution, or failure

node  $\leftarrow$  a node with STATE = problem.INITIAL-STATE, PATH-COST = 0 frontier  $\leftarrow$  a priority queue ordered by PATH-COST, with node as the only element explored  $\leftarrow$  an empty set Goal test after pop

#### loop do

if EMPTY?(frontier) then return failure

node  $\leftarrow$  POP(frontier) /\* chooses the lowest-cost node in frontier \*/

if problem.GOAL-TEST(node.STATE) then return SOLUTION(node)

add node.STATE to explored

for each action in problem.ACTIONS(node.STATE) do child  $\leftarrow$  CHILD-NODE(problem, node, action) if child.STATE is not in explored or frontier then frontier ← INSERT(child, frontier) else if child.STATE is in frontier with higher PATH-COST then replace that frontier node with child

Uniform-cost search on a graph. The algorithm is identical to the general Figure 3.14 graph search algorithm in Figure 3.7, except for the use of a priority queue and the addition of an extra check in case a shorter path to a frontier state is discovered. The data structure for frontier needs to support efficient membership testing, so it should combine the capabilities of a priority queue and a hash table.

# Depth-limited search & IDS

function DEPTH-LIMITED-SEARCH(problem, limit) returns s RECURSIVE-DLS(MAKE-NODE(INITIAL-STATE[problem]),		
function RECURSIVE-DLS( <i>node</i> , <i>problem</i> , <i>limit</i> ) returns soln/ $cutoff$ -occurred? $\leftarrow$ false		
if GOAL-TEST[problem](STATE[node]) then return SOLUT else if DEPTH[node] = limit then return cutoff		
else for each successor in EXPAND(node, problem) do $result \leftarrow \text{RECURSIVE-DLS}(successor, problem, limit)$ if $result = cutoff$ then $cutoff$ -occurred? $\leftarrow$ true else if $result \neq failure$ then return $result$	Iterate over s call recursive Goal test at h	ely on each.
if cutoff-occurred? then return cutoff else return failure		

function ITERATIVE-DEEPENING-SEARCH( *problem*) returns a solution, or failure

inputs: *problem*, a problem

for  $depth \leftarrow 0$  to  $\infty$  do  $result \leftarrow DEPTH-LIMITED-SEARCH(problem, depth)$ if  $result \neq$  cutoff then return result

# Blind Search Strategies (3.4)

- Depth-first: Add successors to front of queue
- Breadth-first: Add successors to back of queue
- Uniform-cost: Sort queue by path cost g(n)
- Depth-limited: Depth-first, cut off at limit /
- Iterated-deepening: Depth-limited, increasing I
- Bidirectional: Breadth-first from goal, too.

#### <u>Review "Example hand-simulated search"</u>

- Slides 29-38, Lecture on "Uninformed Search"

# Search strategy evaluation

- A search strategy is defined by the order of node expansion
- Strategies are evaluated along the following dimensions:
  - completeness: does it always find a solution if one exists?
  - time complexity: number of nodes generated
  - space complexity: maximum number of nodes in memory
  - optimality: does it always find a least-cost solution?
- Time and space complexity are measured in terms of
  - b: maximum branching factor of the search tree
  - *d*: depth of the least-cost solution
  - *m*: maximum depth of the state space (may be  $\infty$ )
  - (UCS: C\*: true cost to optimal goal; ε > 0: minimum step cost)

# Summary of algorithms Fig. 3.21, p. 91

Criterion	Breadth- First	Uniform- Cost	Depth- First	Depth- Limited	Iterative Deepening DLS	Bidirectional (if applicable)
Complete?	Yes[a]	Yes[a,b]	No	No	Yes[a]	Yes[a,d]
Time	O(b <sup>d</sup> )	O(b <sup>⊥1+C*/ε</sup> )	O(b <sup>m</sup> )	O(b <sup>I</sup> )	O(b <sup>d</sup> )	O(b <sup>d/2</sup> )
Space	O(b <sup>d</sup> )	O(b <sup>⊥1+C*/ε</sup> )	O(bm)	O(bl)	O(bd)	O(b <sup>d/2</sup> )
Optimal?	Yes[c]	Yes	No	No	Yes[c]	Yes[c,d]

There are a number of footnotes, caveats, and assumptions.

See Fig. 3.21, p. 91.

- [a] complete if b is finite
- [b] complete if step costs  $\geq \epsilon > 0$
- [c] optimal if step costs are all identical

(also if path cost non-decreasing function of depth only)

[d] if both directions use breadth-first search (also if both directions use uniform-cost search with step costs  $\geq \epsilon > 0$ )

Generally the preferred uninformed search strategy

# Summary

- Generate the search space by applying actions to the initial state and all further resulting states.
- Problem: initial state, actions, transition model, goal test, step/path cost
- Solution: sequence of actions to goal
- Tree-search (don't remember visited nodes) vs.
   Graph-search (do remember them)
- Search strategy evaluation: b, d, m (UCS: C\*, ε)
   Complete? Time? Space? Optimal?

# Heuristic function (3.5)

#### Heuristic:

- Definition: a commonsense rule (or set of rules) intended to increase the probability of solving some problem
- "using rules of thumb to find answers"

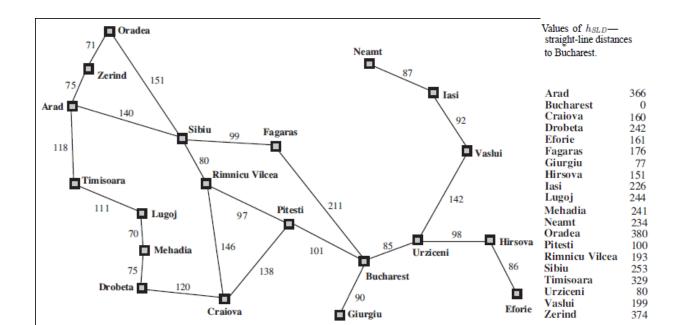
#### Heuristic function h(n)

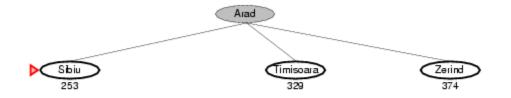
- Estimate of (optimal) cost from n to goal
- Defined using only the <u>state</u> of node n
- h(n) = 0 if n is a goal node
- Example: straight line distance from n to Bucharest
  - Note that this is not the true state-space distance
  - It is an estimate actual state-space distance can be higher
- Provides problem-specific knowledge to the search algorithm

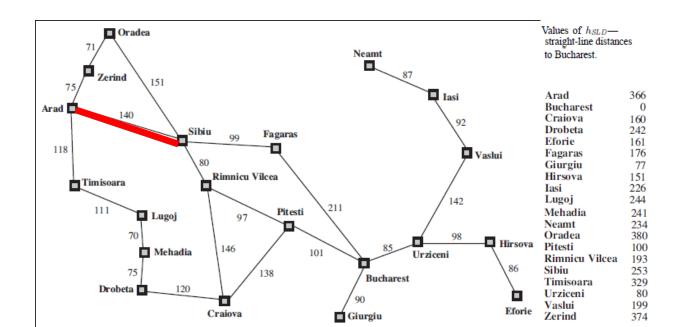
# Greedy best-first search

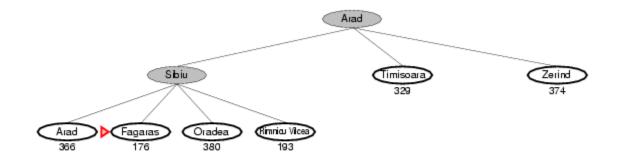
- h(n) = estimate of cost from n to goal
  - e.g., h(n) = straight-line distance from n to Bucharest
- Greedy best-first search expands the node that appears to be closest to goal.
  - Sort queue by h(n)
- Not an optimal search strategy
  - May perform well in practice

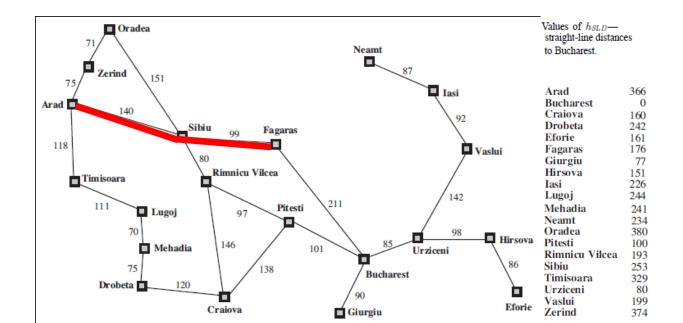


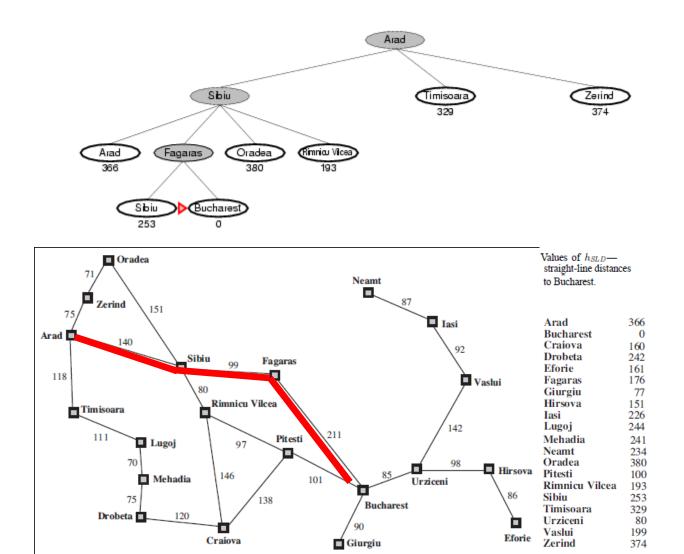




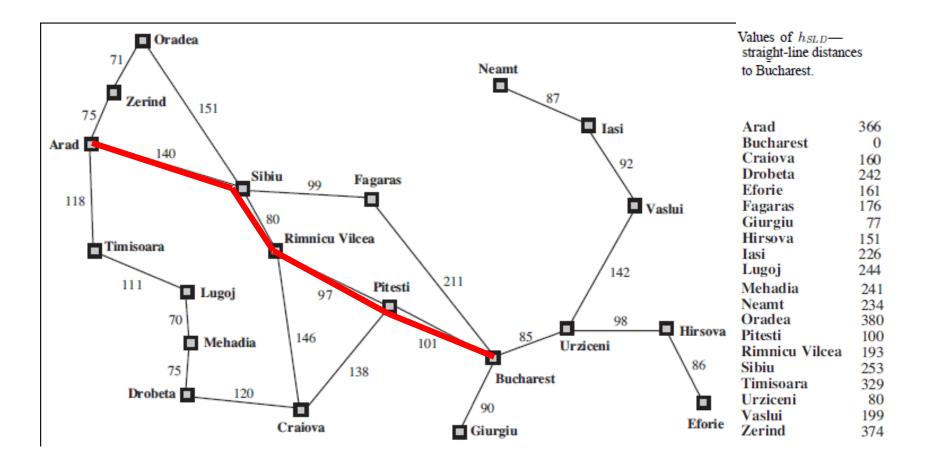






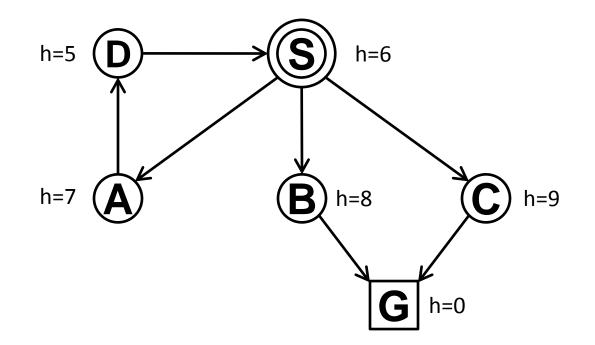


# **Optimal Path**



#### Greedy Best-first Search With tree search, will become stuck in this loop

Order of node expansion: <u>S A D S A D S A D...</u> Path found: <u>none</u> Cost of path found: <u>none</u>.



## Properties of greedy best-first search

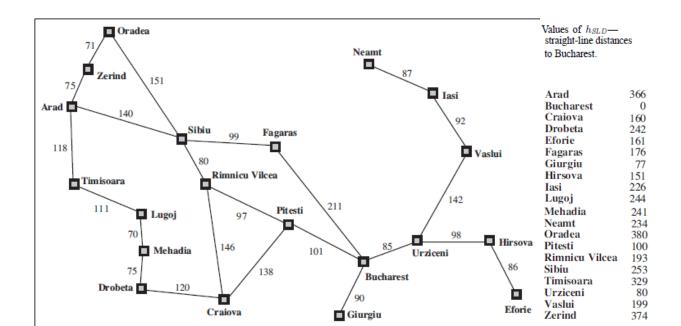
- <u>Complete?</u>
  - Tree version can get stuck in loops.
  - Graph version is complete in finite spaces.
- <u>Time?</u> *O(b<sup>m</sup>)* 
  - A good heuristic can give dramatic improvement
- <u>Space?</u> O(1) tree search, O(b<sup>m</sup>) graph search
  - Graph search keeps all nodes in memory
  - A good heuristic can give **<u>dramatic</u>** improvement
- Optimal? No
  - E.g., Arad → Sibiu → Rimnicu Vilcea → Pitesti → Bucharest is shorter!

# A<sup>\*</sup> search

- Idea: avoid paths that are already expensive
  - Generally the preferred simple heuristic search
  - Optimal if heuristic is: admissible (tree search)/consistent (graph search)
- Evaluation function f(n) = g(n) + h(n)
  - g(n) = known path cost so far to node n.
  - -h(n) =<u>estimate</u> of (optimal) cost to goal from node n.
  - f(n) = g(n)+h(n)
    - = <u>estimate</u> of total cost to goal through node n.
- Priority queue sort function = f(n)

# A<sup>\*</sup> tree search example



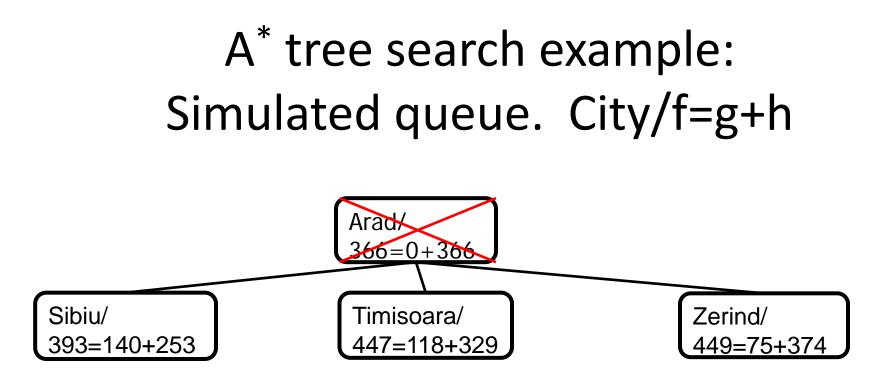


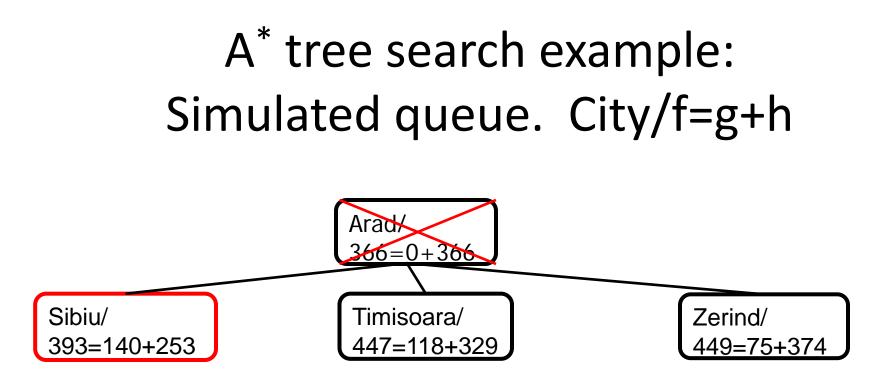
# A<sup>\*</sup> tree search example: Simulated queue. City/f=g+h

- Next:
- Children:
- Expanded:
- Frontier: Arad/366=0+366

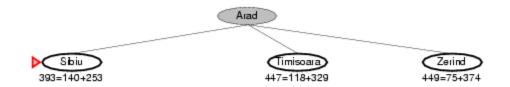
# A<sup>\*</sup> tree search example: Simulated queue. City/f=g+h

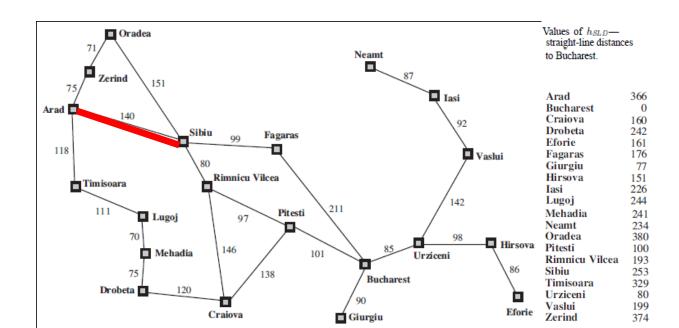
- Next: Arad/366=0+366
- Children: Sibiu/393=140+253, Timisoara/447=118+329, Zerind/449=75+374
- Expanded: Arad/366=0+366
- Frontier: Arad/366=0+366, Sibiu/393=140+253 Timisoara/447=118+329, Zerind/449=75+374



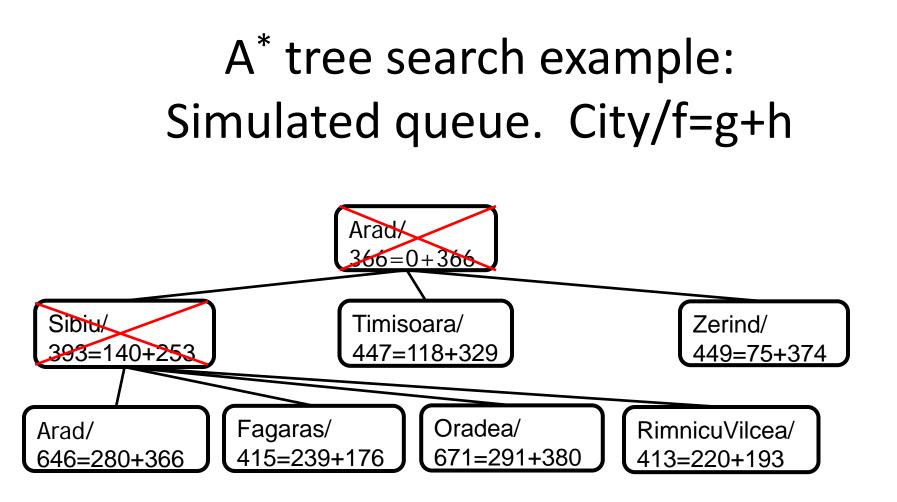


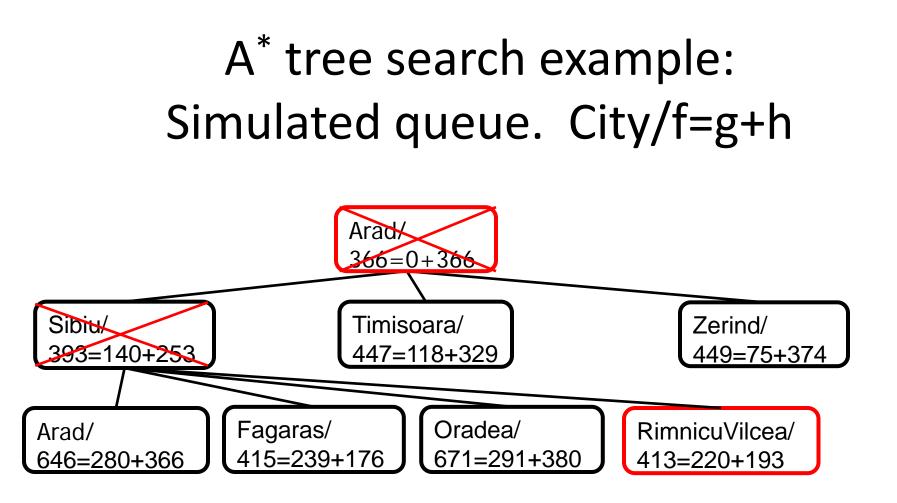
### A<sup>\*</sup> tree search example



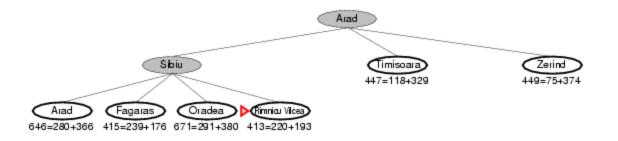


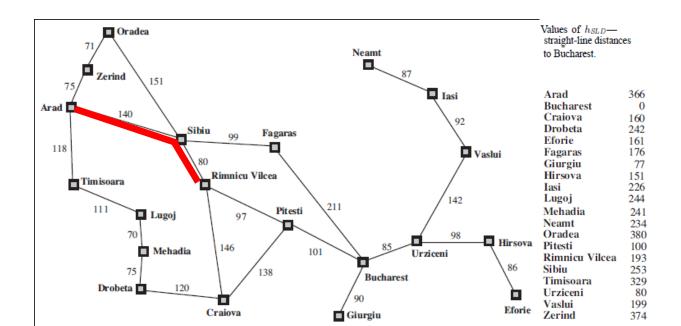
- Next: Sibiu/393=140+253
- Children: Arad/646=280+366, Fagaras/415=239+176, Oradea/671=291+380, RimnicuVilcea/413=220+193
- Expanded: Arad/366=0+366, Sibiu/393=140+253
- Frontier: Arad/366=0+366, Sibiu/393=140+253, Timisoara/447=118+329, Zerind/449=75+374, Arad/646=280+366, Fagaras/415=239+176, Oradea/671=291+380, RimnicuVilcea/413=220+193



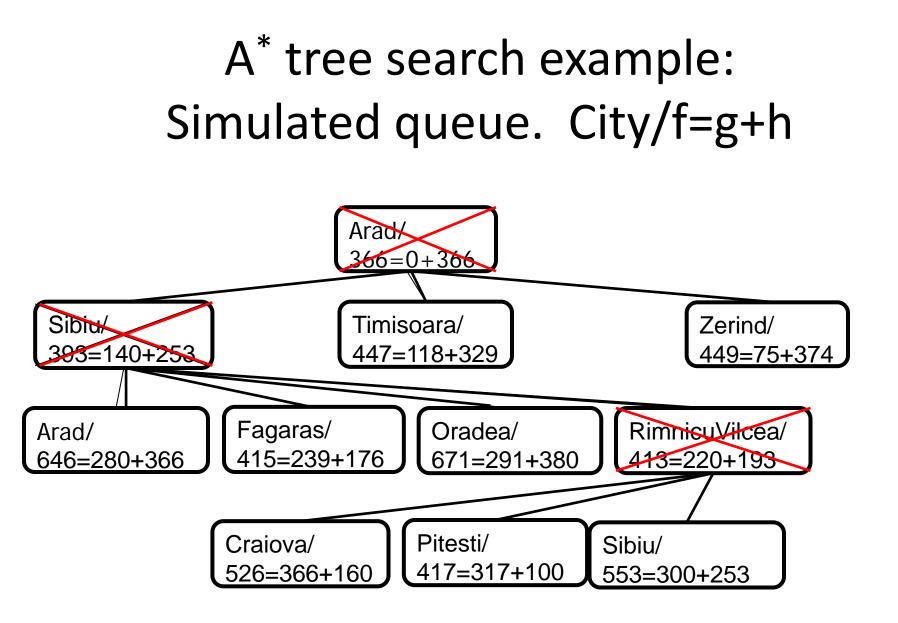


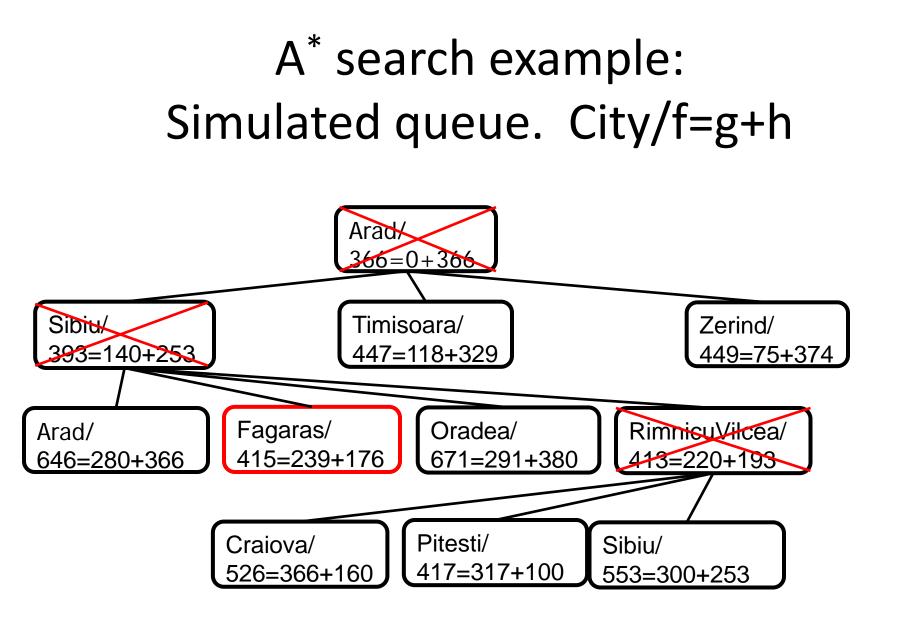
### A<sup>\*</sup> tree search example



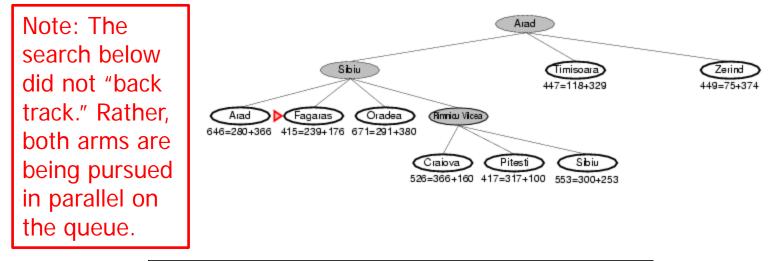


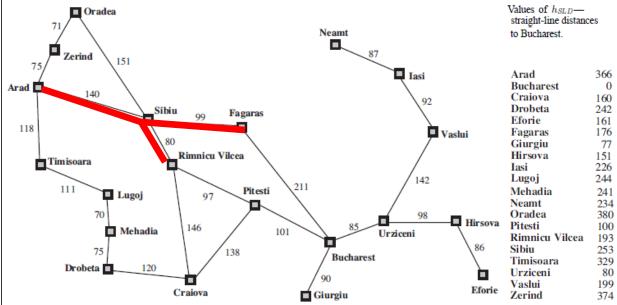
- Next: RimnicuVilcea/413=220+193
- Children: Craiova/526=366+160, Pitesti/417=317+100, Sibiu/553=300+253
- Expanded: Arad/366=0+366, Sibiu/393=140+253, RimnicuVilcea/413=220+193
- Frontier: Arad/366=0+366, Sibiu/393=140+253, Timisoara/447=118+329, Zerind/449=75+374, Arad/646=280+366, Fagaras/415=239+176, Oradea/671=291+380, RimnicuVilcea/413=220+193, Craiova/526=366+160, Pitesti/417=317+100, Sibiu/553=300+253





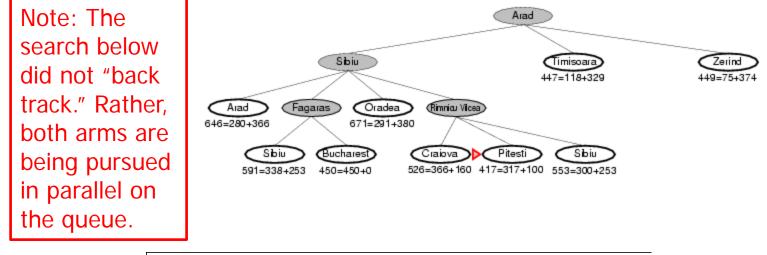
## A\* tree search example

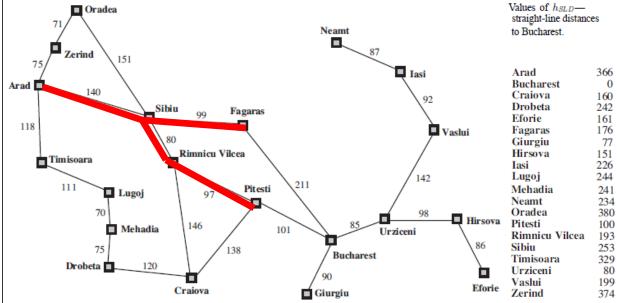




- Next: Fagaras/415=239+176
- Children: Bucharest/450=450+0, Sibiu/591=338+253
- Expanded: Arad/366=0+366, Sibiu/393=140+253, RimnicuVilcea/413=220+193, Fagaras/415=239+176
- Frontier: Arad/366=0+366, Sibiu/393=140+253, Timisoara/447=118+329, Zerind/449=75+374, Arad/646=280+366, Fagaras/415=239+176, Oradea/671=291+380, RimnicuVilcea/413=220+193, Craiova/526=366+160 Pitesti/417=317+100 Sibiu/553=300+253, Bucharest/450=450+0, Sibiu/591=338+253

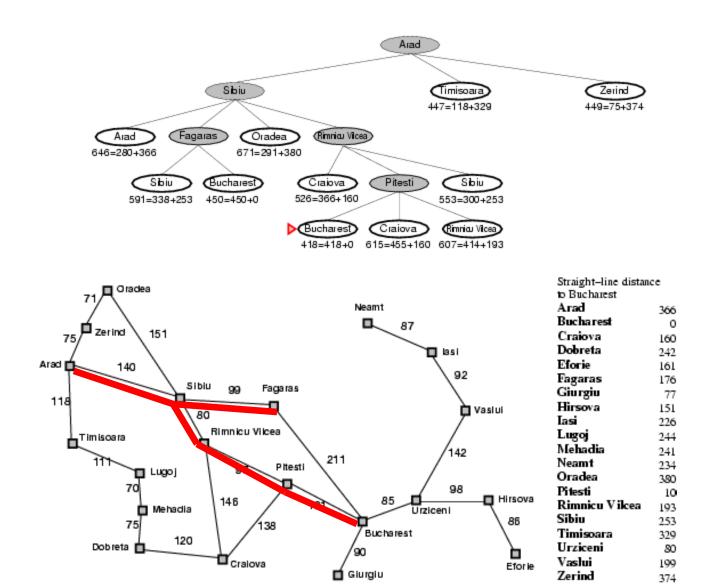
## A\* tree search example



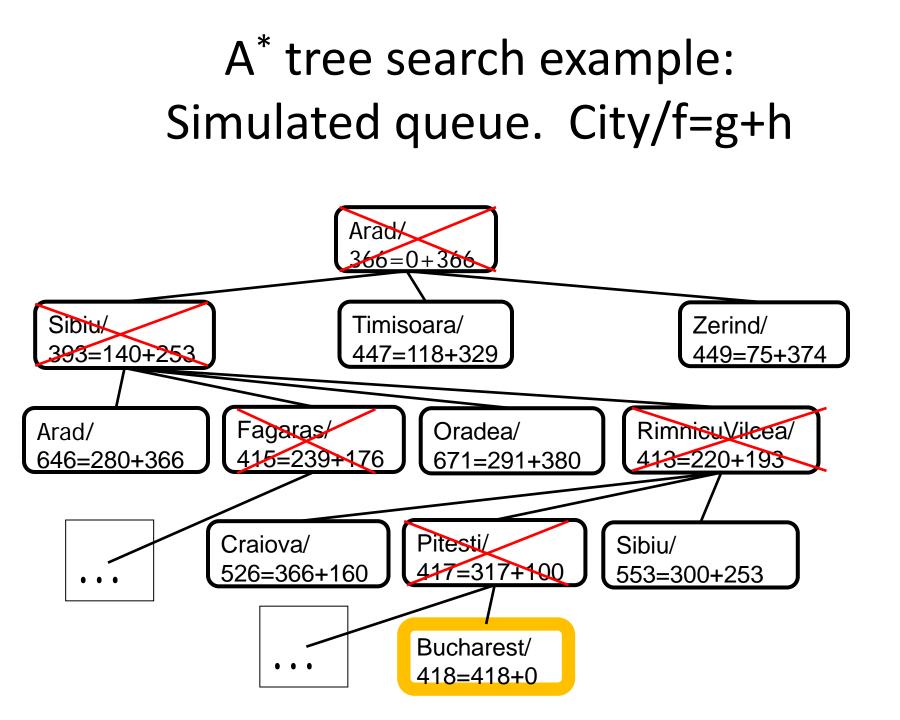


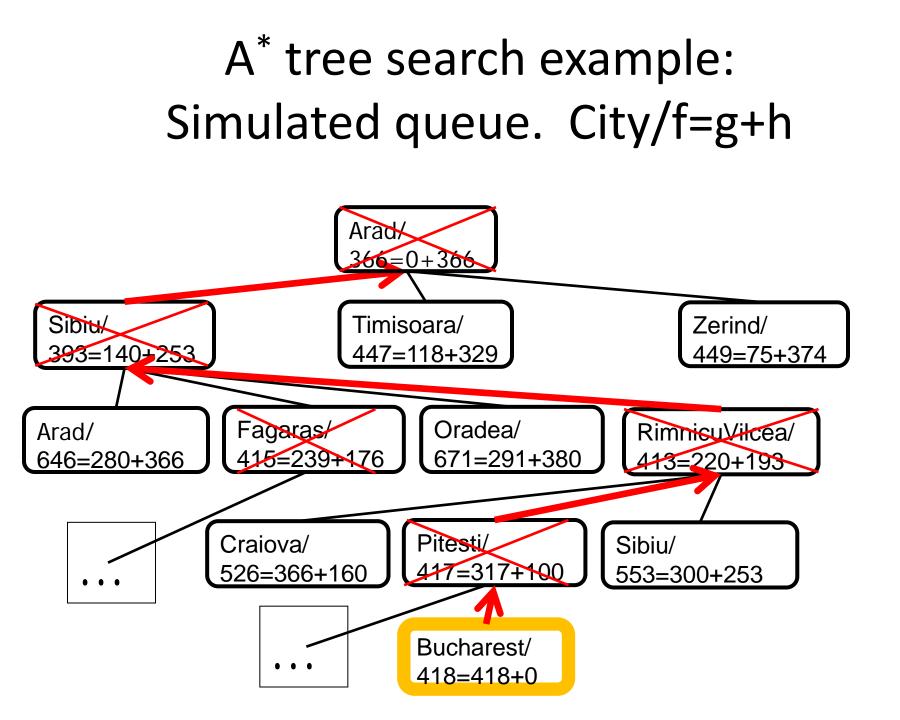
- Next: Pitesti/417=317+100
- Children: Bucharest/418=418+0, Craiova/615=455+160, RimnicuVilcea/607=414+193
- Expanded: Arad/366=0+366, Sibiu/393=140+253, RimnicuVilcea/413=220+193, Fagaras/415=239+176, Pitesti/417=317+100
- Frontier: Arad/366=0+366, Sibiu/393=140+253, Timisoara/447=118+329, Zerind/449=75+374, Arad/646=280+366, Fagaras/415=239+176, Oradea/671=291+380, RimnicuVilcea/413=220+193, Craiova/526=366+160, Pitesti/417=317+100, Sibiu/553=300+253, Bucharest/450=450+0, Sibiu/591=338+253, Bucharest/418=418+0, Craiova/615=455+160, RimnicuVilcea/607=414+193

## A\* tree search example



- Next: Bucharest/418=418+0
- Children: None; goal test succeeds.
- Expanded: Arad/366=0+366, Sibiu/393=140+253, RimnicuVilcea/413=220+193, Fagaras/415=239+176, Pitesti/417=317+100, Bucharest/418=418+0
- Note that Frontier: Arad/366=0+366, Sibiu/393=140+253, the short Timisoara/447=118+329, Zerind/449=75+374, expensive Arad/646=280+366, Fagaras/415=239+176, path stays Oradea/671=291+380, RimnicuVilcea/413=220+193, on the Craiova/526=366+160, Pitesti/417=317 queue. Sibiu/553=300+253, Bucharest/450=450+0, < The long Sibiu/591=338+253, Bucharest/418=418+0, < cheap Craiova/615=455+160, RimnicuVilcea/607=414+193 path is found and
  - returned.





## Properties of A\*

#### <u>Complete?</u> Yes

(unless there are infinitely many nodes with  $f \le f(G)$ ; can't happen if step-cost  $\ge \varepsilon > 0$ )

• <u>Time/Space?</u> Exponential *O*(*b<sup>d</sup>*)

except if:  $|h(n) - h^*(n)| \leq O(\log h^*(n))$ 

Optimal?

(with: Tree-Search, admissible heuristic; Graph-Search, consistent heuristic)

• **Optimally Efficient?** 

(no optimal algorithm with same heuristic is guaranteed to expand fewer nodes)

## Admissible heuristics

- A heuristic h(n) is admissible if for every node n,
   h(n) ≤ h<sup>\*</sup>(n), where h<sup>\*</sup>(n) is the true cost to reach the goal state from n.
- An admissible heuristic never overestimates the cost to reach the goal, i.e., it is optimistic
- Example: h<sub>SLD</sub>(n) (never overestimates the actual road distance)
- Theorem: If h(n) is admissible, A\* using TREE-SEARCH is optimal

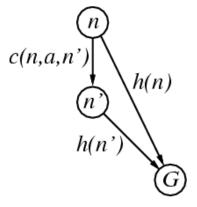
## Consistent heuristics (consistent => admissible)

• A heuristic is consistent if for every node *n*, every successor *n*' of *n* generated by any action *a*,

 $h(n) \leq c(n,a,n') + h(n')$ 

• If *h* is consistent, we have

```
\begin{array}{ll} f(n') = g(n') + h(n') & (by \ def.) \\ &= g(n) + c(n,a,n') + h(n') & (g(n') = g(n) + c(n.a.n')) \\ &\geq g(n) + h(n) = f(n) & (consistency) \\ f(n') &\geq f(n) \end{array}
```



• i.e., *f*(*n*) is non-decreasing along any path.

It's the triangle inequality !

• Theorem:

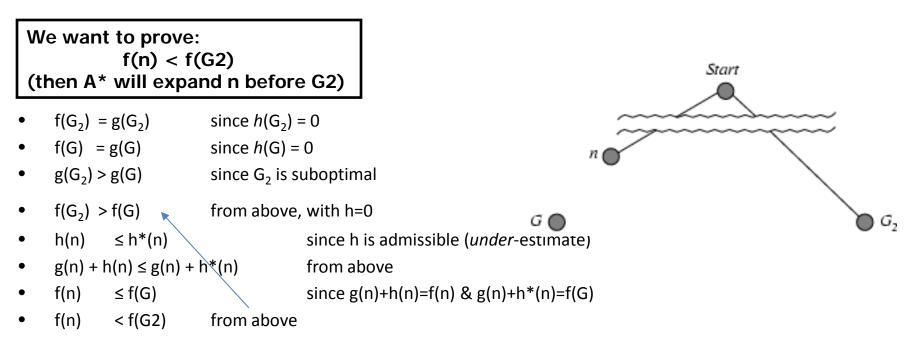
If *h(n)* is consistent, A\* using GRAPH-SEARCH is optimal

keeps all checked nodes in memory to avoid repeated states

## Optimality of A<sup>\*</sup> (proof)

Tree Search, where h(n) is admissible

 Suppose some suboptimal goal G<sub>2</sub> has been generated and is in the frontier. Let n be an unexpanded node in the frontier such that n is on a shortest path to an optimal goal G.



## Dominance

- IF  $h_2(n) \ge h_1(n)$  for all nTHEN  $h_2$  dominates  $h_1$ 
  - $-h_2$  is <u>almost always better</u> for search than  $h_1$
  - $-h_2$  guarantees to expand no more nodes than does  $h_1$
  - $-h_2$  almost always expands fewer nodes than does  $h_1$
  - Not useful unless both  $h_1 \& h_2$  are admissible/consistent
- Typical 8-puzzle search costs (average number of nodes expanded):
  - d=12 IDS = 3,644,035 nodes  $A^*(h_1) = 227 nodes$  $A^*(h_2) = 73 nodes$
  - d=24 IDS = too many nodes  $A^*(h_1) = 39,135$  nodes  $A^*(h_2) = 1,641$  nodes

## Local search algorithms (4.1, 4.2)

- In many optimization problems, the path to the goal is irrelevant; the goal state itself is the solution
- State space = set of "complete" configurations
- Find configuration satisfying constraints, e.g., n-queens
- In such cases, we can use local search algorithms
- keep a single "current" state, try to improve it.
- Very memory efficient (only remember current state)

## **Random Restart Wrapper**

- These are stochastic local search methods – Different solution for each trial and initial state
- Almost every trial hits difficulties (see below)
   Most trials will not yield a good result (sadly)
- Many random restarts improve your chances

   Many "shots at goal" may, finally, get a good one
- Restart a random initial state; <u>many times</u>
   Report the best result found; <u>across many trials</u>

## **Random Restart Wrapper**

BestResultFoundSoFar <- infinitely bad;</pre>

UNTIL ( you are tired of doing it ) DO  $\{$ 

Result <- ( Local search from random initial state );

IF (Result is better than BestResultFoundSoFar)

THEN (Set BestResultFoundSoFar to Result);

#### RETURN BestResultFoundSoFar;

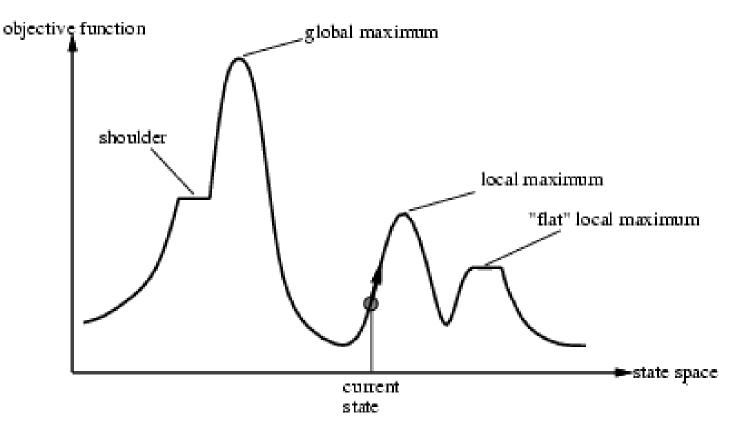
ł

Typically, "you are tired of doing it" means that some resource limit is exceeded, e.g., number of iterations, wall clock time, CPU time, etc. It may also mean that Result improvements are small and infrequent, e.g., less than 0.1% Result improvement in the last week of run time.

## **Local Search Difficulties**

These difficulties apply to ALL local search algorithms, and become MUCH more difficult as the dimensionality of the search space increases to high dimensions.

- Problems: depending on state, can get stuck in local maxima
  - Many other problems also endanger your success!!



## **Local Search Difficulties**

These difficulties apply to ALL local search algorithms, and become MUCH more difficult as the dimensionality of the search space increases to high dimensions.

- Ridge problem: Every neighbor appears to be downhill
  - But the search space has an uphill!! (worse in high dimensions)

<u>Ridge:</u> Fold a piece of paper and hold it tilted up at an unfavorable angle to every possible search space step. Every step leads downhill; but the ridge leads uphill.




Figure 4.4 FILES: figures/ridge.eps (Tue Nov 3 16:23:29 2009). Illustration of why ridges cause difficulties for hill climbing. The grid of states (dark circles) is superimposed on a ridge rising from left to right, creating a sequence of local maxima that are not directly connected to each other. From each local maximum, all the available actions point downhill.

## Hill-climbing search

"Like climbing Everest in thick fog with amnesia"

function HILL-CLIMBING(*problem*) returns a state that is a local maximum inputs: *problem*, a problem local variables: *current*, a node *neighbor*, a node *current*  $\leftarrow$  MAKE-NODE(INITIAL-STATE[*problem*]) loop do *neighbor*  $\leftarrow$  a highest-valued successor of *current* if VALUE[neighbor]  $\leq$  VALUE[current] then return STATE[*current*] *current*  $\leftarrow$  *neighbor* 

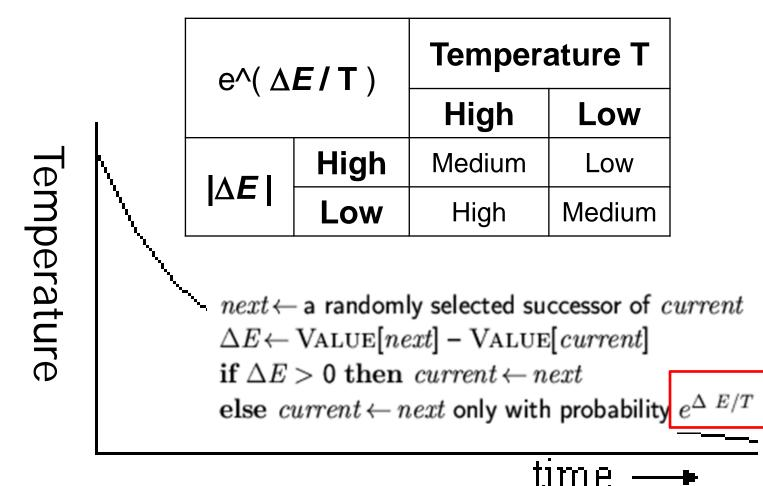
## Simulated annealing search

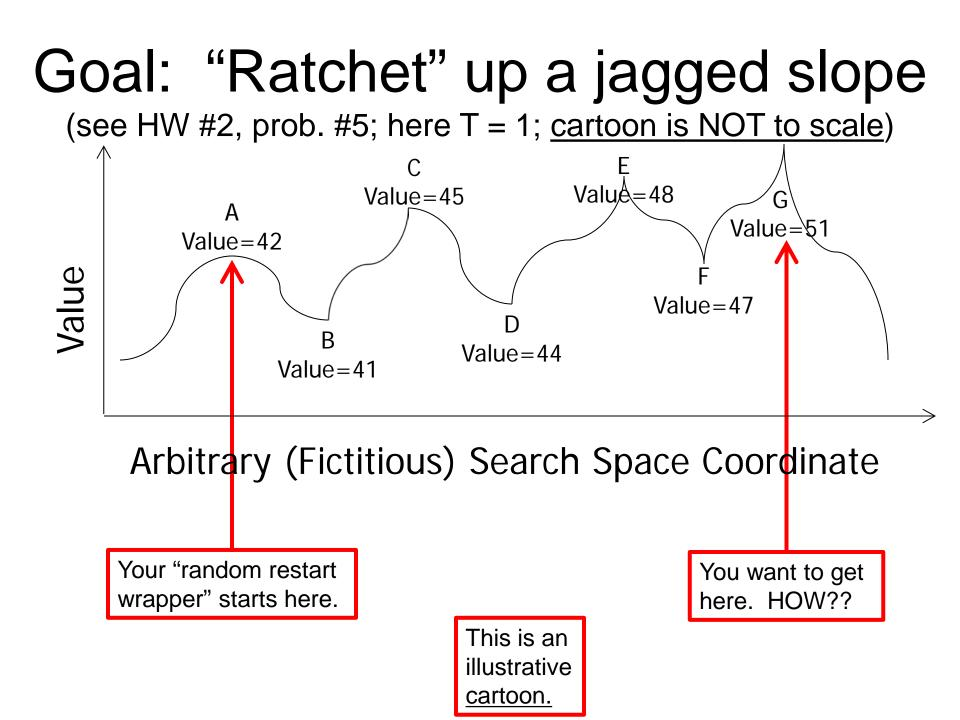
 Idea: escape local maxima by allowing some "bad" moves but gradually decrease their frequency

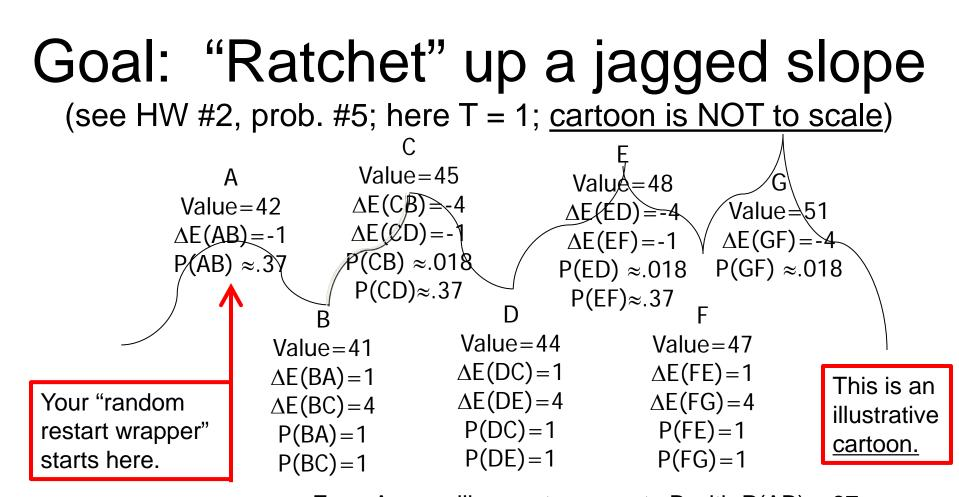
> function SIMULATED-ANNEALING (problem, schedule) returns a solution state inputs: problem, a problem schedule, a mapping from time to "temperature" local variables: current, a node next, a node T, a "temperature" controlling prob. of downward steps  $current \leftarrow MAKE-NODE(INITIAL-STATE[problem])$ for  $t \leftarrow 1$  to  $\infty$  do  $T \leftarrow schedule[t]$ Improvement: Track the if T = 0 then return current BestResultFoundSoFar.  $next \leftarrow a$  randomly selected successor of currentHere, this slide follows  $\Delta E \leftarrow \text{VALUE}[next] - \text{VALUE}[current]$ Fig. 4.5 of the textbook, if  $\Delta E > 0$  then  $current \leftarrow next$ else  $current \leftarrow next$  only with probability  $e^{\Delta E/T}$ which is simplified.

## P(accepting a worse successor)

Decreases as Temperature T decreases Increases as  $|\Delta E|$  decreases (Sometimes step size also decreases with T)





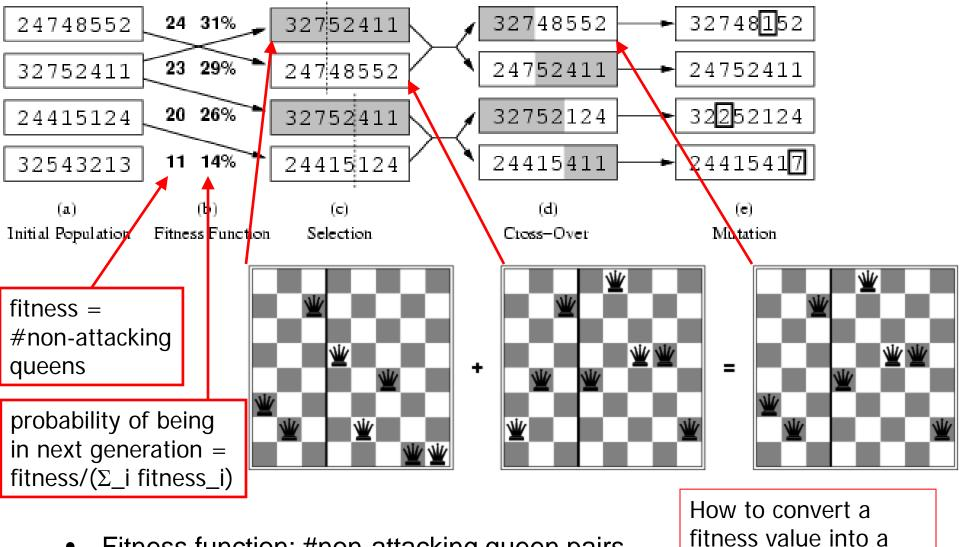




From A you will accept a move to B with P(AB)  $\approx$ .37. From B you are equally likely to go to A or to C. From C you are  $\approx$ 20X more likely to go to D than to B. From D you are equally likely to go to C or to E. From E you are  $\approx$ 20X more likely to go to F than to D. From F you are equally likely to go to E or to G. Remember best point you ever found (G or neighbor?).

# Genetic algorithms (Darwin!!)

- A state = a string over a finite alphabet (an <u>individual</u>)
- Start with *k* randomly generated states (a <u>population</u>)
- <u>Fitness</u> function (= our heuristic objective function).
   Higher fitness values for better states.
- <u>Select</u> individuals for next generation based on fitness – P(individual in next gen.) = individual fitness/ $\Sigma$  population fitness
- Crossover fit parents to yield next generation (off-spring)
- <u>Mutate</u> the offspring randomly with some low probability



- Fitness function: #non-attacking queen pairs
  - min = 0, max = 8 × 7/2 = 28
- $\Sigma_i \text{ fitness}_i = 24+23+20+11 = 78$
- P(child\_1 in next gen.) = fitness\_1/( $\Sigma_i$  fitness\_i) = 24/78 = 31%
- P(child\_2 in next gen.) = fitness\_ $2/(\Sigma_i \text{ fitness}_i) = 23/78 = 29\%$ ; etc

probability of being in

the next generation.

## Review Adversarial (Game) Search Chapter 5.1-5.4

- Minimax Search with Perfect Decisions (5.2)
  - Impractical in most cases, but theoretical basis for analysis
- Minimax Search with Cut-off (5.4)
  - Replace terminal leaf utility by heuristic evaluation function
- Alpha-Beta Pruning (5.3)
  - The fact of the adversary leads to an advantage in search!
- Practical Considerations (5.4)
  - Redundant path elimination, look-up tables, etc.

### Games as Search

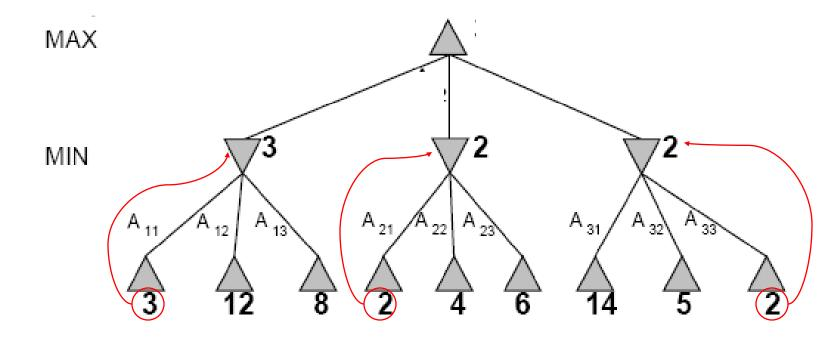
- Two players: MAX and MIN
- MAX moves first and they take turns until the game is over
  - Winner gets reward, loser gets penalty.
  - "Zero sum" means the sum of the reward and the penalty is a constant.
- Formal definition as a search problem:
  - Initial state: Set-up specified by the rules, e.g., initial board configuration of chess.
  - **Player(s):** Defines which player has the move in a state.
  - Actions(s): Returns the set of legal moves in a state.
  - **Result(s,a):** Transition model defines the result of a move.
  - (2<sup>nd</sup> ed.: Successor function: list of (move, state) pairs specifying legal moves.)
  - **Terminal-Test(s):** Is the game finished? True if finished, false otherwise.
  - **Utility function(s,p):** Gives numerical value of terminal state s for player p.
    - E.g., win (+1), lose (-1), and draw (0) in tic-tac-toe.
    - E.g., win (+1), lose (0), and draw (1/2) in chess.
- MAX uses search tree to determine "best" next move.

## An optimal procedure: The Min-Max method

Will find the optimal strategy and best next move for Max:

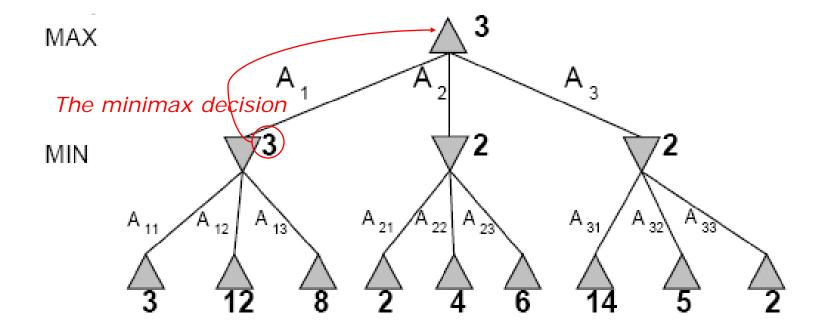
- 1. Generate the whole game tree, down to the leaves.
- 2. Apply utility (payoff) function to each leaf.
- 3. Back-up values from leaves through branch nodes:
  - a Max node computes the Max of its child values
  - a Min node computes the Min of its child values
- 4. At root: choose move leading to the child of highest value.

## **Two-Ply Game Tree**



## **Two-Ply Game Tree**

Minimax maximizes the utility of the worst-case outcome for Max



## Pseudocode for Minimax Algorithm

function MINIMAX-DECISION(*state*) returns *an action* inputs: *state*, current state in game

return arg max<sub> $a \in ACTIONS(state)</sub> MIN-VALUE(Result(state, a))$ </sub>

function MAX-VALUE(state) returns a utility value
if TERMINAL-TEST(state) then return UTILITY(state)

 $V \leftarrow -\infty$ 

for a in ACTIONS(state) do

 $v \leftarrow MAX(v, MIN-VALUE(Result(state, a)))$ 

return V

function MIN-VALUE(*state*) returns a utility value if TERMINAL-TEST(*state*) then return UTILITY(*state*)  $v \leftarrow +\infty$ 

for a in ACTIONS(state) do

V ← MIN(v,MAX-VALUE(Result(state,a)))

return V

## **Properties of minimax**

### <u>Complete?</u>

- Yes (if tree is finite).

### Optimal?

- Yes (against an optimal opponent).
- Can it be beaten by an opponent playing sub-optimally?
  - No. (Why not?)
- <u>Time complexity?</u>

- O(b<sup>m</sup>)

### • Space complexity?

- O(bm) (depth-first search, generate all actions at once)
- O(m) (backtracking search, generate actions one at a time)

#### Cutting off search

 $M{\scriptstyle\rm INIMAX}C{\scriptstyle\rm UTOFF}$  is identical to  $M{\scriptstyle\rm INIMAX}V{\scriptstyle\rm ALUE}$  except

- 1. TERMINAL? is replaced by CUTOFF?
- 2. UTILITY is replaced by  $\operatorname{EVAL}$

Does it work in practice?

 $b^m = 10^6, \quad b = 35 \quad \Rightarrow \quad m = 4$ 


4-ply lookahead is a hopeless chess player!


 $\begin{array}{l} \mbox{4-ply} \approx \mbox{human novice} \\ \mbox{8-ply} \approx \mbox{typical PC, human master} \\ \mbox{12-ply} \approx \mbox{Deep Blue, Kasparov} \end{array}$ 

### Static (Heuristic) Evaluation Functions

- An Evaluation Function:
  - Estimates how good the current board configuration is for a player.
  - Typically, evaluate how good it is for the player, how good it is for the opponent, then subtract the opponent's score from the player's.
  - Othello: Number of white pieces Number of black pieces
  - Chess: Value of all white pieces Value of all black pieces
- Typical values from -infinity (loss) to +infinity (win) or [-1, +1].
- If the board evaluation is X for a player, it's -X for the opponent
  - "Zero-sum game"

### **Evaluation functions**





Black to move

White slightly better

White to move

Black winning

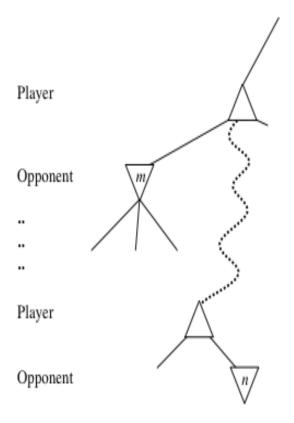
For chess, typically *linear* weighted sum of features

 $Eval(s) = w_1 f_1(s) + w_2 f_2(s) + \ldots + w_n f_n(s)$ 

e.g.,  $w_1 = 9$  with  $f_1(s) =$  (number of white queens) – (number of black queens), etc.

## General alpha-beta pruning

- Consider a node *n* in the tree ---
- If player has a better choice at:
  - Parent node of n
  - Or any choice point further up
- Then *n* will never be reached in play.
- Hence, when that much is known about n, it can be pruned.



## Alpha-beta Algorithm

- Depth first search
  - only considers nodes along a single path from root at any time
- $\alpha$  = highest-value choice found at any choice point of path for MAX (initially,  $\alpha$  = -infinity)
- $\beta$  = lowest-value choice found at any choice point of path for MIN (initially,  $\beta$  = +infinity)
- Pass current values of  $\alpha$  and  $\beta$  down to child nodes during search.
- Update values of  $\alpha$  and  $\beta$  during search:
  - MAX updates  $\alpha$  at MAX nodes
  - MIN updates  $\beta$  at MIN nodes
- Prune remaining branches at a node when  $\alpha \ge \beta$

### **Pseudocode for Alpha-Beta Algorithm**

function ALPHA-BETA-SEARCH(state) returns an action

inputs: state, current state in game

 $v \leftarrow MAX-VALUE(state, -\infty, +\infty)$ 

return the action in ACTIONS(state) with value v

**function** MAX-VALUE(*state*,  $\alpha$ ,  $\beta$ ) **returns** *a utility value* **if** TERMINAL-TEST(*state*) **then return** UTILITY(*state*)  $v \leftarrow -\infty$ **for** *a* in ACTIONS(*state*) **do** 

 $v \leftarrow MAX(v, MIN-VALUE(Result(s, a), \alpha, \beta))$ 

if  $v \ge \beta$  then return v

 $\alpha \leftarrow \mathsf{MAX}(\alpha, v)$ 

return v

(MIN-VALUE is defined analogously)

### When to Prune?

### • Prune whenever $\alpha \geq \beta$ .

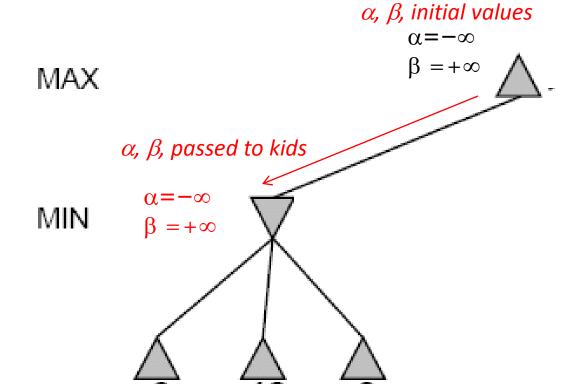
- Prune below a Max node whose alpha value becomes greater than or equal to the beta value of its ancestors.
  - Max nodes update alpha based on children's returned values.
- Prune below a Min node whose beta value becomes less than or equal to the alpha value of its ancestors.
  - Min nodes update beta based on children's returned values.

## $\alpha/\beta$ Pruning vs. Returned Node Value

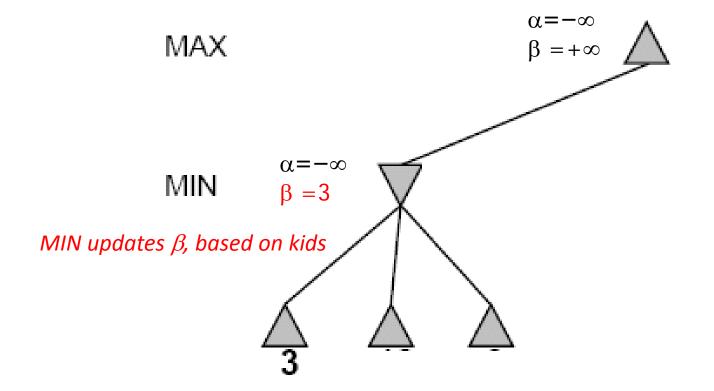
- Some students are confused about the use of  $\alpha/\beta$  pruning vs. the returned value of a node
- $\alpha/\beta$  are used **ONLY FOR PRUNING** 
  - $-\alpha/\beta$  have no effect on anything other than pruning - IF ( $\alpha >= \beta$ ) THEN prune & return current node value
- <u>Returned node value = "best" child seen so far</u>
  - Maximum child value seen so far for MAX nodes
  - Minimum child value seen so far for MIN nodes
  - If you prune, return to parent <u>"best" child so far</u>
- <u>Returned node value is received by parent</u>

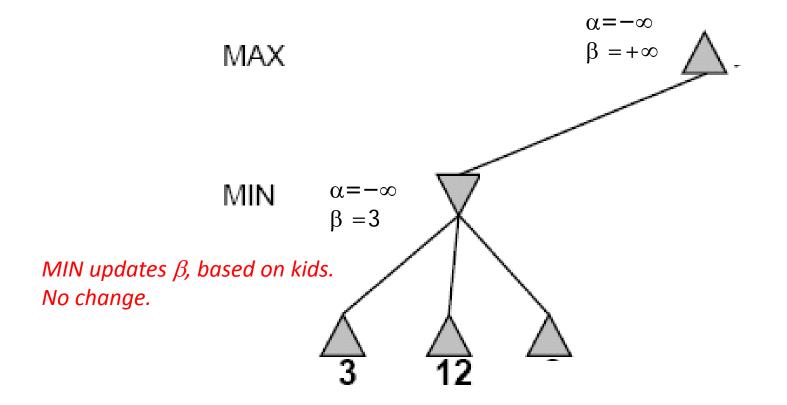
### Alpha-Beta Example Revisited

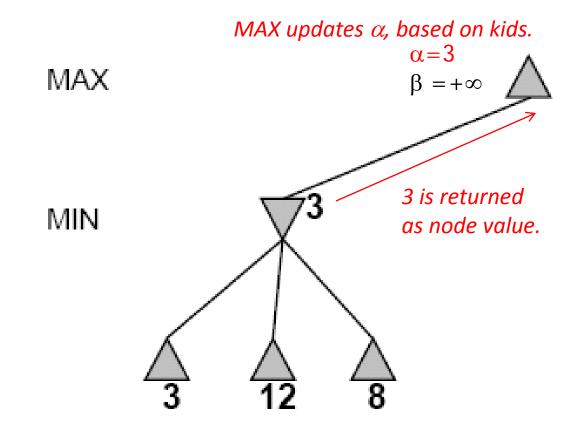
Do DF-search until first leaf

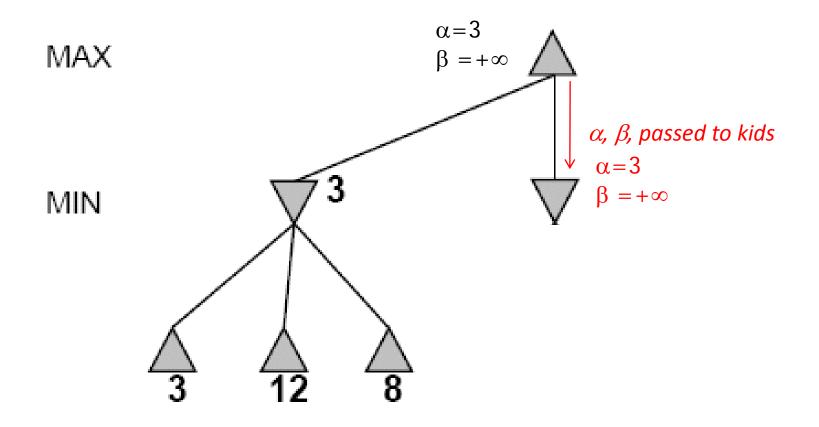


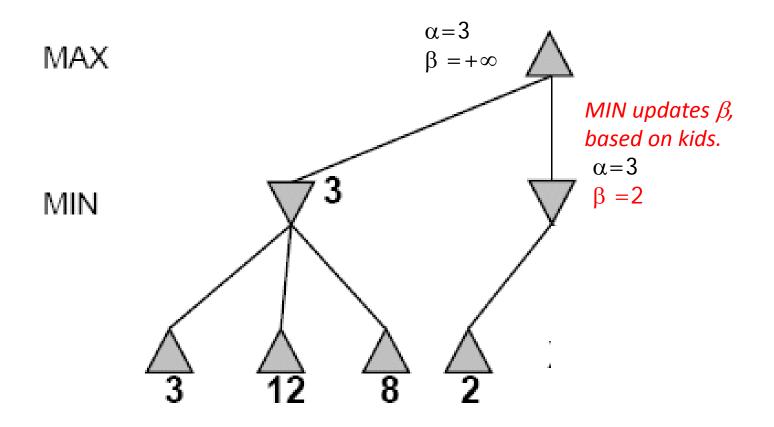
### Review Detailed Example of Alpha-Beta Pruning in lecture slides.

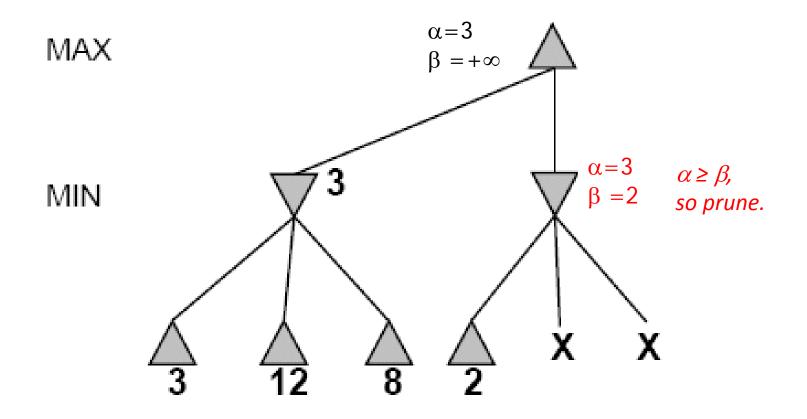


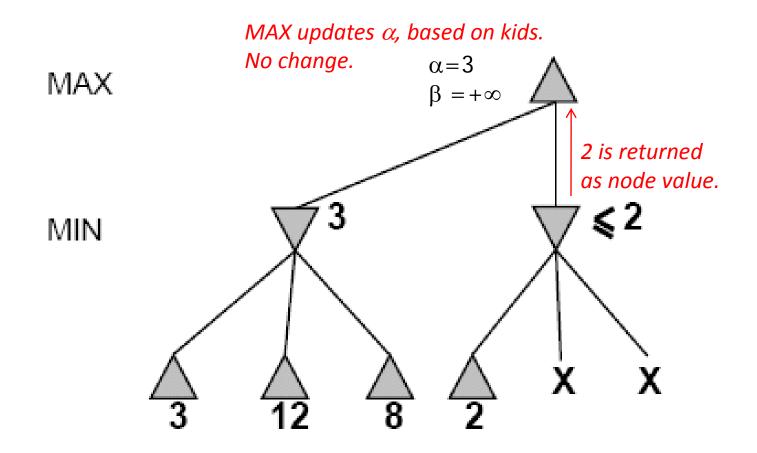


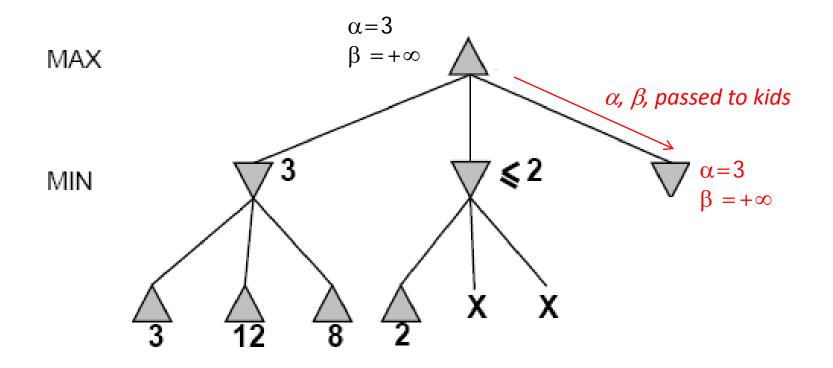


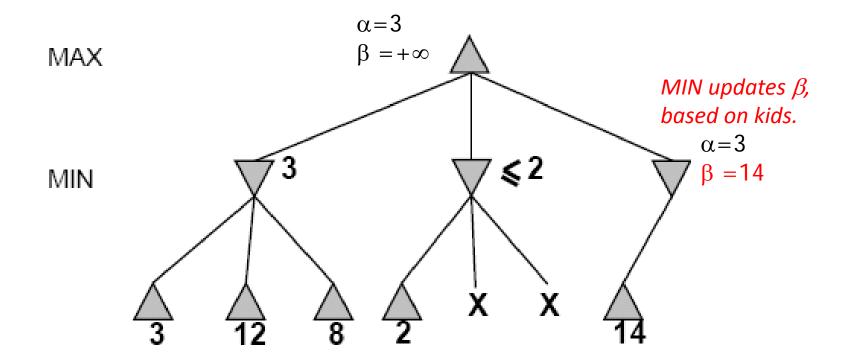


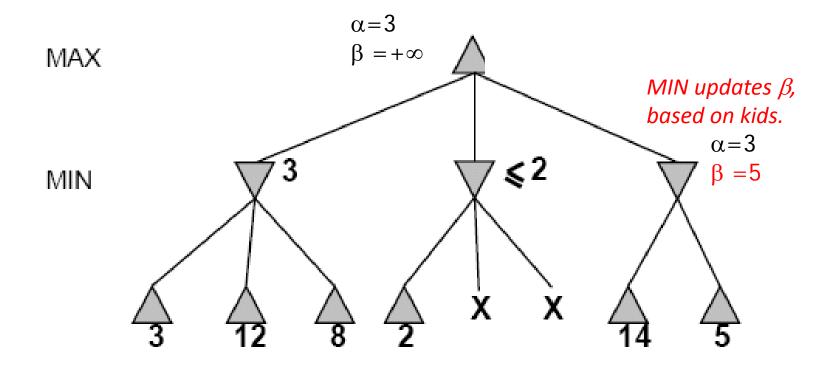


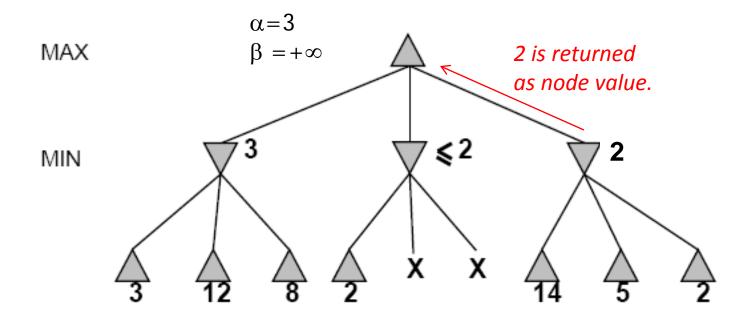


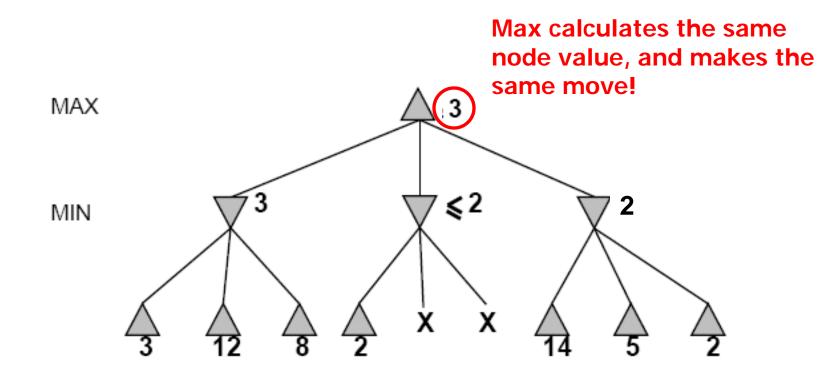












### Review Detailed Example of Alpha-Beta Pruning in lecture slides.

## Review Probability (Chapter 13) You will be expected to know

- Basic probability notation/definitions:
  - Probability model, unconditional/prior and conditional/posterior probabilities, factored representation (= variable/value pairs), random variable, (joint) probability distribution, probability density function (pdf), marginal probability, (conditional) independence, normalization, etc.
- Basic probability formulae:
  - Probability axioms, sum rule, product rule, Bayes' rule.
- How to use Bayes' rule:

- Naïve Bayes model (naïve Bayes classifier)

## Syntax

- Basic element: random variable
- •Similar to propositional logic: possible worlds defined by assignment of values to random variables.
- Booleanrandom variables

### e.g., Cavity (= do I have a cavity?)

Discreterandom variables

# e.g., Weather is one of <sunny,rainy,cloudy,snow>

- Domain values must be exhaustive and mutually exclusive
- •Elementary proposition is an assignment of a value to a random variable: e.g., Weather = sunny; Cavity = false(abbreviated as ¬cavity)
- •Complex propositions formed from elementary propositions and standard logical connectives :
  - e.g., Weather = sunny V Cavity = false

## Probability

- P(a) is the probability of proposition "a"
  - e.g., P(it will rain in London tomorrow)
  - The proposition a is actually true or false in the real-world
- Probability Axioms:
  - $0 \leq P(a) \leq 1$
  - $P(NOT(a)) = 1 P(a) \implies \Sigma_A P(A) = 1$
  - P(true) = 1
  - P(false) = 0
  - P(A OR B) = P(A) + P(B) P(A AND B)
- Any agent that holds degrees of beliefs that contradict these axioms will act irrationally in some cases
- Rational agents <u>cannot</u> violate probability theory.
  - Acting otherwise results in irrational behavior.

### **Conditional Probability**

- P(a|b) is the conditional probability of proposition a, conditioned on knowing that b is true,
  - E.g., P(rain in London tomorrow | raining in London today)
  - P(a|b) is a "posterior" or conditional probability
  - The updated probability that a is true, now that we know b
  - $P(a | b) = P(a \land b) / P(b)$
  - Syntax: P(a | b) is the probability of a given that b is true
    - a and b can be any propositional sentences
    - e.g., p( John wins OR Mary wins | Bob wins AND Jack loses)
- P(a|b) obeys the same rules as probabilities,
  - E.g., P(a | b) + P(NOT(a) | b) = 1
  - All probabilities in effect are conditional probabilities
    - E.g., P(a) = P(a | our background knowledge)

## **Concepts of Probability**

#### Unconditional Probability

- P(a), the probability of "a" being true, or P(a=True)
- Does not depend on anything else to be true (unconditional)
- Represents the probability prior to further information that may adjust it (prior)

### <u>Conditional Probability</u>

- **P(a|b)**, the probability of "a" being true, given that "b" is true
- Relies on "b" = true (conditional)
- Represents the prior probability adjusted based upon new information "b" (posterior)
- Can be generalized to more than 2 random variables:
  - e.g. P(a|b, c, d)

#### • Joint Probability

- $P(a, b) = P(a \land b)$ , the probability of "a" and "b" both being true
- Can be generalized to more than 2 random variables:
  - e.g. P(a, b, c, d)

### **Basic Probability Relationships**

- P(A) + P(¬ A) = 1
  - Implies that  $P(\neg A) = 1 P(A)$
- $P(A, B) = P(A \land B) = P(A) + P(B) P(A \lor B)$ 
  - Implies that  $P(A \lor B) = P(A) + P(B) P(A \land B)$
- P(A | B) = P(A, B) / P(B)

You need to know these !

- Conditional probability; "Probability of A given B'
- P(A, B) = P(A | B) P(B)
  - Product Rule (Factoring); applies to any number of variables
  - P(a, b, c,...z) = P(a | b, c,...z) P(b | c,...z) P(c|...z)...P(z)
- $P(A) = \Sigma_{B,C} P(A, B, C) = \Sigma_{b \in B, c \in C} P(A, b, c)$ 
  - Sum Rule (Marginal Probabilities); for any number of variables

 $- P(A, D) = \Sigma_B \Sigma_C P(A, B, C, D) = \Sigma_{b \in \mathbf{B}} \Sigma_{c \in \mathbf{C}} P(A, b, c, D)$ 

- P(B | A) = P(A | B) P(B) / P(A)
  - Bayes' Rule; for any number of variables

### Summary of Probability Rules

#### • <u>Product Rule</u>:

- P(a, b) = P(a|b) P(b) = P(b|a) P(a)
- Probability of "a" and "b" occurring is the same as probability of "a" occurring given "b" is true, times the probability of "b" occurring.
  - e.g., P( rain, cloudy ) = P(rain | cloudy) \* P(cloudy)

#### • <u>Sum Rule</u>: (AKA Law of Total Probability)

- $P(a) = \Sigma_b P(a, b) = \Sigma_b P(a|b) P(b)$ , where B is any random variable
- Probability of "a" occurring is the same as the sum of all joint probabilities including the event, provided the joint probabilities represent all possible events.
- Can be used to "marginalize" out other variables from probabilities, resulting in prior probabilities also being called marginal probabilities.
  - e.g.,  $P(rain) = \Sigma_{Windspeed} P(rain, Windspeed)$ where Windspeed = {0-10mph, 10-20mph, 20-30mph, etc.}

#### • Bayes' Rule:

- P(b|a) = P(a|b) P(b) / P(a)
- Acquired from rearranging the product rule.
- Allows conversion between conditionals, from P(a|b) to P(b|a).
  - e.g., b = disease, a = symptoms

More natural to encode knowledge as P(a|b) than as P(b|a).

# Full Joint Distribution

- We can fully specify a probability space by constructing a **full joint distribution**:
  - A full joint distribution contains a probability for every possible combination of variable values.

 From a full joint distribution, the product rule, sum rule, and Bayes' rule can create any desired joint and conditional probabilities.

### Computing with Probabilities: Law of Total Probability

Law of Total Probability (aka "summing out" or marginalization)  $P(x) = \sum_{i=1}^{n} P(x_i + x_i)$ 

 $P(a) = \Sigma_b P(a, b)$ 

=  $\Sigma_b$  P(a | b) P(b) where B is any random variable

Why is this useful?

Given a joint distribution (e.g., P(a,b,c,d)) we can obtain any "marginal" probability (e.g., P(b)) by summing out the other variables, e.g.,

$$P(b) = \sum_{a} \sum_{c} \sum_{d} P(a, b, c, d)$$

We can compute any conditional probability given a joint distribution, e.g.,

$$P(c \mid b) = \Sigma_a \Sigma_d P(a, c, d \mid b)$$
  
=  $\Sigma_a \Sigma_d P(a, c, d, b) / P(b)$   
where P(b) can be computed as above

### Computing with Probabilities: The Chain Rule or Factoring

We can always write

 $P(a, b, c, ..., z) = P(a \mid b, c, ..., z) P(b, c, ..., z)$ (by definition of joint probability)

Repeatedly applying this idea, we can write P(a, b, c, ... z) = P(a | b, c, .... z) P(b | c,.. z) P(c| .. z)..P(z)

This factorization holds for any ordering of the variables

This is the chain rule for probabilities

## Independence

- Formal Definition:
  - 2 random variables A and B are independent iff:

P(a, b) = P(a) P(b), for all values a, b

- <u>Informal Definition</u>:
  - 2 random variables A and B are independent iff:

P(a | b) = P(a) OR P(b | a) = P(b), for all values a, b

- P(a | b) = P(a) tells us that knowing b provides no change in our probability for a, and thus b contains no information about a.
- Also known as marginal independence, as all other variables have been marginalized out.
- In practice true independence is very rare:
  - "butterfly in China" effect
  - Conditional independence is much more common and useful

# **Conditional Independence**

- Formal Definition:
  - 2 random variables A and B are conditionally independent given C iff:
     P(a, b|c) = P(a|c) P(b|c), for all values a, b, c
- Informal Definition:
  - 2 random variables A and B are conditionally independent given C iff:

P(a|b, c) = P(a|c) OR P(b|a, c) = P(b|c), for all values a, b, c

- P(a|b, c) = P(a|c) tells us that learning about b, given that we already know c, provides no change in our probability for a, and thus b contains no information about a beyond what c provides.
- <u>Naïve Bayes Model</u>:
  - Often a single variable can directly influence a number of other variables, all of which are conditionally independent, given the single variable.
  - E.g., k different symptom variables  $X_1, X_2, ..., X_k$ , and C = disease, reducing to:  $P(X_1, X_2, ..., X_K | C) = P(C) \prod P(X_i | C)$

### **Examples of Conditional Independence**

#### • H=Heat, S=Smoke, F=Fire

- P(H, S | F) = P(H | F) P(S | F)
- P(S | F, S) = P(S | F)
- If we know there is/is not a fire, observing heat tells us no more information about smoke

#### • F=Fever, R=RedSpots, M=Measles

- P(F, R | M) = P(F | M) P(R | M)
- $P(R \mid M, F) = P(R \mid M)$
- If we know we do/don't have measles, observing fever tells us no more information about red spots

### • C=SharpClaws, F=SharpFangs, S=Species

- P(C, F | S) = P(C | S) P(F | S)
- P(F | S, C) = P(F | S)
- If we know the species, observing sharp claws tells us no more information about sharp fangs

### Review Bayesian Networks (Chapter 14.1-5)

- You will be expected to know:
- Basic concepts and vocabulary of Bayesian networks.
  - Nodes represent random variables.
  - Directed arcs represent (informally) direct influences.
  - Conditional probability tables, P( Xi | Parents(Xi) ).

#### • Given a Bayesian network:

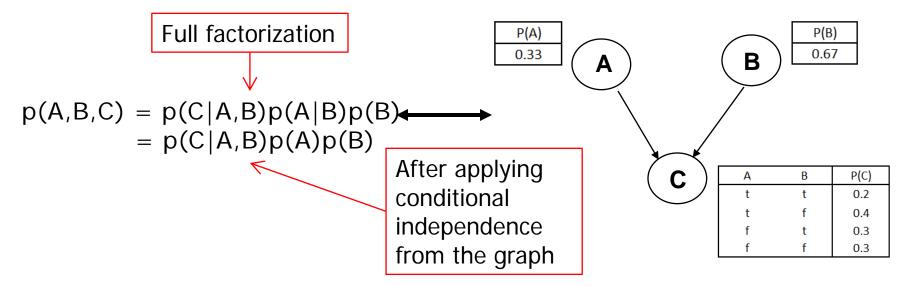
- Write down the full joint distribution it represents.
- Inference by Variable Elimination
- Given a full joint distribution in factored form:
  - Draw the Bayesian network that represents it.
- Given a variable ordering and background assertions of conditional independence among the variables:
  - Write down the factored form of the full joint distribution, as simplified by the conditional independence assertions.

### **Bayesian Networks**

- Represent dependence/independence via a directed graph
  - Nodes = random variables
  - Edges = direct dependence
- Structure of the graph ⇔ Conditional independence
- Recall the chain rule of repeated conditioning:  $P(X_1, X_2, X_3..., X_N) = P(X_1 | X_2, X_3..., X_N) P(X_2 | X_3, ..., X_N) \cdots P(X_N)$   $P(X_1, X_2, X_3..., X_N) = \prod_{i=1}^{n} P(X_i | parents(X_i))$ The full joint distribution The graph-structured approximation
- Requires that graph is acyclic (no directed cycles)
- 2 components to a Bayesian network
  - The graph structure (conditional independence assumptions)
  - The numerical probabilities (of each variable given its parents)

#### **Bayesian Network**

A Bayesian network specifies a joint distribution in a structured form:

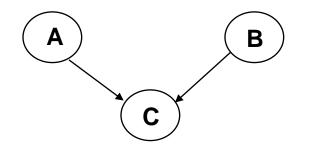


- Dependence/independence represented via a directed graph:
  - Node

- = random variable
- Directed Edge
  Absence of Edge
- = conditional dependence
- = conditional independence
- •Allows concise view of joint distribution relationships:
  - Graph nodes and edges show conditional relationships between variables.
  - Tables provide probability data.

#### **Examples of 3-way Bayesian Networks**

Independent Causes A Earthquake B Burglary C Alarm



Independent Causes: p(A,B,C) = p(C|A,B)p(A)p(B)

#### "Explaining away" effect:

Given C, observing A makes B less likely e.g., earthquake/burglary/alarm example

A and B are (marginally) independent but become dependent once C is known

You heard alarm, and observe Earthquake .... It explains away burglary

Nodes: Random Variables A, B, C Edges: P(Xi | Parents)  $\rightarrow$  Directed edge from parent nodes to Xi  $A \rightarrow C$  $B \rightarrow C$ 

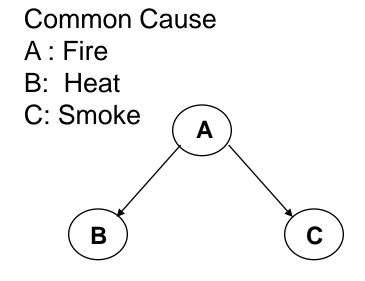
#### **Examples of 3-way Bayesian Networks**



Marginal Independence: p(A,B,C) = p(A) p(B) p(C)

Nodes: Random Variables A, B, C Edges: P(Xi | Parents) → Directed edge from parent nodes to Xi No Edge!

### Extended example of 3-way Bayesian Networks



Conditionally independent effects: p(A,B,C) = p(B|A)p(C|A)p(A)

B and C are conditionally independent Given A

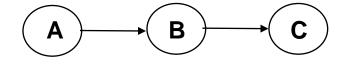
"Where there's Smoke, there's Fire."

If we see Smoke, we can infer Fire.

If we see Smoke, observing Heat tells us very little additional information.

#### Examples of 3-way Bayesian Networks

Markov Dependence A Rain on Mon B Ran on Tue C Rain on Wed



Markov dependence: p(A,B,C) = p(C|B) p(B|A)p(A)

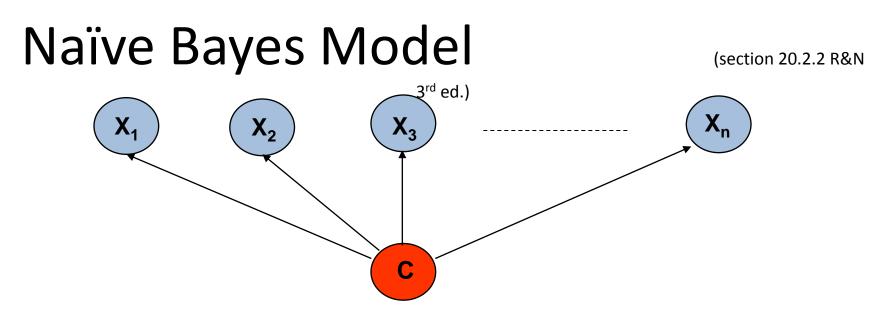
A affects B and B affects C Given B, A and C are independent

e.g.

If it rains today, it will rain tomorrow with 90%

On Wed morning... If you know it rained yesterday, it doesn't matter whether it rained on Mon

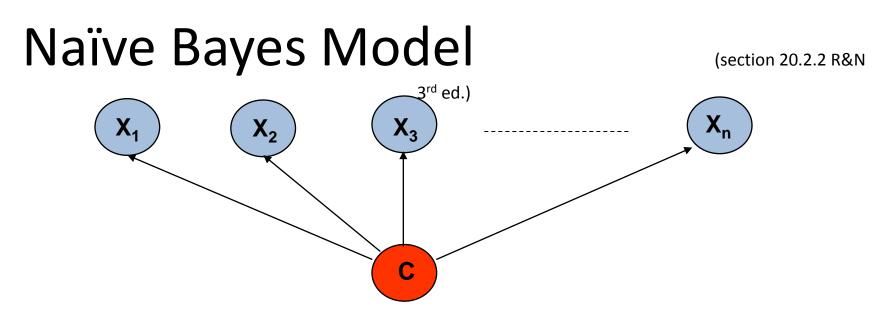
Nodes: Random Variables A, B, C Edges:  $P(Xi | Parents) \rightarrow Directed edge from parent nodes to Xi$  $<math>A \rightarrow B$  $B \rightarrow C$ 



**Basic Idea:** We want to estimate  $P(C | X_1,...,X_n)$ , but it's hard to think about computing the probability of a class from input attributes of an example.

**Solution:** Use Bayes' Rule to turn  $P(C | X_1,...X_n)$  into a proportionally equivalent expression that involves only P(C) and  $P(X_1,...X_n | C)$ . Then assume that feature values are conditionally independent given class, which allows us to turn  $P(X_1,...X_n | C)$  into  $\Pi_i P(X_i | C)$ .

We estimate P(C) easily from the frequency with which each class appears within our training data, and we estimate  $P(X_i | C)$  easily from the frequency with which each  $X_i$  appears in each class C within our training data.



**Bayes Rule:**  $P(C | X_1,...,X_n)$  is proportional to  $P(C) \prod_i P(X_i | C)$ [note: denominator  $P(X_1,...,X_n)$  is constant for all classes, may be ignored.]

Features Xi are conditionally independent given the class variable C

- choose the class value  $c_i$  with the highest  $P(c_i | x_1, ..., x_n)$
- simple to implement, often works very well
- e.g., spam email classification: X's = counts of words in emails

Conditional probabilities  $P(X_i | C)$  can easily be estimated from labeled date

- Problem: Need to avoid zeroes, e.g., from limited training data
- Solutions: Pseudo-counts, beta[a,b] distribution, etc.

## Naïve Bayes Model (2)

 $\mathsf{P}(\mathsf{C} \mid \mathsf{X}_1, \dots, \mathsf{X}_n) = \alpha \ \mathsf{P}(\mathsf{C}) \ \prod_i \ \mathsf{P}(\mathsf{X}_i \mid \mathsf{C})$ 

Probabilities P(C) and  $P(X_i | C)$  can easily be estimated from labeled data

 $P(C = c_i) \approx #(Examples with class label C = c_i) / #(Examples)$ 

$$\begin{split} \mathsf{P}(\mathsf{X}_i = \mathsf{x}_{ik} \mid \mathsf{C} = \mathsf{c}_j) \\ &\approx \#(\mathsf{Examples with attribute value X}_i = \mathsf{x}_{ik} \text{ and class label } \mathsf{C} = \mathsf{c}_j) \\ &/ \ \#(\mathsf{Examples with class label } \mathsf{C} = \mathsf{c}_j) \end{split}$$

Usually easiest to work with logs  $\log [P(C \mid X_1, ..., X_n)] = \log \alpha + \log P(C) + \Sigma \log P(X_i \mid C)$ 

DANGER: What if ZERO examples with value  $X_i = x_{ik}$  and class label  $C = c_j$ ? An unseen example with value  $X_i = x_{ik}$  will NEVER predict class label  $C = c_j$ !

Practical solutions: Pseudocounts, e.g., add 1 to every #(), etc. Theoretical solutions: Bayesian inference, beta distribution, etc.

# **Bigger Example**

- Consider the following 5 binary variables:
  - B = a burglary occurs at your house
  - E = an earthquake occurs at your house
  - A = the alarm goes off
  - J = John calls to report the alarm
  - M = Mary calls to report the alarm
- Sample Query: What is P(B|M, J)?
- Using full joint distribution to answer this question requires
   2<sup>5</sup> 1= 31 parameters
- Can we use prior domain knowledge to come up with a Bayesian network that requires fewer probabilities?

Constructing a Bayesian Network: Step 1

- Order the variables in terms of influence (may be a partial order), e.g., {E, B} -> {A} -> {J, M}
- P(J, M, A, E, B) = P(J, M | A, E, B) P(A | E, B) P(E, B)

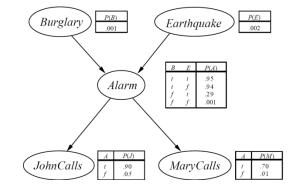
 $\approx$  P(J, M | A) P(A | E, B) P(E) P(B)

 $\approx$  P(J | A) P(M | A) P(A | E, B) P(E) P(B)

These conditional independence assumptions are reflected in the graph structure of the Bayesian network

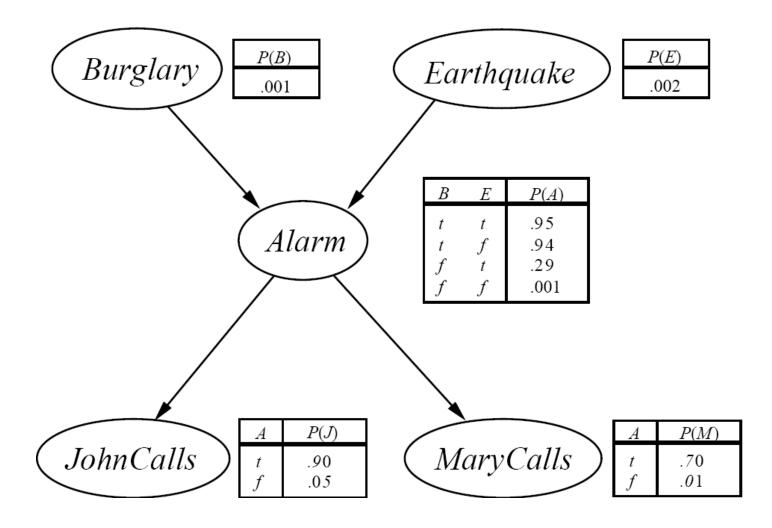
### Constructing this Bayesian Network: Step 2

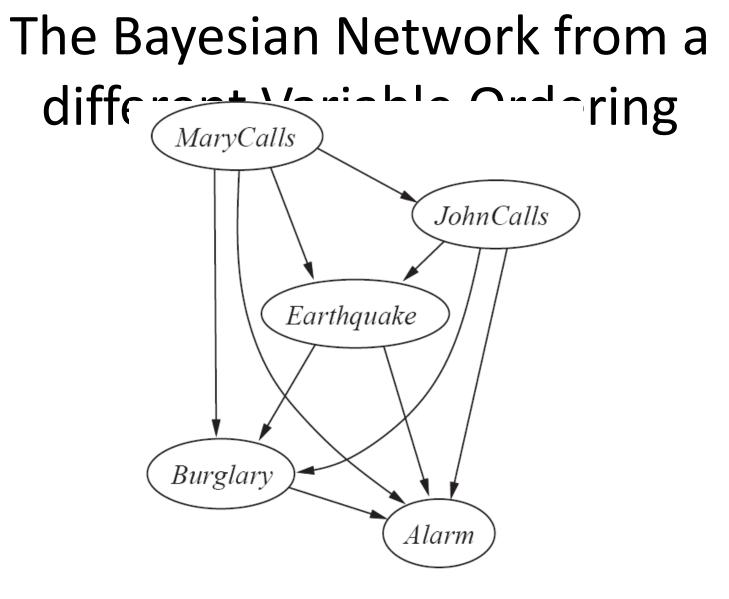
P(J, M, A, E, B) =
 P(J | A) P(M | A) P(A | E, B) P(E) P(B)



- There are 3 conditional probability tables (CPDs) to be determined: P(J | A), P(M | A), P(A | E, B)
  - Requiring 2 + 2 + 4 = 8 probabilities
- And 2 marginal probabilities P(E), P(B) -> 2 more probabilities
- Where do these probabilities come from?
  - Expert knowledge
  - From data (relative frequency estimates)
  - Or a combination of both see discussion in Section 20.1 and 20.2 (optional)

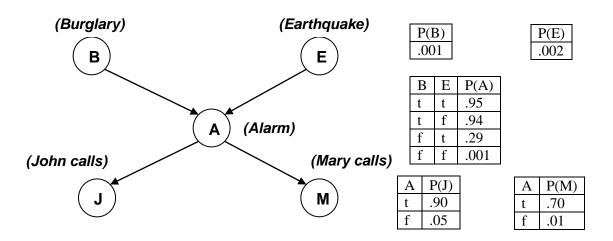
### The Resulting Bayesian Network





## **Computing Probabilities from a**

#### Shown below is the Byesian estimate for the Burglar Harn problem, i.e., P(J,M,A,B,E) = P(Y|A) P(M|A) P(A B, E) P(B) P(E).



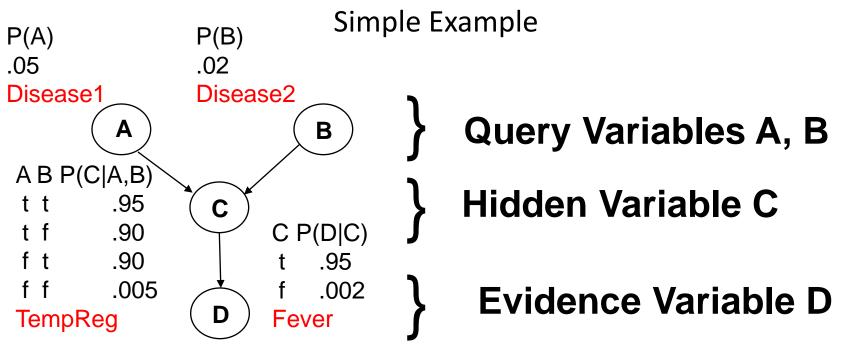
Suppose we wish to compute P(  $J=f \land M=t \land A=t \land B=t \land E=f$ ):

$$P(J=f \land M=t \land A=t \land B=t \land E=f)$$

$$= P(J=f \mid A=t) * P(M=t \mid A=t) * P(A=t \mid B=t \land E=f) * P(B=t) * P(E=f)$$

$$= .10 * .70 * .94 * .001 * .998$$
Note:  $P(E=f) = [1 - P(E=t)] = [1 - .002)] = .998$ 
 $P(J=f \mid A=t) = [1 - P(J=t \mid A=t)] = .10$ 

### Inference in Bayesian Networks



(A=True, B=False | D=True) : Probability of getting Disease1 when we observe Fever

Note: Not an anatomically correct model of how diseases cause fever! Suppose that two different diseases influence some imaginary internal body temperature regulator, which in turn influences whether fever is present.

### Inference in Bayesian Networks

- **X** = { *X*1, *X*2, ..., *Xk* } = **query variables** of interest
- **E** = { *E*1, ..., *E*/ } = **evidence variables** that are observed
- **Y** = { *Y*1, ..., *Ym* } = **hidden variables** (nonevidence, nonquery)

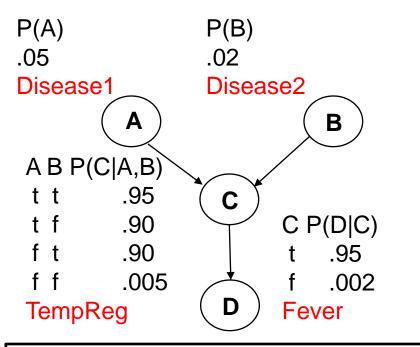
• What is the posterior distribution of X, given E?

```
- P(X | e) = \alpha \Sigma_v P(X, y, e)
```

Normalizing constant  $\alpha = \Sigma_x \Sigma_y \mathbf{P}(\mathbf{X}, \mathbf{y}, \mathbf{e})$ 

- What is the most likely assignment of values to X, given E?
  - argmax  $_{x} P(x | e) = argmax _{x} \Sigma_{y} P(x, y, e)$

# Inference by Variable Elimination



What is the posterior conditional distribution of our query variables, given that fever was observed?

$$\begin{split} \mathsf{P}(\mathsf{A},\mathsf{B}|\mathsf{d}) &= \alpha \, \Sigma_{c} \, \, \mathsf{P}(\mathsf{A},\mathsf{B},\mathsf{c},\mathsf{d}) \\ &= \alpha \, \Sigma_{c} \, \, \mathsf{P}(\mathsf{A})\mathsf{P}(\mathsf{B})\mathsf{P}(\mathsf{c}|\mathsf{A},\mathsf{B})\mathsf{P}(\mathsf{d}|\mathsf{c}) \\ &= \alpha \, \mathsf{P}(\mathsf{A})\mathsf{P}(\mathsf{B}) \, \Sigma_{c} \, \, \mathsf{P}(\mathsf{c}|\mathsf{A},\mathsf{B})\mathsf{P}(\mathsf{d}|\mathsf{c}) \end{split}$$

$$\begin{split} \mathsf{P}(a,b|d) &= \alpha \; \mathsf{P}(a)\mathsf{P}(b) \; \Sigma_c \; \; \mathsf{P}(c|a,b)\mathsf{P}(d|c) = \alpha \; \mathsf{P}(a)\mathsf{P}(b) \{ \; \mathsf{P}(c|a,b)\mathsf{P}(d|c) + \mathsf{P}(\neg c|a,b)\mathsf{P}(d|\neg c) \; \} \\ &= \alpha \; .05x.02x \{ .95x.95 + .05x.002 \} \approx \alpha \; .000903 \approx .014 \end{split}$$

$$\begin{split} \mathsf{P}(\neg a,b|d) &= \alpha \; \mathsf{P}(\neg a)\mathsf{P}(b) \; \Sigma_c \; \; \mathsf{P}(c|\neg a,b)\mathsf{P}(d|c) = \alpha \; \mathsf{P}(\neg a)\mathsf{P}(b) \{ \; \mathsf{P}(c|\neg a,b)\mathsf{P}(d|c) + \mathsf{P}(\neg c|\neg a,b)\mathsf{P}(d|\neg c) \; \} \\ &= \alpha \; .95x.02x \{.90x.95 + .10x.002\} \approx \alpha \; .0162 \approx .248 \end{split}$$

$$\begin{split} \mathsf{P}(a,\neg b|d) &= \alpha \; \mathsf{P}(a)\mathsf{P}(\neg b) \; \Sigma_c \; \; \mathsf{P}(c|a,\neg b)\mathsf{P}(d|c) = \alpha \; \mathsf{P}(a)\mathsf{P}(\neg b) \{ \; \mathsf{P}(c|a,\neg b)\mathsf{P}(d|c) + \mathsf{P}(\neg c|a,\neg b)\mathsf{P}(d|\neg c) \; \} \\ &= \alpha \; .05x.98x \{.90x.95 + .10x.002\} \approx \alpha \; .0419 \approx .642 \end{split}$$

$$\begin{split} \mathsf{P}(\neg a, \neg b|d) &= \alpha \; \mathsf{P}(\neg a) \mathsf{P}(\neg b) \; \Sigma_c \; \; \mathsf{P}(c|\neg a, \neg b) \mathsf{P}(d|c) = \alpha \; \mathsf{P}(\neg a) \mathsf{P}(\neg b) \{ \; \mathsf{P}(c|\neg a, \neg b) \mathsf{P}(d|c) + \mathsf{P}(\neg c|\neg a, \neg b) \mathsf{P}(d|\neg c) \; \} \\ &= \alpha \; .95x.98x \{ .005x.95 + .995x.002 \} \approx \alpha \; .00627 \approx .096 \end{split}$$

 $\alpha \approx 1$  / (.000903+.0162+.0419+.00627)  $\approx 1$  / .06527  $\approx 15.32$  [Note:  $\alpha$  = normalization constant, p. 493]

# Mid-term Review Chapters 2-5, 13, 14

- Review Agents (2.1-2.3)
- Review State Space Search
  - Problem Formulation (3.1, 3.3)
  - Blind (Uninformed) Search (3.4)
  - Heuristic Search (3.5)
  - Local Search (4.1, 4.2)
- Review Adversarial (Game) Search (5.1-5.4)
- Review Probability & Bayesian Networks (13, 14.1-14.5)
- Please review your quizzes and old CS-171 tests
  - At least one question from a prior quiz or old CS-171 test will appear on the mid-term (and all other tests)