ICS 52: Introduction to Software Engineering

Winter Quarter 2004
Professor Richard N. Taylor
Lecture Notes
Week 4 Design

http://www.ics.uci.edu/~taylor/ICS_52_WQ04/syllabus.html



Copyright 2004, Richard N. Taylor. Duplication of course material for any commercial purpose without written permission is prohibited.

Today's Lecture

- Architectural design revisited
- ◆Modules
- ◆Interfaces

Design

- Architectural design
 - High-level partitioning of a software system into separate modules (components)
 - Focus on the interactions among parts (connections)
 - Focus on structural properties (architecture)
 - » "How does it all fit together?"
- ◆ Module design
 - Detailed design of a component
 - Focus on the internals of a component
 - Focus on computational properties
 - "How does it work?"

Architectural Design

- ◆ A simple diagram is not enough
 - It is only a start
- ◆ Additional decisions need to be made
 - Define the primary purpose of each component
 - Define the interface of each component
 - » Primary methods of access/use
 - » As complete as possible
- ◆ Always requires multiple iterations
 - Cannot do it right in one shot
 - Use the fundamental principles

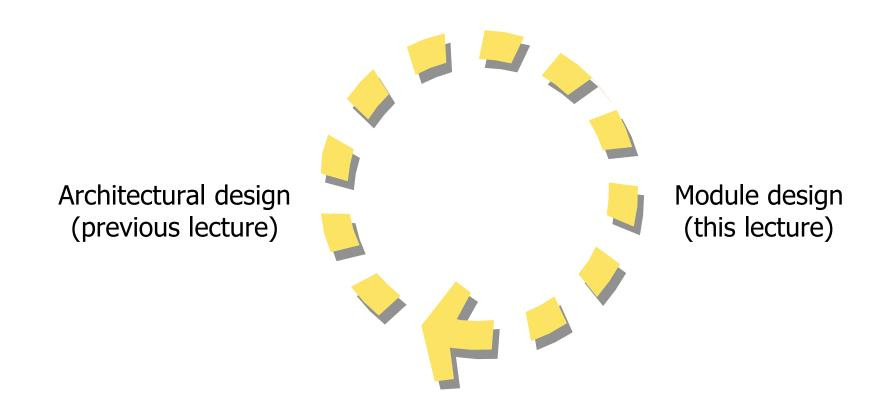
A Good Design...

- ...is half the implementation effort (at least)!
 - -Rigor ensures all requirements are addressed
 - Separation of concerns
 - » Modularity allows work in isolation because components are independent of each other
 - » <u>Abstraction</u> allows work in isolation because interfaces guarantee that components will work together
 - Anticipation of change allows changes to be absorbed seamlessly
 - Generality allows components to be reused throughout the system
 - Incrementality allows the software to be developed with intermediate working results

A Bad Design...

- ...will never be implemented!
 - Lack of rigor leads to missing functionality
 - Separation of concerns
 - » Lack of modularity leads to conflicts among developers
 - » Lack of abstraction leads to massive integration problems (and headaches)
 - Lack of anticipation of change leads to redesigns and reimplementations
 - Lack of generality leads to "code bloat"
 - Lack of incrementality leads to a big-bang approach that is likely to "bomb"

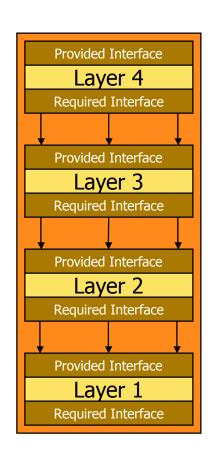
Design Interaction

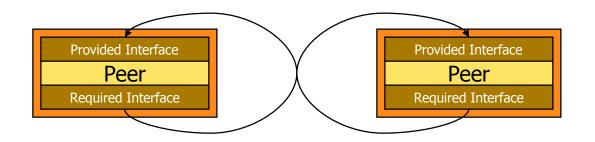


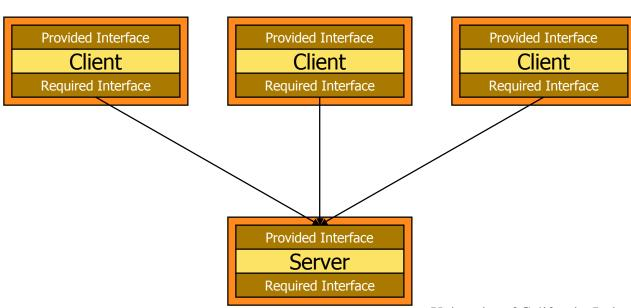
From Architecture to Modules

- ◆ Repeat the design process
 - Design the internal architecture of a component
 - Define the purpose of each module
 - Define the provided interface of each module
 - Define the required interface of each module
- Do this over and over again
 - Until each module has...
 - » ...a simple, well-defined internal architecture
 - » ...a simple, well-defined purpose
 - » ...a simple, well-defined provided interface
 - » ...a simple, well-defined required interface
- Until all modules "hook up"

But What About Those Interfaces?







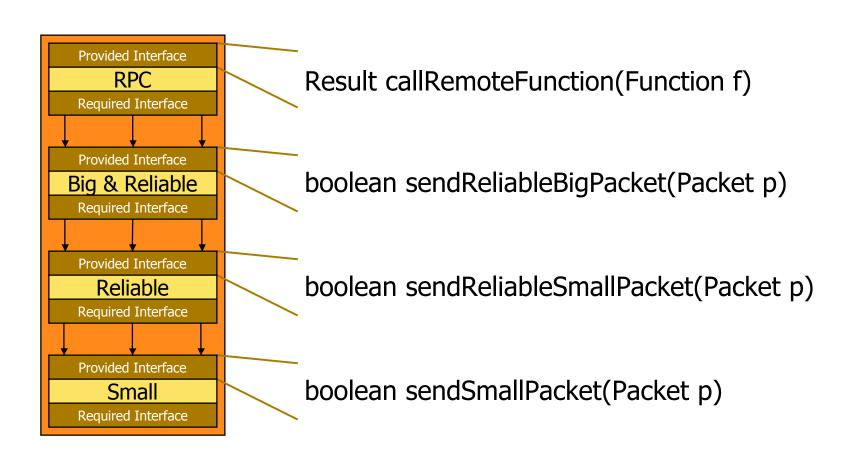
University of California, Irvine

Interfaces

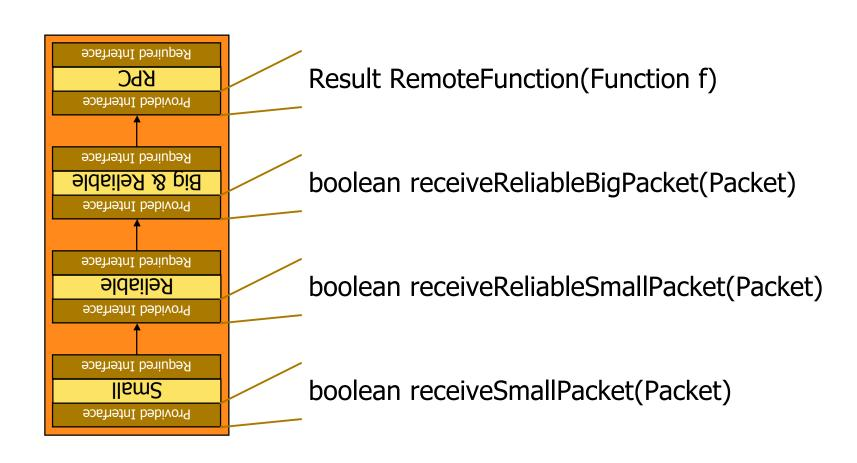
- ◆ Abstraction of the functionality of a component
 - Defines the set of services that a component provides or requires
 - Other components use or supply these services
 - Components themselves implement the services
 - » Perhaps with the help of other components
- Serves as a contract
 - Other components rely on the contract
 - Any change can have far-reaching consequences

Interfaces are the key to proper design

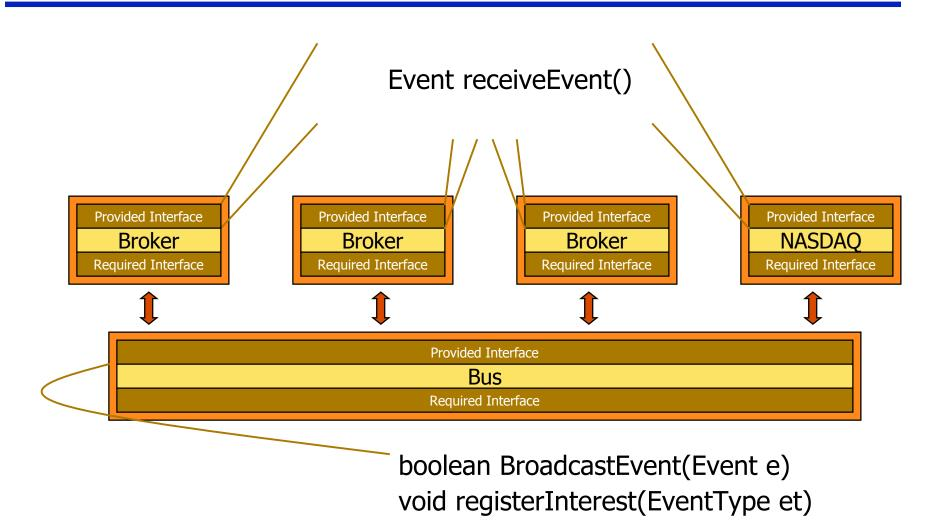
Example: Network Protocols (1)



Example: Network Protocols (2)



Example: Stock Market



Interfaces and Fundamental Principles

- ◆Interfaces are rigorously and formally defined
- ◆Interfaces separate concerns
 - Interfaces modularize a system
 - Interfaces abstract implementation details
 - »With respect to what is provided
 - »With respect to what is required
- ◆(Good) Interfaces anticipate change

Tools of the Trade

- Apply information hiding
 - "Secrets should be kept from other modules"
 - Abstract data types
- ◆ Use requirements specification
 - Objects, entities, relationships, algorithms
- ◆ Determine usage patterns
- ◆ Anticipate change
- Design for generality and incrementality
 - Reuse
- ◆ Design for program families

Apply Information Hiding

- One module "hides secret information" from other modules
 - Data representations
 - Algorithms
 - Sequencing of processing
- ♦ Why?
 - To create a clean separation of concerns

Abstract Data Types

- Goal: Encapsulate the concrete representation of a data structure will all functions that access the representation
- Users see only the abstract characteristics of the structure
- ◆ Access to the structure is only through the provided access functions
- No extraneous functions included
- ◆ Notes
 - Abstract does not mean ``vague"
 - Abstract does not mean highly mathematical
 - Abstract means conceived apart from special cases or instances
 - Abstract implies a many-to-one mapping that models some aspects of an entity, but not all

Specification and Implementation of ADTs

- Specification of an Abstract Data Type
 - Domain: the types(s) of the functions
 - » one domain/type is being defined; the others are assumed to be known
 - » objects may have structure, but aspects of the structure are only observable as functions are applied
 - Access Functions (semantics)
 - » Primitive constructors
 - » Combinational constructors
 - » Query functions
 - Exceptions
- Implementation of ADTs
 - Internal objects
 - Internal functions
 - Internal errors and error handling
- ◆ Examples: Stacks and queues; date packages

Rational Numbers Package: Definition (Ada)

```
package rational numbers is
  type rational is limited private;
  function "=" (x,y: rational) return boolean;
  function "+" (x,y: rational) return rational;
  function "-" (x,y: rational) return rational;
  function "*" (x,y: rational) return rational;
  function "/" (x,y: rational) return rational;
  function "/" (x,y: integer) return rational;
  procedure assign (x: out rational; y: rational);
  zero denominator: exception;
private
  -- some information for the compiler
end;
```

Rational Numbers: Use

```
with rational_numbers;
declare
   use rational_numbers;
   x, y, z: rational;
begin
   assign (x,3/4);
   assign (y, 6/8);
   if x=y then put ("equal");
        else put ("not equal");
   end if;
   assign (z, x*y);
end;
```

Rational Numbers: Implementation

```
private
   type rational is
      record
         numerator: integer;
         denominator: integer range 1..integer'last;
      end record;
package body rational numbers is
   procedure same denominator (x,y: in out rational) is
      begin
      -- changes x and y to have the same denominator
      end;
   function "=" (x,y: rational) return boolean is
      u, v: rational:
      begin
         u := x;
         v := y;
         same denominator (u,v);
         return (u.numerator = v.numerator);
      end "=";
    function "/" (x,y: integer) return rational is
       begin
         return (x,y);
       end "/";
    -- you can guess what +, -, * look like
    -- and of course the other "/" must be defined
end rational numbers;
```

Use Requirements Specification

- A requirements specification contains lots of useful information to be leveraged during design
 - Nouns: modules / classes (SOMETIMES!)
 - Verbs: methods (SOMETIMES!)
 - Adjectives: properties/attributes/member variables (SOMETIMES!)
- ♦ Why?
 - To identify likely design elements

Determine Usage Patterns

- ◆ Usage patterns are incredible sources of information
 - Common tasks often can be placed into a single interface method
 - » Specific combinations of method invocations
 - » Specific iterations over a single method
 - Some usage patterns require non-existing functions
- ♦ Why?
 - To refine the interface of a module

Anticipate Change

- ◆ Wrap items likely to change within modules
 - Design decisions
 - Data representations
 - Algorithms
- ◆ Design module interfaces to be insensitive to change
 - The changeable items go into the module itself
- ♦ Why?
 - To limit the effects of (un)anticipated system modifications

Design for Generality/Incrementality

- ◆ Design a module to be usable in more than one context
 - Generalize the applicability of methods
 - » Do not just draw red squares
 - » Do not just stack integers
 - Allow for the addition of extra methods
- ◆ Why?
 - To increase reuse

Design for Program Families

- A system is typically used in more than one setting
 - Different countries
 - » Different languages
 - » Different customs
 - » Different currencies
 - Different hardware/software platforms
- ♦ Why?
 - To enhance applicability
 - To keep your company in the black!

Special case of generality and incrementality at the system level

From Architecture to Modules

- ◆ Repeat the design process
 - Design the internal architecture of a component
 - Define the purpose of each module
 - Define the provided interface of each module
 - Define the required interface of each module
- Do this over and over again
 - Until each module has...
 - » ...a simple, well-defined internal architecture
 - » ...a simple, well-defined purpose
 - » ...a simple, well-defined provided interface
 - » ...a simple, well-defined required interface
- Until all interfaces "hook up"

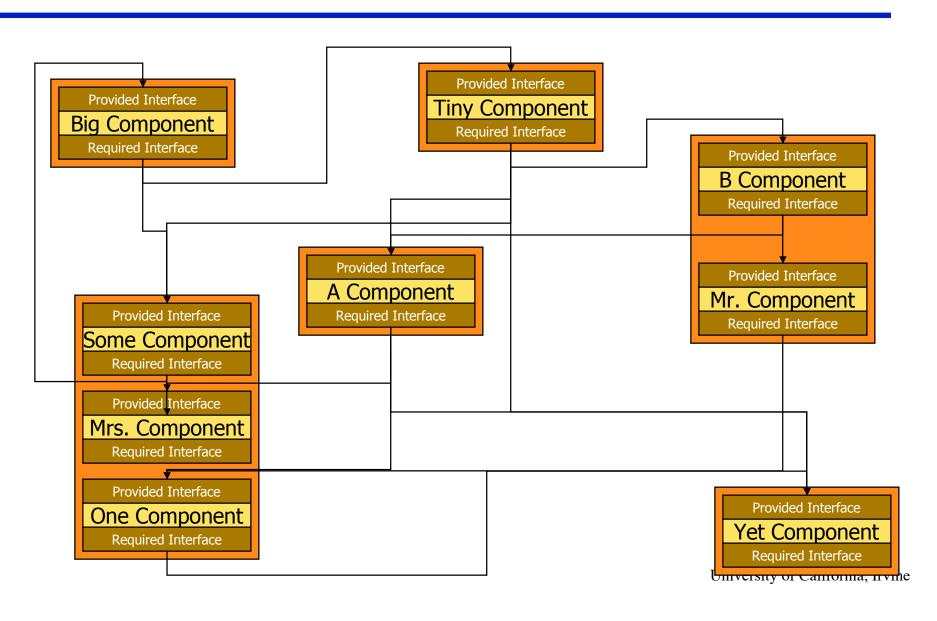
Good Examples of Modules

- ◆ Java 1.3 collection classes
- ◆ Standard template library for C++

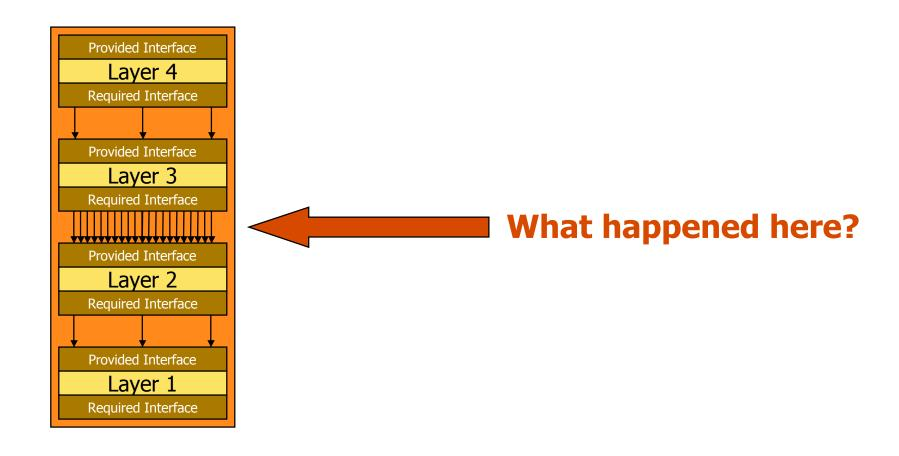
Next Topics

- ◆ USES relation
- ◆ IS-COMPOSED-OF relation
- ◆ COMPRISES diagram
- ◆ USES diagram
- ◆ [Stepwise refinement]
- ◆ Information hiding

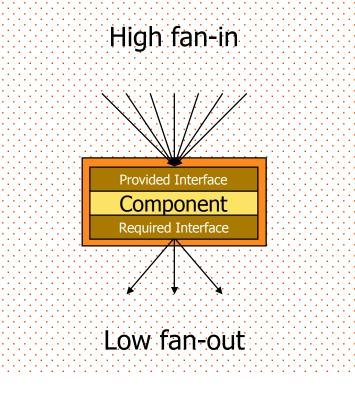
In Design, We Can Do Anything...



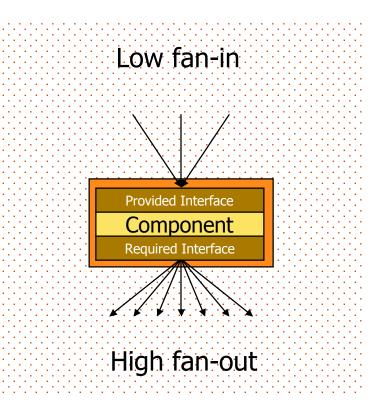
...Even when Restricted by Style



Fan-in and Fan-out



USUALLY GOOD!



USUALLY BAD!

The Uses Relation

- A useful concept for examining a set of modules w.r.t. flexibility, reuse, and incremental testability
- ◆ Definition: M_i uses M_j if an only if correct execution of M_j is necessary for M_i to complete the task described in its specification.
- ◆ Note: uses is not the same as invokes:
 - Some invocations are not uses
 - » they are just transfers of control
 - Some uses don't involve invocations
 - » interrupt handlers
 - » shared memory (gag!)

USES Relation

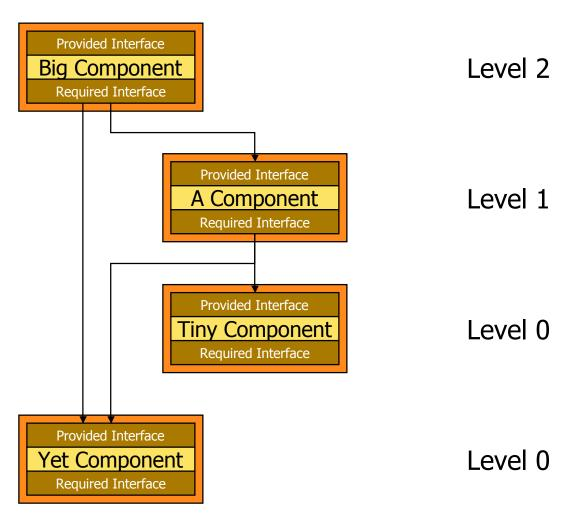
◆ Definition

- Level 0: those modules that do not use any other modules
- Level i: those modules that use at least one module at level i 1 and use no modules at level i or greater

◆ Use

- Determine flexibility
- Determine reuse
- Determine incremental testability

Example



University of California, Irvine

Observations

- ◆ The USES relation does not necessarily form a hierarchy
 - An acyclic directed graph is good
 - Cycles generally are bad
 - » Indication of high coupling
 - » Indication of broken separation of concerns
- ◆ Rules of thumb: allow a to use b...
 - ...if it makes a simpler
 - ...if *b* is not only used by *a* but also by other components

Observations

- ◆ Some invocations are *not* USES
 - Consider a transfer of control
 - Consider a scheduler inside a program
- ◆ Some USES do *not* involve invocations
 - Consider interrupt handlers
 - Consider global variables
 - Consider a blackboard

IS-COMPONENT-OF Relation

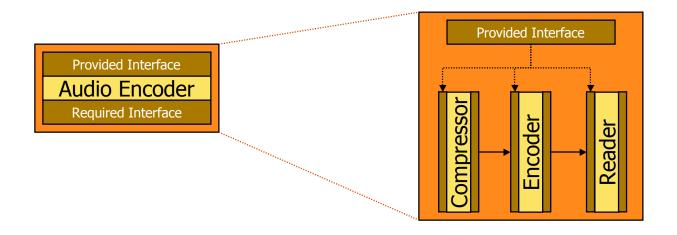
◆ Definition

- Module M_i IS-COMPONENT-OF module M if M is realized by aggregating several modules, one of which is M_i
- The combined set of all modules that exhibit the IS-COMPONENT-OF relation with respect to module M are said to implement module M

◆ Use

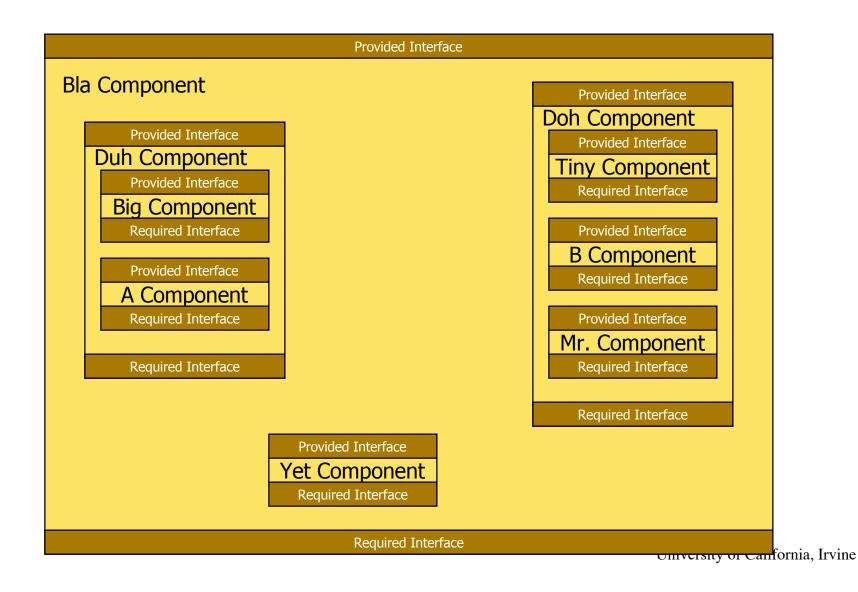
- Determine hierarchical decomposition of a component in its subcomponents
- Abstract details

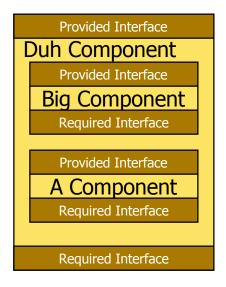
Example



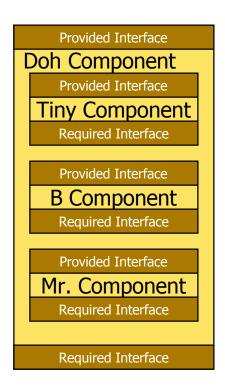
Compressor IS-COMPONENT-OF Audio Encoder
Encoder IS-COMPONENT-OF Audio Encoder
Reader IS-COMPONENT-OF Audio Encoder
Compressor, Encoder, and Reader IMPLEMENT Audio Encoder
Audio Encoder IS-COMPOSED-OF Compressor, Encoder, and Reader
University of California, Irvine

Comprises Diagram











Provided Interface

A Component

Required Interface

Provided Interface

Tiny Component

Required Interface

Provided Interface

B Component

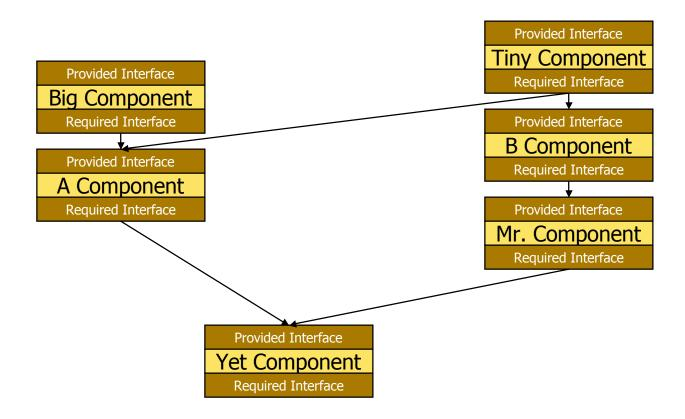
Required Interface

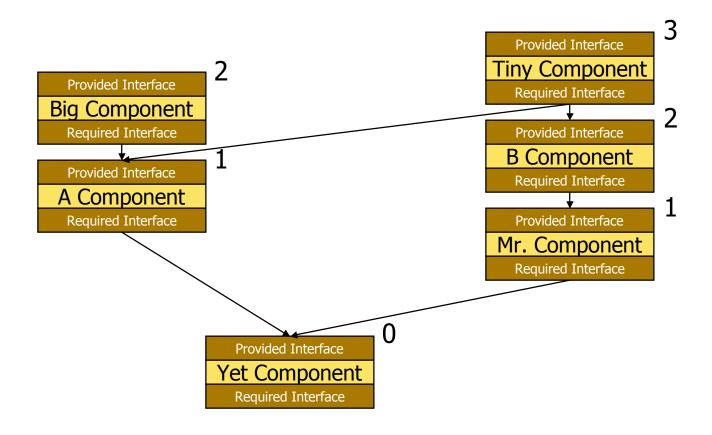
Provided Interface

Mr. Component

Required Interface







Observations

- ◆ Why do we identify higher-level modules in the first place?
 - Understanding
 - Abstraction through composition
- ◆ IS-COMPONENT-OF is not
 - is-attribute-of
 - is-inside-of-on-the-screen
 - is-subclass-of
 - is-accessed-through-the-menu-of

The Design Process

- Repeat the design process
 - Design the internal architecture of a component
 - Define the purpose of each module
 - Define the provided interface of each module
 - Define the required interface of each module
- ◆ Do this over and over again
 - Until each module has...
 - » ...a simple, well-defined internal architecture
 - » ...a simple, well-defined purpose
 - » ...a simple, well-defined provided interface
 - » ...a simple, well-defined required interface
- ◆ Until all modules "hook up"

Techniques to Use

- ◆ Tools of the trade
 - Apply information hiding
 - Use requirements specification
 - Determine usage patterns
 - Anticipate change
 - Design for generality/incrementality
 - Design for program families
- Strive for
 - Low coupling/high cohesion
 - A clean IS-COMPOSED-OF structure
 - A clean USES structure

Low-Coupling/High-Cohesion

- Cohesion measures the rate of interconnectedness within a module.
- Coupling measures the rate of interconnectedness among modules.
- Shows critical issues:
 - a rate, rather than an absolute number (we like percentages)
 - what it measures: interconnectedness (how well it all hangs together)
 - within or among a module