

143A: Operating Systems

Lecture 3: Stack, function invocations, and calling conventions

Anton Burtsev
October, 2019

Last two lectures: x86 instruction set

- Three main groups
 - Data movement (from memory and between registers)
 - Arithmetic operations (addition, subtraction, etc.)
 - Control flow (jumps, function calls)

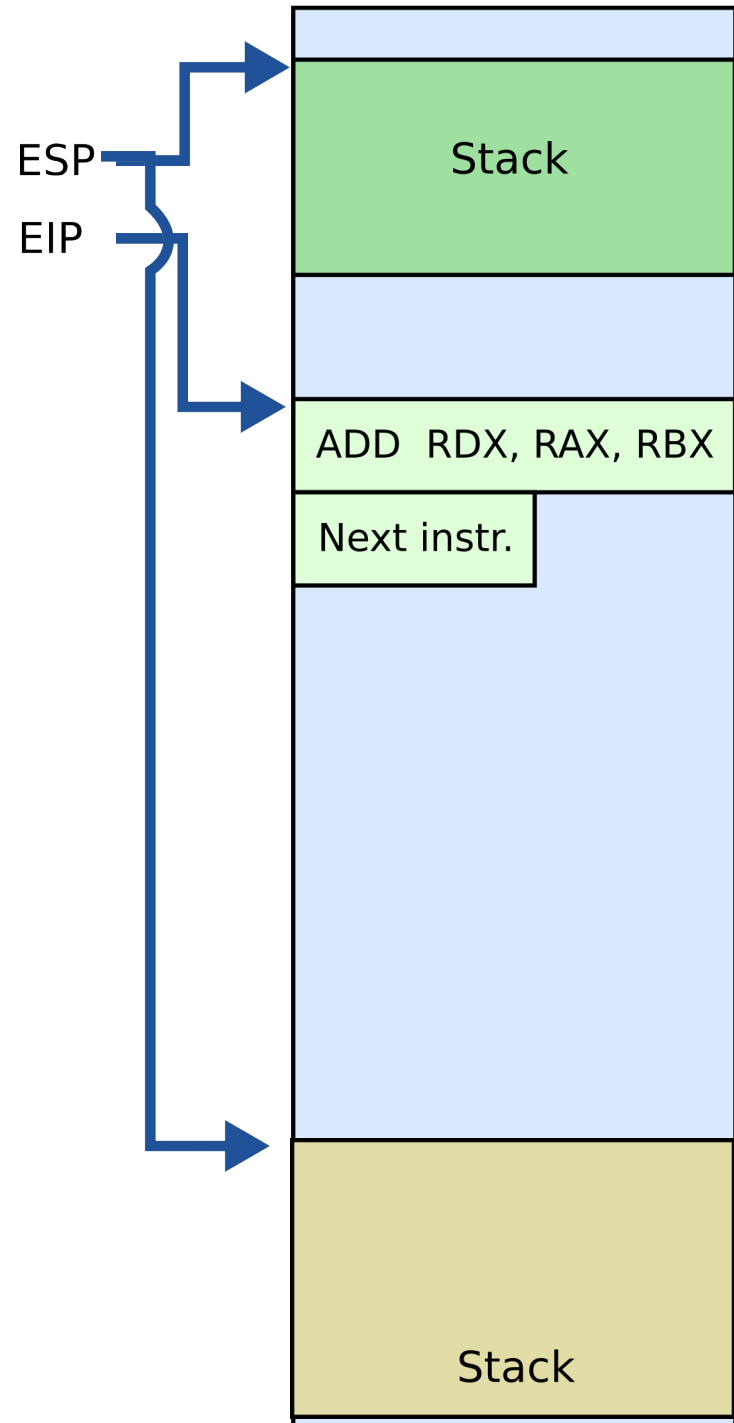
This is enough to write all
programs you can think of

Stack and procedure calls

What is stack?

Stack

- It's just a region of memory
 - Pointed by a special register ESP
- You can change ESP
 - Get a new stack



Why do we need stack?

Calling functions

```
// some code...  
foo();  
// more code..
```

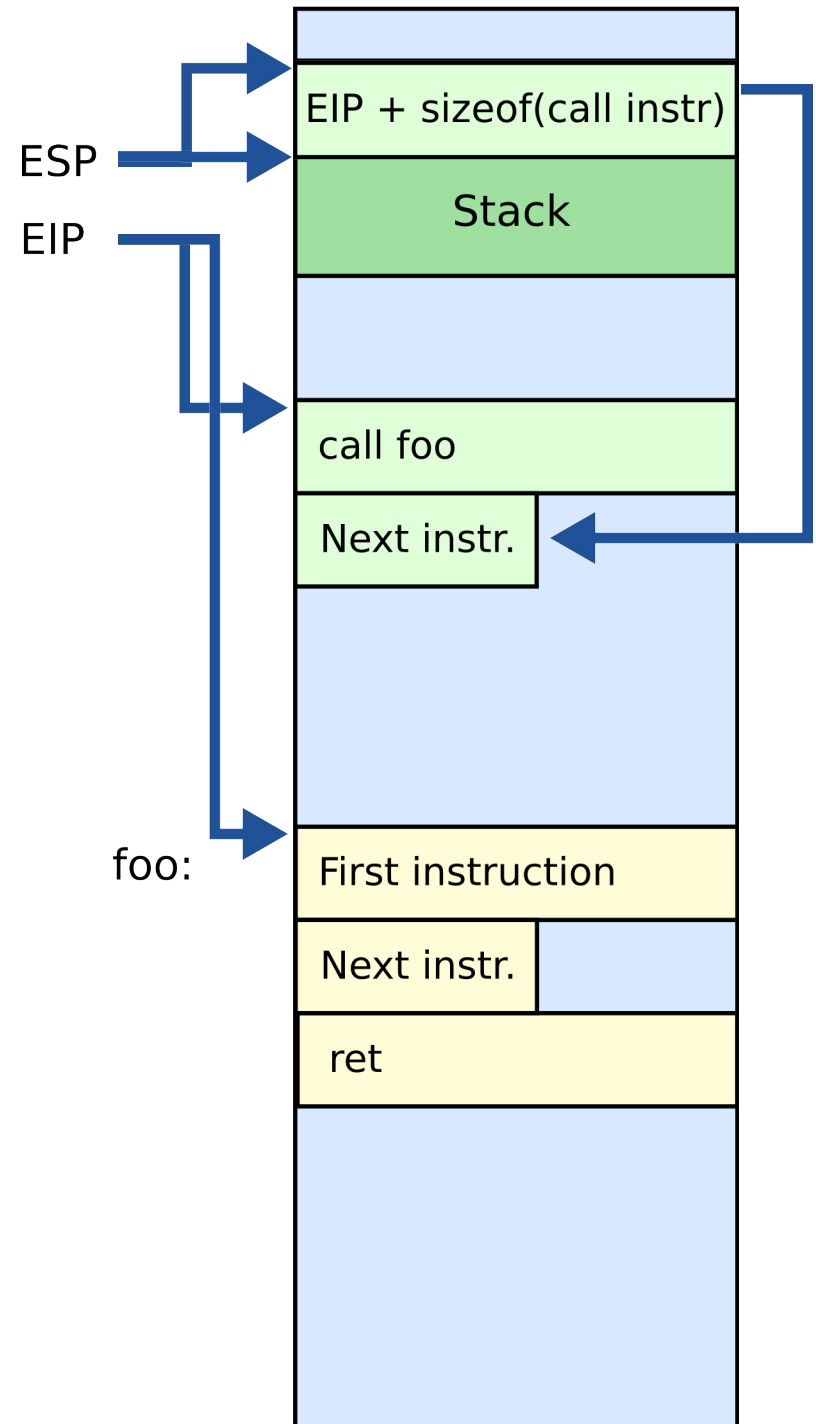
- Stack contains information for **how to return** from a subroutine
 - i.e., from foo()

- Functions can be called from different places in the program

```
if (a == 0) {  
    foo();  
    ...  
} else {  
    foo();  
    ...  
}
```

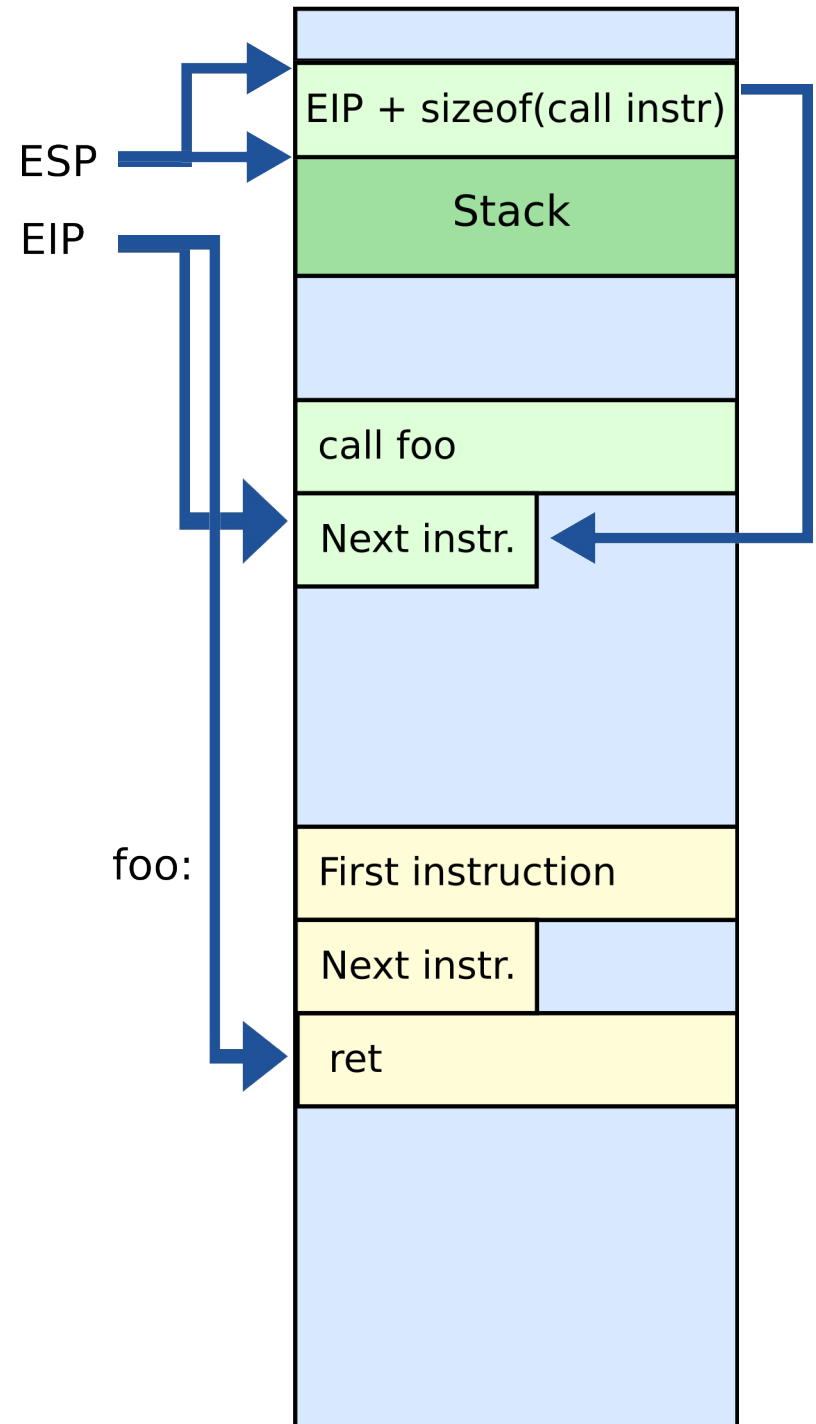

Stack

- Main purpose:
 - Store the return address for the current procedure
 - **Caller** pushes return address on the stack
 - **Callee** pops it and jumps



Stack

- Main purpose:
 - Store the return address for the current procedure
 - **Caller** pushes return address on the stack
 - **Callee** pops it and jumps



Call/return

- **CALL** instruction
 - Makes an unconditional jump to a subprogram and pushes the address of the next instruction on the stack

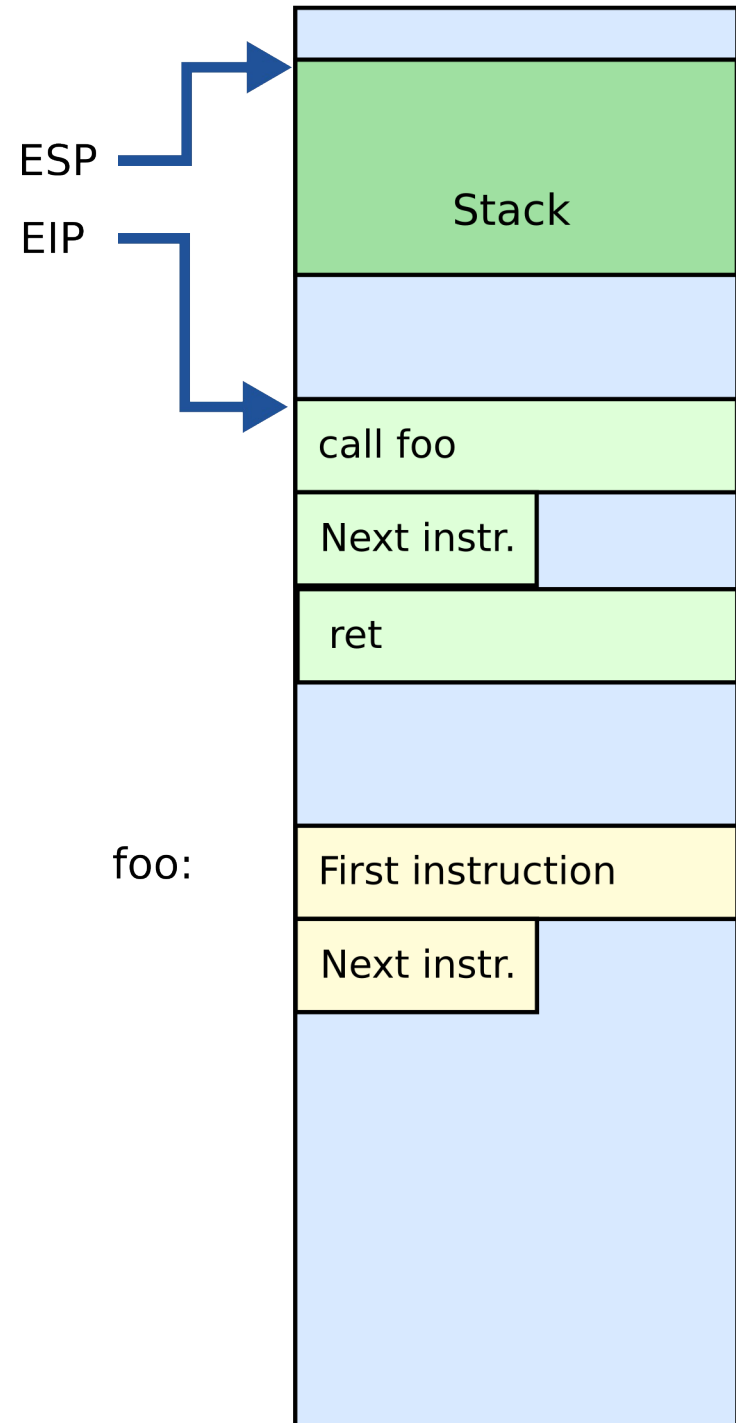
```
push eip + sizeof(CALL); save return  
                                ; address
```

```
jmp _my_function
```

- **RET** instruction
 - Pops off an address and jumps to that address

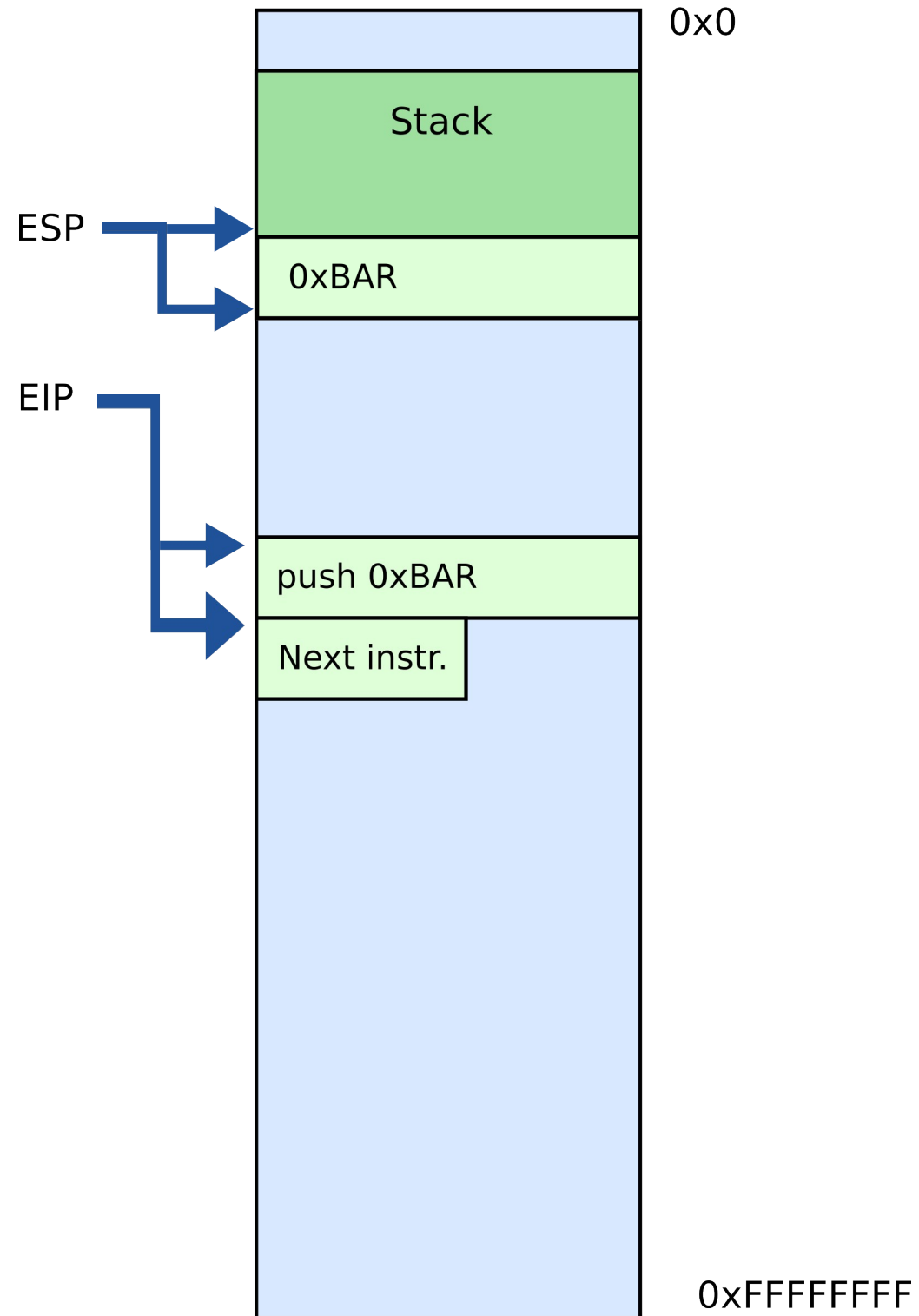
Stack

- Other uses:
 - Local data storage
 - Parameter passing
 - Evaluation stack
 - Register spill



Manipulating stack

- **ESP** register
 - Contains the memory address of the topmost element in the stack
- **PUSH** instruction
 - `push 0xBAR`
 - Subtract 4 from ESP
 - Insert data on the stack



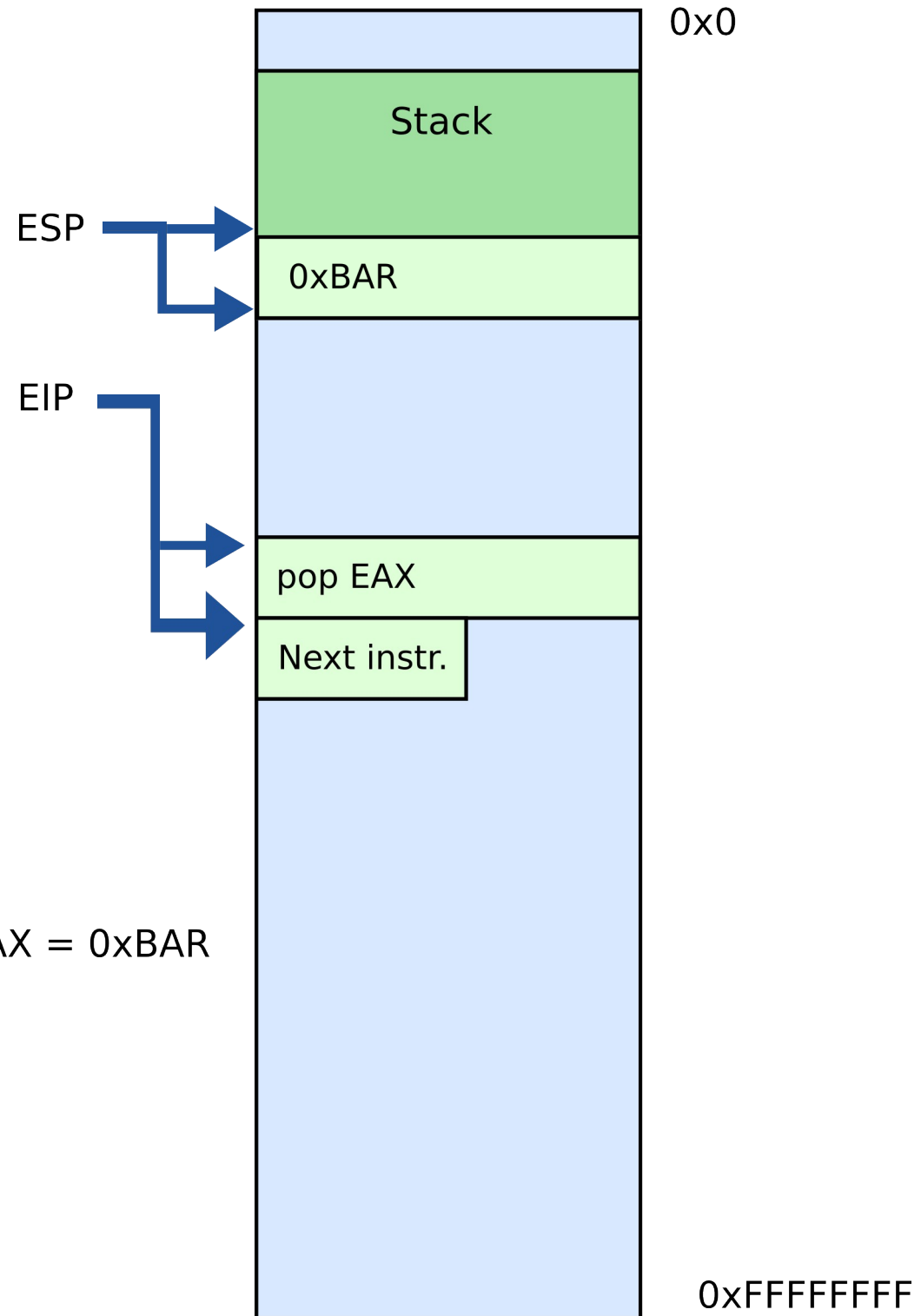
Manipulating stack

- **POP** instruction

`pop EAX`

- Removes data from the stack
- Saves in register or memory
- Adds 4 to ESP

EAX = 0xBAR



Calling conventions

Calling conventions

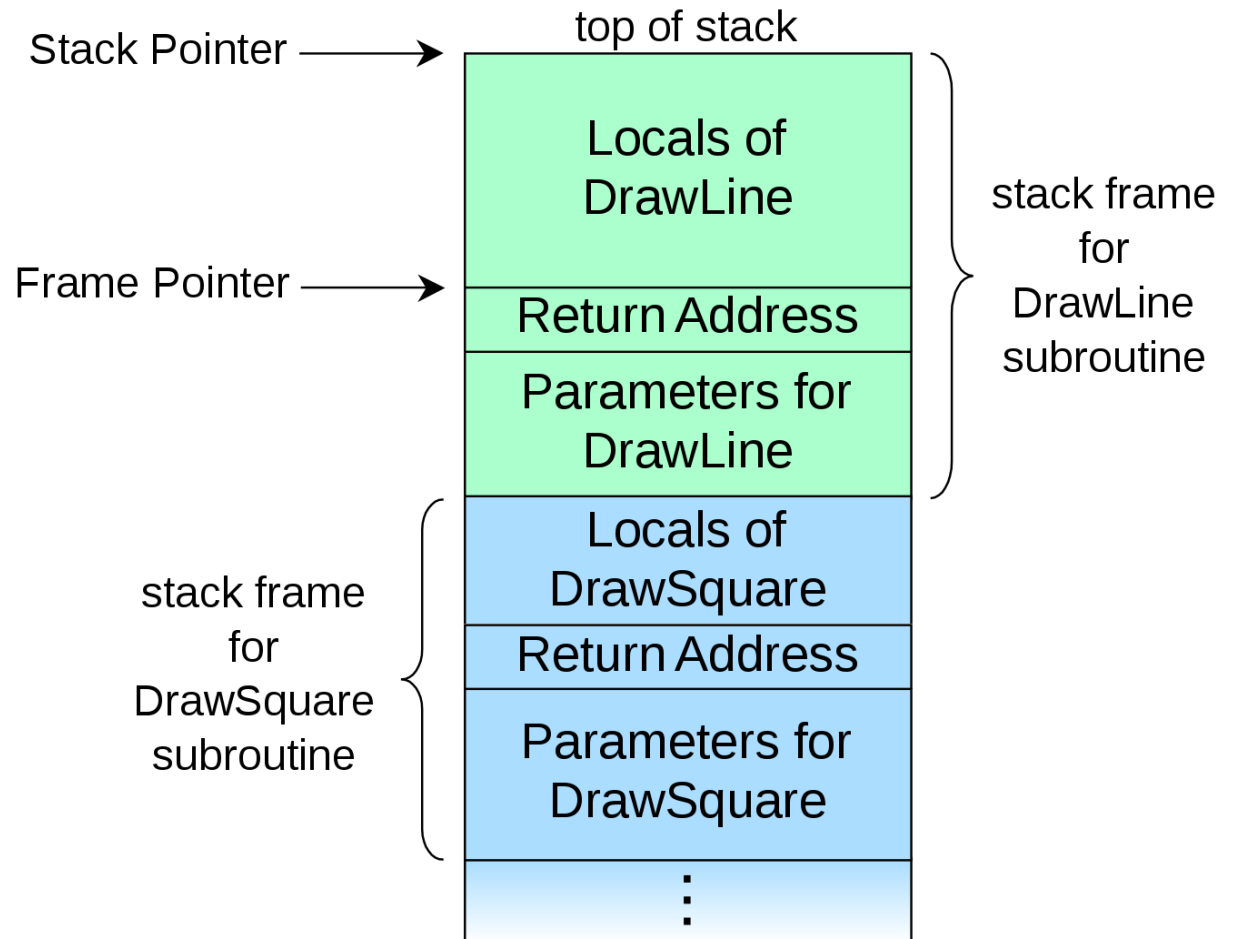
- Goal: re-entrant programs
 - How to pass arguments
 - On the stack?
 - In registers?
 - How to return values
 - On the stack?
 - In registers?
- Conventions differ from compiler, optimizations, etc.

Maintain stack as frames

- Each function has a new frame

```
void DrawSquare(...)  
{  
    ...  
    DrawLine(x, y, z);  
}
```

- Use dedicated register **EBP** (frame pointer)
 - Points to the base of the frame

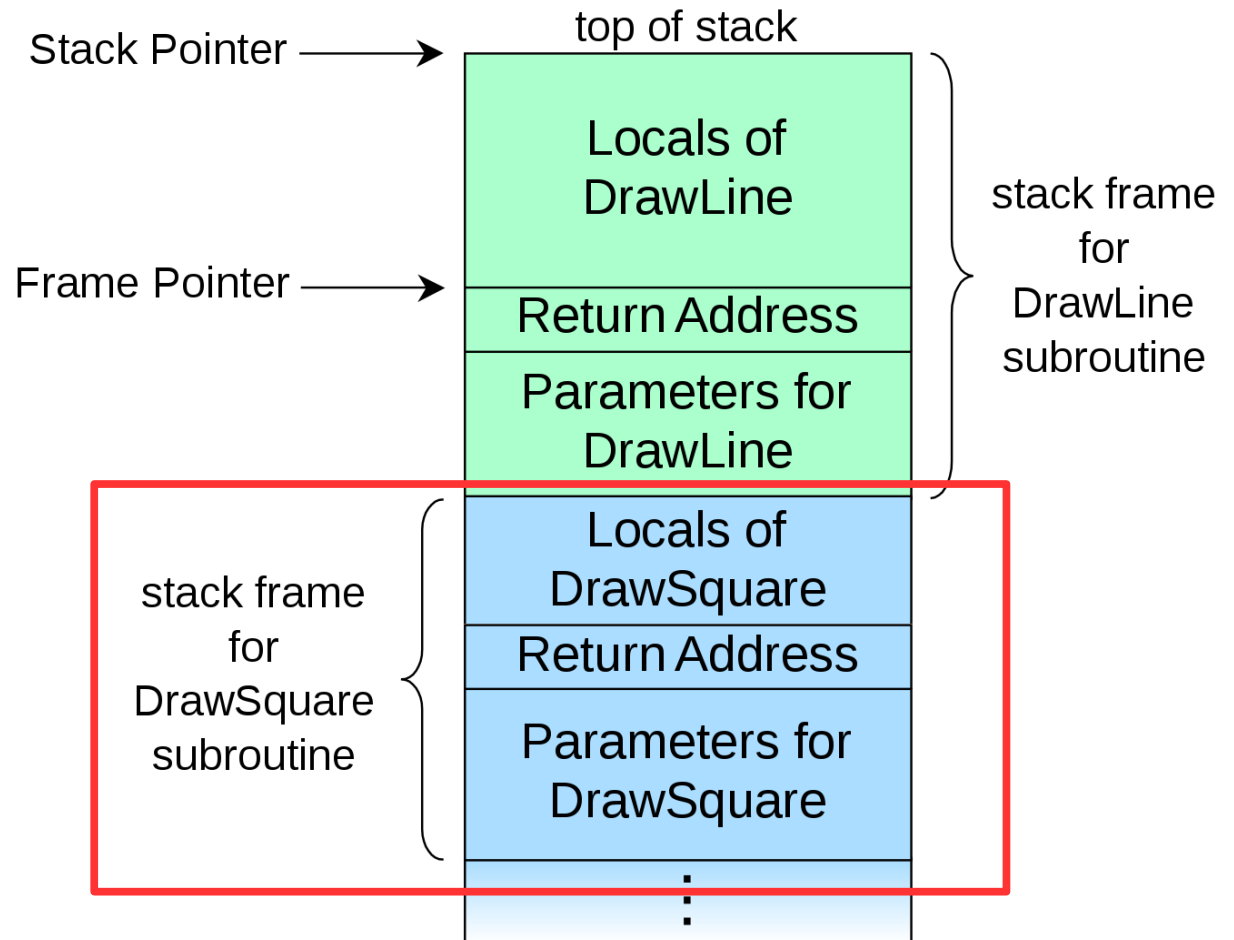


Maintain stack as frames

- Each function has a new frame

```
void DrawSquare(...)  
{  
    ...  
    DrawLine(x, y, z);  
}
```

- Use dedicated register **EBP** (frame pointer)
 - Points to the base of the frame

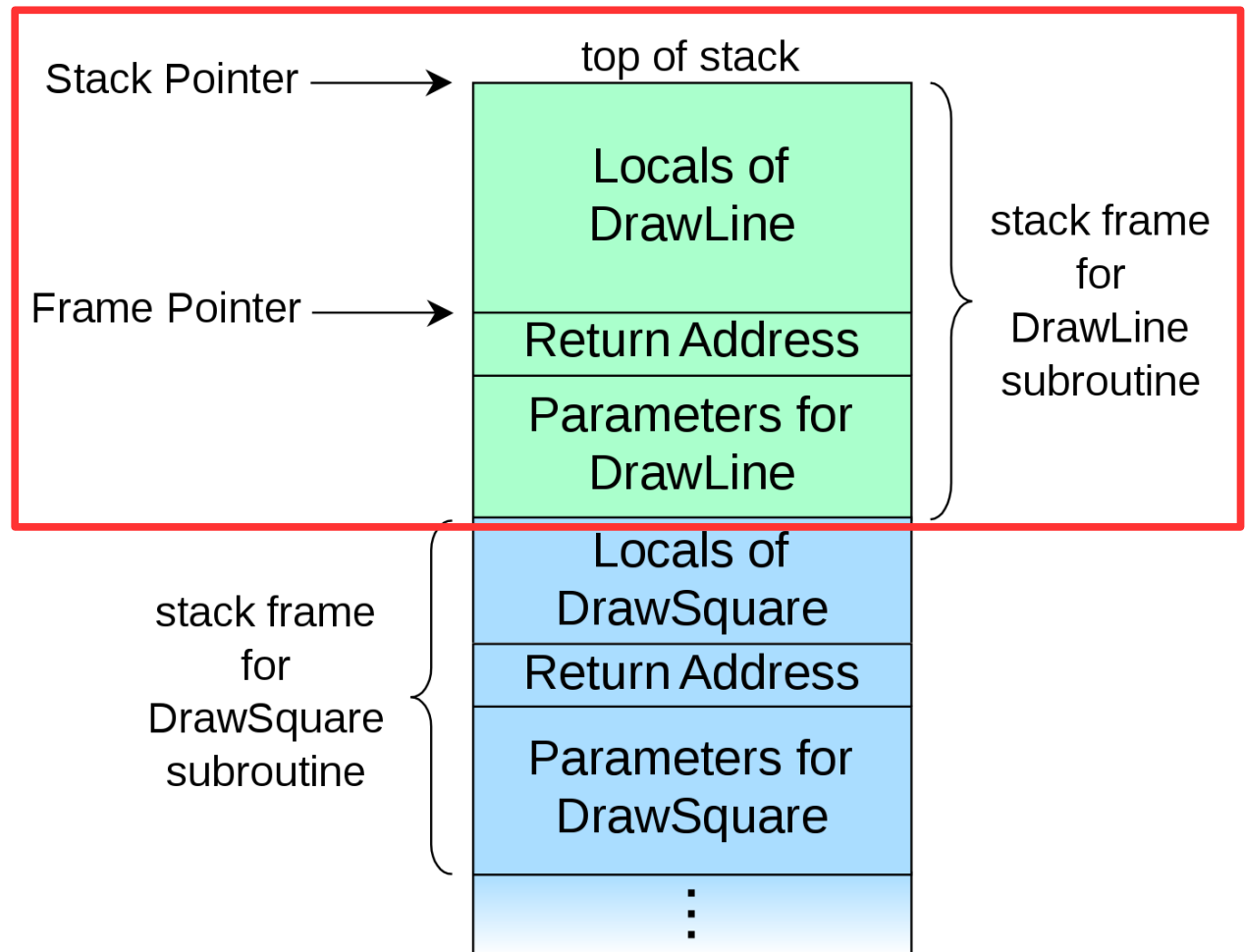


Stack consists of frames

- Each function has a new frame

```
void DrawSquare(...)  
{  
    ...  
    DrawLine(x, y, z);  
}
```

- Use dedicated register **EBP** (frame pointer)
 - Points to the base of the frame



Prologue/epilogue

- Each function maintains the frame
 - A dedicated register EBP is used to keep the frame pointer
 - Each function uses prologue code (blue), and epilogue (yellow) to maintain the frame

my_function:

push ebp	; save original EBP value on stack
mov ebp, esp	; new EBP = ESP
....	; function body
pop ebp	; restore original EBP value
ret	

Local variables

What types of variables do you know?

- Or where these variables are in memory?

What types of variables do you know?

- Global variables
 - Initialized → data section
 - Uninitialized → BSS
- Dynamic variables
 - Heap
- Local variables
 - Stack

Global variables

```
1. #include <stdio.h>
2.
3. char hello[] = "Hello";
4. int main(int ac, char **av)
5. {
6.     static char world[] = "world!";
7.     printf("%s %s\n", hello, world);
8.     return 0;
9. }
```


Global variables

```
1. #include <stdio.h>
2.
3. char hello[] = "Hello";
4. int main(int ac, char **av)
5. {
6.     static char world[] = "world!";
7.     printf("%s %s\n", hello, world);
8.     return 0;
9. }
```

- Allocated in the data section
 - It is split in initialized (non-zero), and non-initialized (zero)
 - As well as read/write, and read only data section

Global variables

Dynamic variables (heap)

```
1. #include <stdio.h>
2. #include <string.h>
3. #include <stdlib.h>
4.
5. char hello[] = "Hello";
6. int main(int ac, char **av)
7. {
8.     char world[] = "world!";
9.     char *str = malloc(64);
10.    memcpy(str, "beautiful", 64);
11.    printf("%s %s %s\n", hello, str, world);
12.    return 0;
13.}
```

Dynamic variables (heap)

```
1. #include <stdio.h>
2. #include <string.h>
3. #include <stdlib.h>
4.
5. char hello[] = "Hello";
6. int main(int ac, char **av)
7. {
8.     char world[] = "world!";
9.     char *str = malloc(64);
10.    memcpy(str, "beautiful", 64);
11.    printf("%s %s %s\n", hello, str, world);
12.    return 0;
13.}
```

- Allocated on the heap

- Special area of memory provided by the OS from where malloc() can allocate memory

Dynamic variables (heap)

Local variables

- Local variables

```
1. #include <stdio.h>
2.
3. char hello[] = "Hello";
4. int main(int ac, char **av)
5. {
6.     //static char world[] = "world!";
7.     char world[] = "world!";
8.     printf("%s %s\n", hello, world);
9.     return 0;
10. }
```

Local variables...

- Each function has private instances of local variables

```
foo(int x) {  
    int a, b, c;  
    ...  
    return;  
}
```

- Function can be called recursively

```
foo(int x) {  
    int a, b, c;  
    a = x + 1;  
    if ( a < 100 )  
        foo(a);  
    return;  
}
```

How to allocate local variables?

```
void my_function()  
{  
    int a, b, c;  
    ...  
}
```


How to allocate local variables?

```
void my_function()  
{  
    int a, b, c;  
    ...  
}
```

- On the stack!

Allocating local variables

- Stored right after the saved EBP value in the stack
- Allocated by subtracting the number of bytes required from ESP

_my_function:

push ebp	; save original EBP value on stack
mov ebp, esp	; new EBP = ESP
sub esp, LOCAL_BYTES	; = # bytes needed by locals
...	; function body
mov esp, ebp	; deallocate locals
pop ebp	; restore original EBP value
ret	

Example

```
void my_function() {  
    int a, b, c;  
    ...  
}
```

`_my_function:`

```
    push ebp        ; save the value of ebp  
    mov ebp, esp    ; ebp = esp, set ebp to be top of the stack (esp)  
    sub esp, 12     ; move esp down to allocate space for the  
                    ; local variables on the stack
```

- With frames local variables can be accessed by dereferencing EBP

```
mov [ebp - 4], 10 ; location of variable a  
mov [ebp - 8], 5  ; location of b  
mov [ebp - 12], 2 ; location of c
```

Example

```
void my_function() {  
    int a, b, c;  
    ...  
}
```

`_my_function:`

```
push ebp      ; save the value of ebp  
mov ebp, esp  ; ebp = esp, set ebp to be top of the stack (esp)  
sub esp, 12   ; move esp down to allocate space for the  
              ; local variables on the stack
```

- With frames local variables can be accessed by dereferencing EBP

```
mov [ebp - 4], 10 ; location of variable a  
mov [ebp - 8], 5  ; location of b  
mov [ebp - 12], 2 ; location of c
```

Example

```
void my_function() {  
    int a, b, c;  
    ...  
}
```

```
_my_function:  
    push ebp        ; save the value of ebp  
    mov ebp, esp    ; ebp = esp, set ebp to be top of the stack (esp)  
    sub esp, 12     ; move esp down to allocate space for the  
                   ; local variables on the stack
```

- With frames local variables can be accessed by dereferencing EBP

```
mov [ebp - 4], 10 ; location of variable a  
mov [ebp - 8], 5  ; location of b  
mov [ebp - 12], 2 ; location of c
```

Example

```
void my_function() {  
    int a, b, c;  
    ...  
}
```

```
_my_function:  
    push ebp        ; save the value of ebp  
    mov ebp, esp    ; ebp = esp, set ebp to be top of the stack (esp)  
    sub esp, 12     ; move esp down to allocate space for the  
                    ; local variables on the stack
```

- With frames local variables can be accessed by dereferencing EBP

```
mov [ebp - 4], 10 ; location of variable a  
mov [ebp - 8], 5  ; location of b  
mov [ebp - 12], 2 ; location of c
```

How to pass arguments?

- Possible options:
 - In registers
 - On the stack

How to pass arguments?

- x86 32 bit
 - Pass arguments on the stack
 - Return value is in EAX and EDX
- x86 64 bit – more registers!
 - Pass first 6 arguments in registers
 - RDI, RSI, RDX, RCX, R8, and R9
 - The rest on the stack
 - Return value is in RAX and RDX

x86_32: passing arguments on the stack

- Example function

```
void my_function(int x, int y, int z)
{ ... }
```

- Example invocation

```
my_function(2, 5, 10);
```

- Generated code

```
push 10
push 5
push 2
call _my_function
```

Example stack

:	:
10	[ebp + 16] (3rd function argument)
5	[ebp + 12] (2nd argument)
2	[ebp + 8] (1st argument)
RA	[ebp + 4] (return address)
FP	[ebp] (old ebp value) ← EBP points here
	[ebp - 4] (1st local variable)
:	:
:	:
	[ebp - X] (esp - the current stack pointer)

Example stack

:	:
10	[ebp + 16] (3rd function argument)
5	[ebp + 12] (2nd argument)
2	[ebp + 8] (1st argument)
RA	[ebp + 4] (return address)
FP	[ebp] (old ebp value) ← EBP points here
	[ebp - 4] (1st local variable)
:	:
:	:
	[ebp - X] (esp - the current stack pointer)

Example stack

:	:	
10	[ebp + 16]	(3rd function argument)
5	[ebp + 12]	(2nd argument)
2	[ebp + 8]	(1st argument)
RA	[ebp + 4]	(return address)
FP	[ebp]	(old ebp value) ← EBP points here
	[ebp - 4]	(1st local variable)
:	:	
:	:	
	[ebp - X]	(esp - the current stack pointer)

Example stack

:	:
10	[ebp + 16] (3rd function argument)
5	[ebp + 12] (2nd argument)
2	[ebp + 8] (1st argument)
RA	[ebp + 4] (return address)
FP	[ebp] (old ebp value) ← EBP points here
	[ebp - 4] (1st local variable)
:	:
:	:
	[ebp - X] (esp - the current stack pointer)

Example: caller side code

```
int callee(int, int, int);
```

```
int caller(void)
```

```
{
```

```
    int ret;
```

```
    ret = callee(1, 2, 3);
```

```
    ret += 5;
```

```
    return ret;
```

```
}
```

caller:

```
; manage own stack frame
```

```
push    ebp
```

```
mov     ebp, esp
```

```
; push call arguments
```

```
push    3
```

```
push    2
```

```
push    1
```

```
; call subroutine 'callee'
```

```
call    callee
```

```
; remove arguments from frame
```

```
add     esp, 12
```

```
; use subroutine result
```

```
add     eax, 5
```

```
; restore old call frame
```

```
pop     ebp
```

```
; return
```

```
ret
```

Example: caller side code

```
int callee(int, int, int);
```

```
int caller(void)
```

```
{
```

```
    int ret;
```

```
    ret = callee(1, 2, 3);
```

```
    ret += 5;
```

```
    return ret;
```

```
}
```

```
caller:
```

```
    ; manage own stack frame
```

```
    push    ebp
```

```
    mov     ebp, esp
```

```
    ; push call arguments
```

```
    push    3
```

```
    push    2
```

```
    push    1
```

```
    ; call subroutine 'callee'
```

```
    call    callee
```

```
    ; remove arguments from frame
```

```
    add     esp, 12
```

```
    ; use subroutine result
```

```
    add     eax, 5
```

```
    ; restore old call frame
```

```
    pop     ebp
```

```
    ; return
```

```
    ret
```

Example: caller side code

```
int callee(int, int, int);
```

```
int caller(void)
```

```
{
```

```
    int ret;
```

```
    ret = callee(1, 2, 3);
```

```
    ret += 5;
```

```
    return ret;
```

```
}
```

```
caller:
```

```
    ; manage own stack frame
```

```
    push    ebp
```

```
    mov     ebp, esp
```

```
    ; push call arguments
```

```
    push    3
```

```
    push    2
```

```
    push    1
```

```
    ; call subroutine 'callee'
```

```
    call    callee
```

```
    ; remove arguments from frame
```

```
    add     esp, 12
```

```
    ; use subroutine result
```

```
    add     eax, 5
```

```
    ; restore old call frame
```

```
    pop     ebp
```

```
    ; return
```

```
    ret
```


Example: caller side code

```
int callee(int, int, int);
```

```
int caller(void)
```

```
{
```

```
    int ret;
```

```
    ret = callee(1, 2, 3);
```

```
    ret += 5;
```

```
    return ret;
```

```
}
```

```
caller:
```

```
    ; manage own stack frame
```

```
    push    ebp
```

```
    mov     ebp, esp
```

```
    ; push call arguments
```

```
    push    3
```

```
    push    2
```

```
    push    1
```

```
    ; call subroutine 'callee'
```

```
    call    callee
```

```
    ; remove arguments from frame
```

```
    add     esp, 12
```

```
    ; use subroutine result
```

```
    add     eax, 5
```

```
    ; restore old call frame
```

```
    pop     ebp
```

```
    ; return
```

```
    ret
```

Example: caller side code

```
int callee(int, int, int);
```

```
int caller(void)
```

```
{
```

```
    int ret;
```

```
    ret = callee(1, 2, 3);
```

```
    ret += 5;
```

```
    return ret;
```

```
}
```

```
caller:
```

```
    ; manage own stack frame
```

```
    push    ebp
```

```
    mov     ebp, esp
```

```
    ; push call arguments
```

```
    push    3
```

```
    push    2
```

```
    push    1
```

```
    ; call subroutine 'callee'
```

```
    call    callee
```

```
    ; remove arguments from frame
```

```
    add     esp, 12
```

```
    ; use subroutine result
```

```
    add     eax, 5
```

```
    ; restore old call frame
```

```
    pop     ebp
```

```
    ; return
```

```
    ret
```

Example: caller side code

```
int callee(int, int, int);
```

```
int caller(void)
```

```
{
```

```
    int ret;
```

```
    ret = callee(1, 2, 3);
```

```
    ret += 5;
```

```
    return ret;
```

```
}
```

```
caller:
```

```
    ; manage own stack frame
```

```
    push    ebp
```

```
    mov     ebp, esp
```

```
    ; push call arguments
```

```
    push    3
```

```
    push    2
```

```
    push    1
```

```
    ; call subroutine 'callee'
```

```
    call    callee
```

```
    ; remove arguments from frame
```

```
    add     esp, 12
```

```
    ; use subroutine result
```

```
    add     eax, 5
```

```
    ; restore old call frame
```

```
    pop     ebp
```

```
    ; return
```

```
    ret
```

Wait, where is “return ret;” ?

```
int callee(int, int, int);
```

```
int caller(void)
```

```
{
```

```
    int ret;
```

```
    ret = callee(1, 2, 3);
```

```
    ret += 5;
```

```
    return ret;
```

```
}
```

```
caller:
```

```
    ; manage own stack frame
```

```
    push    ebp
```

```
    mov     ebp, esp
```

```
    ; push call arguments
```

```
    push    3
```

```
    push    2
```

```
    push    1
```

```
    ; call subroutine 'callee'
```

```
    call    callee
```

```
    ; remove arguments from frame
```

```
    add     esp, 12
```

```
    ; use subroutine result
```

```
    add     eax, 5
```

```
    ; restore old call frame
```

```
    pop     ebp
```

```
    ; return
```

```
    ret
```

Example: callee side code

```
void my_function(int x, int y, int z)
{
    int a, b, c;
    ...
    return;
}
```

`_my_function:`

`push ebp`

`mov ebp, esp`

`sub esp, 12 ; allocate local variables`
`; sizeof(a) + sizeof(b) + sizeof(c)`

`; x = [ebp + 8], y = [ebp + 12], z = [ebp + 16]`

`; a=[ebp-4]=[esp+8],`

`; b=[ebp-8]=[esp+4], c=[ebp-12] = [esp]`

`mov esp, ebp ; deallocate local variables`

`pop ebp`

`ret`

Example: callee side code

```
void my_function(int x, int y, int z)
{
    int a, b, c;
    ...
    return;
}
```

```
_my_function:
    push ebp
    mov ebp, esp
    sub esp, 12 ; allocate local variables
                ; sizeof(a) + sizeof(b) + sizeof(c)
    ; x = [ebp + 8], y = [ebp + 12], z = [ebp + 16]
    ; a=[ebp-4]=[esp+8],
    ; b=[ebp-8]=[esp+4], c=[ebp-12] = [esp]
    mov esp, ebp ; deallocate local variables
    pop ebp
    ret
```

Example: callee side code

```
void my_function(int x, int y, int z)
{
    int a, b, c;
    ...
    return;
}
```

`_my_function:`

`push ebp`

`mov ebp, esp ; ebp = esp`

`sub esp, 12 ; allocate local variables`

`; sizeof(a) + sizeof(b) + sizeof(c)`

`; x = [ebp + 8], y = [ebp + 12], z = [ebp + 16]`

`; a=[ebp-4]=[esp+8],`

`; b=[ebp-8]=[esp+4], c=[ebp-12] = [esp]`

`mov esp, ebp ;deallocate local variables (esp = ebp)`

`pop ebp`

`ret`

Example: callee side code

```
void my_function(int x, int y, int z)
{
    int a, b, c;
    ...
    return;
}
```

`_my_function:`

`push ebp`

`mov ebp, esp ; ebp = esp`

`sub esp, 12 ; allocate local variables`

`; sizeof(a) + sizeof(b) + sizeof(c)`

`; x = [ebp + 8], y = [ebp + 12], z = [ebp + 16]`

`; a=[ebp-4]=[esp+8],`

`; b=[ebp-8]=[esp+4], c=[ebp-12] = [esp]`

`mov esp, ebp ;deallocate local variables (esp = ebp)`

`pop ebp`

`ret`

Example: callee side code

```
void my_function(int x, int y, int z)
{
    int a, b, c;
    ...
    return;
}
```

`_my_function:`

`push ebp`

`mov ebp, esp ; ebp = esp`

`sub esp, 12 ; allocate local variables`

`; sizeof(a) + sizeof(b) + sizeof(c)`

`; x = [ebp + 8], y = [ebp + 12], z = [ebp + 16]`

`; a=[ebp-4]=[esp+8],`

`; b=[ebp-8]=[esp+4], c=[ebp-12] = [esp]`

`mov esp, ebp ;deallocate local variables (esp = ebp)`

`pop ebp`

`ret`

leave instruction

```
void my_function(int x, int y, int z)
{
    int a, b, c;
    ...
    return;
}
```

`_my_function:`

`push ebp`

`mov ebp, esp ; ebp = esp`

`sub esp, 12 ; allocate local variables`

`; sizeof(a) + sizeof(b) + sizeof(c)`

`; x = [ebp + 8], y = [ebp + 12], z = [ebp + 16]`

`; a=[ebp-4]=[esp+8],`

`; b=[ebp-8]=[esp+4], c=[ebp-12] = [esp]`

`mov esp, ebp`

`pop ebp`

`ret`

- x86 has a special instruction for this

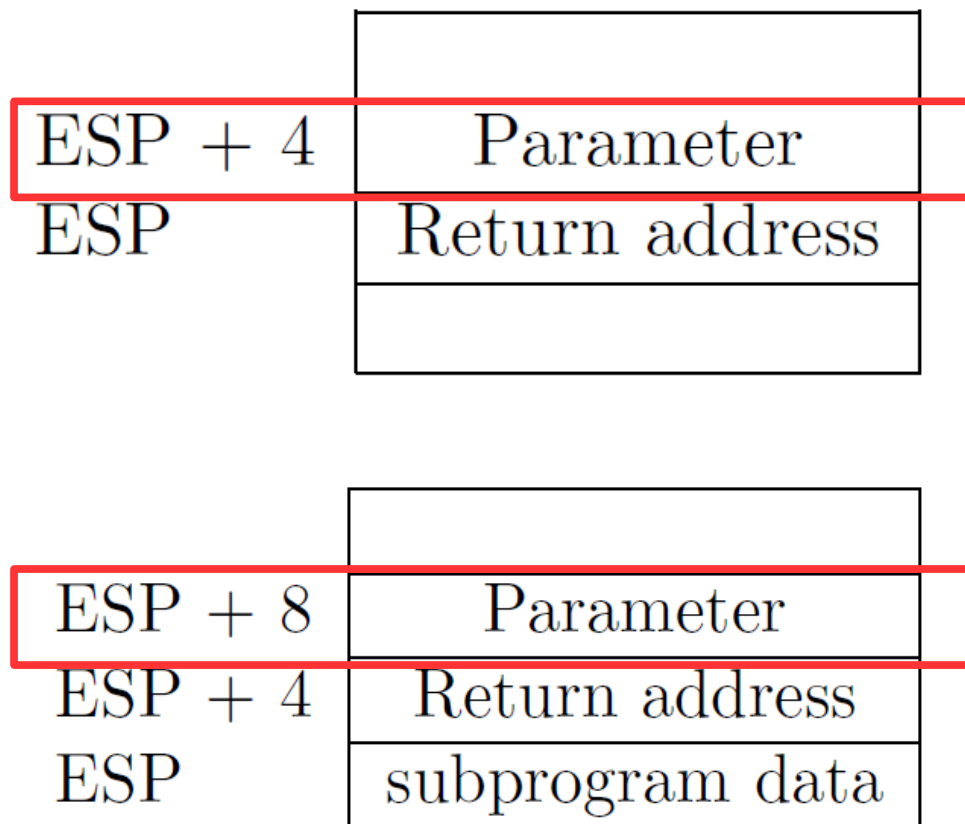
- `leave`

Back to stack frames, so why do we need them?

- ... They are not strictly required
- GCC compiler option `-fomit-frame-pointer` can disable them

Don't keep the frame pointer in a register for functions that don't need one. This avoids the instructions to save, set up and restore frame pointers; it also makes an extra register available in many functions. **It also makes debugging impossible on some machines.**

Referencing args without frames



Initially parameter is

- $[ESP + 4]$

Later as the function pushes things on the stack it changes, e.g.

- $[ESP + 8]$

- Debugging becomes hard
 - As ESP changes one has to manually keep track where local variables are relative to ESP (ESP + 4 or +8)
 - **Compiler can easily do this and generate correct code!**
 - **But it's hard for a human**
 - It's hard to unwind the stack in case of a crash
 - To print out a backtrace

And you only save...

- A couple instructions required to maintain the stack frame
- And 1 register (EBP)
 - x32 has 8 registers (and one is ESP)
 - So taking another one is 12.5% of register space
 - Sometimes its worse it!
 - x64 has 16 registers, so it doesn't really matter
- That said, GCC sets `-fomit-frame-pointer` to “on”
 - At -O, -O1, -O2 ...
 - Don't get surprised

Relevant part of the GCC manual

3.10 Options That Control Optimization

<https://gcc.gnu.org/onlinedocs/gcc/Optimize-Options.html>

-O

-O1

With -O, the compiler tries to reduce code size and execution time, without performing any optimizations that take a great deal of compilation time.

-O turns on the following optimization flags:

-fauto-inc-dec

-fbranch-count-reg

...

-fomit-frame-pointer

-freorder-blocks

Saving and restoring registers

Saving register state across invocations

- Processor doesn't save registers
 - General purpose, segment, flags
- Again, a calling convention is needed
 - Agreement on what gets saved by the callee and the caller

Saving register state across invocations

- Registers EAX, ECX, and EDX are caller-saved
 - The function is free to use them
- ... the rest are callee-saved
 - If the function uses them it has to restore them to the original values

- In general there are multiple calling conventions
 - We described **cdecl**
 - **Make sure you know what you're doing**
 - https://en.wikipedia.org/wiki/X86_calling_conventions#List_of_x86_calling_conventions
- It's easy as long as you know how to read the table

Questions?

References

- https://en.wikibooks.org/wiki/X86_Disassembly/Functions_and_Stack_Frames
- https://en.wikipedia.org/wiki/Calling_convention
- https://en.wikipedia.org/wiki/X86_calling_conventions
- <http://stackoverflow.com/questions/14666665/trying-to-understand-gcc-option-fomit-frame-pointer>