# Catch me, Yes we can! - Pwning Social Engineers using Natural Language Processing Techniques in Real-Time

Myeongsoo Kim	Changheon Song	Hyeji Kim	Deahyun Park
Kookmin University	Kookmin University	Kookmin University	Kookmin University
myron89@kookmin.ac.kr	sch941230@kookmin.ac.kr	95kimhyeji@gmail.com	eodhs0@kookmin.ac.kr
Yeeji Kwon	Eun Namkung	Ian G. Harris	Marcel Carlsson
Seoul Women's University	Kookmin University Ur	niversity of California Irvin	ne Lootcore
yeeji77@naver.com	nk8355@gmail.com	harris@ics.uci.edu	mc@lootcore.com

Abstract—Social engineering attacks are one of the most common and least defended security threats today. We present an approach which analyzes attack content to detect inappropriate statements which are indicative of social engineering attacks. Previous research in the detection of social engineering attacks relies heavily on the analysis of various metadata specific to the email attack vector, including header information and included URL links. Our approach is novel compared to previous work because it focuses on the natural language text contained in the attack, performing semantic analysis of the text to detect malicious intent. Focusing on text analysis makes our approach applicable to detect social engineering attacks using nonemail attack vectors, including texting applications, chat applications, and phone/in-person attacks which have been converted to text using a speech-to-text application. To demonstrate the effectiveness of our approach, we have evaluated it using a large benchmark set of phishing emails.

#### I. INTRODUCTION

A critical threat to information security is social engineering, the psychological manipulation of people in order to gain access to a system for which the attacker is not authorized [13], [25]. Cyberattackers target the weakest part of a security system, and people are often more vulnerable than a hardened computer system. All manner of system defenses can often be circumvented if a user reveals a password or some other critical information. Social engineering is a modern form of the confidence scam which grifters have always performed. Phishing emails, which fraudulently request private information, are a common version of the attack, but social engineering comes in many forms designed to exploit psychological weaknesses of the target. The use of modern communication technologies, including cellular phones and the internet, have greatly increased the reach of an attacker, and the effectiveness of the attack.

Social engineering attacks involve communication between the attacker and the victim in order to either elicit some information, or persuade the victim to perform a critical action. Information gathered might include explicitly secure information such as a credit card number, or seemingly innocuous information which can support a larger attack, such as the name of a coworker. An attacker might also convince the victim to perform tasks which would support an attack, such as going to a website. Numerous experimental studies over the years have demonstrated the susceptibility of people to social engineering attacks [11], [16], [34], [26], [3]. The effectiveness of social engineering has encouraged attackers to use it more frequently, relying on social engineering as a component of larger attacks. A study by Verizon of security breaches in 2013 has shown that phishing was associated with over 95% of incidents attributed to state- sponsored actors [32]. Social engineering attacks were executed primarily via email but also in-person, via phone, SMS, websites, and other documents. Federal employees have been found to be the source of at least half of the federal cyber-incidents reported each year, in many cases due to their vulnerability to social engineering attacks. The frequency and effectiveness of social engineering makes it a serious security issue which must be addressed.

Phishing is a type of social engineering attack that focuses on gaining sensitive information by disguising as a trustworthy entity. Electronic communications, such as email or text message are common platforms for delivering phishing attacks. Phishing has been shown to be an effective attack over the years, deceiving a broad range of people [15]. Attackers often gain personal information that effects the victims' personal lives, financial wellbeing, and work environment. Between May 2004 and May 2005, approximately 1.2 million computer users in United States suffered financial losses because of phishing attacks, totaling approximately 929 million USD [17]. Based on the third Microsoft Computer Safety Index Report released in February 2014, as much as 5 billion USD are lost to phishing attacks annually to phishing and identity theft and 20% of Indians admitted to having been victims of social engineering attacks [1].

Phishing emails are the most common type of phishing attacks that people have to deal with. Attackers are usually disguised as popular social websites, banks, administrators from IT departments or popular shopping websites. These emails may lure users to click on links to initiate malware downloads, or enter personal information into a malicious website which has a similar look to a legitimate one. As technology becomes more integrated into our culture, the damage caused by social engineering continues to rise. This growing threat calls for our attention to actively seek effective solutions for this problem. There has been previous research in the detection of phishing emails and websites, such as the phishing website filters built into Microsoft Internet Explorer and Mozilla Firefox. However, existing approaches are typically limited to a single attack vector (i.e. phishing emails) and a relatively superficial syntactic analysis of the communication involved in the attack. Other previous work has focused on the training of individuals about social engineering attacks in order to make them more aware and resistant in the future [10], [28]. User training can provide resistance to a wider range of attack types, but its effectiveness is inconsistent, depending on the abilities of individuals which can vary a great deal. An automated approach for social engineering detection is needed which can be applied to a broad range of attack types, requiring minimal effort from the individual user.

Although phishing attacks a popular, they are not the only social engineering threat, and they are potentially not the most dangerous threat. Many social engineering attacks are launched via non-email vectors including phone, texting, and in-person communication. The nature of communication via these non-email attack vectors is substantially different from email-based communication, and offers many additional options to the attacker. Email communication is not real-time. When an email is received, a response is not necessarily expected immediately, if at all. Non-email communication involves twoway conversation in which each speaker is expected to respond immediately. From an attacker's point of view, conversations are a useful tool because it pressures the target to respond without spending time considering the consequences. The feedback received by the attacker during the conversation enables the attacker to get a feel for the mood of the victim and adjust the attack accordingly. This allows non-email social engineering attacks to be more personalized and therefore more effective than phishing emails.

Existing approaches for automatic detection of social engineering attacks focus on the detection of phishing emails. These techniques rely heavily on the analysis of non-content metadata which is found in email, such as contained hyperlinks and SMTP headers. These techniques are not effective for detecting non-email social engineering attacks which are not associated with accessible metadata. When there is no metadata to rely on, non-email social engineering attacks must be detected by analyzing the content of the communication. Contentbased approaches do exist which analyze features of the content such as character frequency and word/n-gram frequency. However, these approaches do not attempt semantic analysis to extract the meaning the text, and the intent of the attacker. Without semantic analysis, the use of existing content-based metrics alone would result in low precision and accuracy.

## A. Our Contribution

In order to detect a broad range of social engineering attacks using a range of communication vectors, we use semantic analysis to understand some aspects of the meaning of the communication. Our approach identifies sentences with malicious intent in the communication from the potential attacker.

In order for the attacker to achieve his goal, the attacker must perform one of the following detectable actions.

- Ask a question whose answer is private.
- Issue a command to perform a forbidden operation.

Our approach identifies all statements which are either questions or commands posed to the victim, and checks the appropriateness of the statement. A question is considered to be inappropriate if it requests private information, and a command is considered to be inappropriate if it involves the performance of a secure operation.

Our approach to the detection of inappropriate questions leverages research in **question answering** systems to determine the privacy of the answers to questions posed by the attacker. We use question answering technology to provide the privacy status of the answer, rather than providing the answer itself, as is the goal of traditional question answering systems. The actual answer of each question is not needed, so our approach can tolerate imprecision inherent to current question answering approaches and still achieve high precision with respect to privacy status.

We evaluate commands by summarizing their meaning as a combination of the main verb and the object(s) of that verb in the sentence. For example, the meaning of the command, "Please reset the router" would be summarized by the **verb-object pair** (reset, router). This verb-object pair will be compared to a blacklist of verbobject pairs which are known to describe forbidden operations. Reducing the meaning of a command to the verb-object pair is beneficial as a method to normalize the description of sentences with different syntaxes but identical meaning. By considering synonyms and lemmatization as well, the set of all forbidden operations can be stored in a compact blacklist.

## B. Authentication

Authentication is outside of the scope of this work, so our approach assumes that the party communicating with the victim is unknown to the victim. The type of trust relationship which a person has with other entities will impact what information is considered private and which operations are considered secure. For example, a close friend can ask for some private information while a stranger cannot. Considering the impact of identity on the privacy of data and operations requires an authentication approach. Since authentication is outside of the scope of this work, we determine the privacy of data and operations assuming that access is requested by an unknown and untrusted entity. Although our approach is limited in this way, it could easily be extended to consider a more graduated notion of privacy by using it together with an existing authentication approach.

#### C. Social Engineering Data

Several parts of our approach require mining of actual social engineering attacks as part of the training process. Social engineering attacks are also required to evaluate the effectiveness of our approach. The databases of phishing emails summarized in Table I are publicly available, so those are what we have used to develop and evaluate our work. Since our approach is content-based, it can be applied to non-email social engineering attacks as well, but we were limited to the phishing email databases which are publicly available. All online databases were accessed October 11, 2017.

Database	URL	Size		
Scamdex	http://www.scamdex.com	56555		
Scamwarners	http://www.scamwarners.com	43241		
Scamalot	http://scamalot.com	18149		
Antifraudintl	http://antifraudintl.com	69209		
Total		187154		
TABLE I				

SOCIAL ENGINEERING ATTACK DATA

## D. Organization of the Paper

The remainder of this paper is organized as follows. Section II outlines the structure of the overall system. The next five sections of the paper describe each component of the system in detail: Section III describes sentence partitioning, Section IV describes sentence type identification, Section V describes form item identification, Section VI describes question analysis, and Section VII describes command analysis. Section VIII shows our experimental results. A discussion of the results is presented in Section IX Previous related research is summarized in Section X and conclusions are discussed in Section XI.

#### **II. STRUCTURE OF THE SYSTEM**

Figure 1 shows an outline of the system. The input to the system is a block of text uttered by a potential attacker. The text may be extracted from any means of transmission including email, texting application, phone, or in-person. Text extracted from either phone or inperson communication would need to be transcribed using an existing speech-to-text engine. The output of the system is a set of *malicious sentences* which are determined to either ask questions whose answers are private, or issue commands to perform forbidden operations. The original text is identified as a social engineering attack if the set of malicious sentences is non-empty.

The system as shown in Figure 1 is composed of five main components. The **Sentence Processing** step separates the text into individual sentences and parses each sentence in order to gather information about sentence components which will be used for analysis by other system components. Separating individual sentences is straightforward if proper punctuation is used in the original text, but we assume that proper punctuation cannot be assumed in the original text. This is particularly true if the text is taken from an acoustic source such as a phone or in-person conversation.

The **Sentence Type Identification** step determines whether each sentence is a question or a command, and places the sentence in the appropriate set for further analysis. Sentences which are neither questions nor commands are ignored. The **Question Analysis** step determines whether or not a question has a private answer, and **Command Analysis** determines whether or not a command refers to a forbidden operation.

Text may include utterances which do not express questions in isolation, but are understood to be questions based on the context within the text. Examples of such utterances are the items in a questionairre where each individual item is not a question, but the context tells the listener that the item should be treated as a question and an appropriate answer is expected. We refer to these implied questions as *form questions* because they are often expressed as items in a form which is to be completed by the recipient. The **Form Item Detection** step

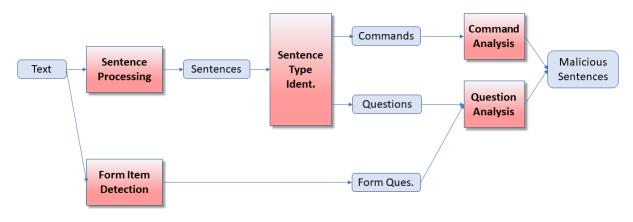


Fig. 1. System Structure

identifies utterances which represent implicit questions because they are items in a form. Each form item is used to generate an equivalent question which can be evaluated in the Question Answering step.

#### **III. SENTENCE PROCESSING**

The text is processed by partitioning it into sentences and parsing each sentence to gain structural information which will be used for analysis. Separating text into sentences is performed by using the Punctuator tool [31] to insert periods at appropriate locations. The Punkt tool [19] partitions sentences at the period boundaries, differentiating between periods which end sentences and those which are part of abbreviations.

We extract information about each sentence by using the Stanford Parser [20] to generate a syntactic parse using a probabilistic context-free grammar. The resulting parse tree shows the phrasal structure of the sentence. Each non-terminal node is a *tag*, from the Penn Treebank Tagset [24], which indicates the phrase type or part-ofspeech of the subtree beneath it. For example, the NP tag identifies a "noun phrase" and VP identifies a "verb phrase".

In addition to syntactic parsing, we use typed dependency parsing [6] to extract semantic information. Typed dependencies are an alternate way to represent the structure of a sentence which represents dependencies between words in the sentence, rather than grouping words into phrases as a syntactic parse tree does. A typed dependency parse shows grammatical relationships, such as *subject* and *direct object* between individual words. For example, the typed dependency parse of the sentence "Joe resets the router" would contain the following dependencies: *nsubj(resets, Joe)* indicating that "Joe" is the subject of the predicate, and *dobj(resets, router)* indicating that "router" is the direct object of the predicate.

## IV. SENTENCE TYPE IDENTIFICATION

Questions and commands are the types of sentences which are of interest because they might refer to private data or private operations. The identification of questions and commands analyzes the words in the sentence and the syntactic and typed dependency parse trees of the sentence which were created in the Sentence Processing step.

Question detection is straightforward using the syntactic parse tree of the sentence. There are two types of questions and each type can be recognized by the presence of specific tags in their syntactic parse tree. *Closed questions* are those whose answers are "yes" or "no". Closed questions are identified by the presence of the SQ tag in their parse tree. *Open questions* are those which ask open ended questions, typically containing a wh-word such as "who" or "where". Open questions are identified by the presence of the SBARQ tag in their parse tree.

We present four different types of commands, each of which is identified in a different way.

• Direct imperatives - Commands are made using imperative sentences which generally start with the base form of the verb, as in "Open the door" or "Come in". The imperative form is a second-person form, so the subject is the person being spoken to. Direct imperative sentences often do not include an explicit subject because the subject is assumed to be the listener.

Direct imperatives are identified if they match a regular expression of the form "¡verb¿ ...", indicating that the sentence starts with a verb.

• **Polite prefixes** - Simple imperative sentences can sound rude, so an attacker may desire to soften the request by prefixing the command with a polite greeting, such as, "Please go home".

Polite prefix imperatives are identified if they match

a regular expression of the form "Please ;verb $\zeta$  ...", indicating that the sentence starts with the word "Please" followed by a verb.

• **Suggestion** - Rather than directly commanding a victim to perform an action, the command may be phrased as a suggestion which the victim should follow, such as, "You could open the door" or "You should go home".

Suggestion imperatives are identified if they match a regular expression of the form "You ;modal verb; ...", indicating that the sentence starts with the word "You" followed by a modal verb such as "should", "could", or "must".

• Expression of desire - Another way to soften a command is to prefix it with an expression of desire such as "I want you to come in" or "I urge you to come in".

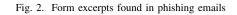
The detection of commands which express desire is performed based on two observations, 1) the sentence must include a *desire* verb such as "urge" or "encourage", and 2) the pronoun "you" is the direct object of the desire verb. The presence of a desire verb is determined by comparing each word in the sentence to a list of desire verbs. The direct object of the sentence is performed by examining the typed dependency parse of the sentence which is generated during sentence processing as described in Section III. The *dobj* dependency relation indicates the direct object for phrases written in the active voice, and the *nsubjpass* dependency relation indicates the direct object for phrases written in the passive voice.

#### V. FORM ITEM IDENTIFICATION

An attacker may prompt the victim to answer a question by only stating the data which is requested, without explicitly stating a question. In these cases, the data requested is presented in an itemized list which is understood by the victim as a series of implicit questions based on the context. In phishing emails, this type of question prompt is most commonly seen as a **form** which the victim is requested to complete. Figure 2 shows portions of forms taken from phishing emails in the set which we examined.

Each entry in a form is an implicit question to the user. In order to present these form items to question analysis, we need to make each question explicit. Our approach is to identify each form item and generate a **form question** which can be presented to question analysis. Each question is of the form "What is your < item >?", where < item > is the form item. For example, for the form items "Full Name" and "Gender" shown in Figure 2, the following form questions would

1) Full Name:.....
2) Gender:....
Name in full:
Address:
Your Full Name:
Address Line 1:



be generated: "What is your Full Name?" and "What is your Gender?". Form items are found using regular expressions to match the most common form item templates. Example templates match the forms shown in Figure 2, such as "< number >) < item >:..." and "< item >:", where < number > is a number, and < item > is a token which matches the form item. We assume that any form must have more than one item, so we only detect a form item if at least two items are found sequentially in the email.

#### VI. QUESTION ANALYSIS

Our approach modifies an existing approach for question answering to determine whether or not the answer to a factoid question is private. We will first describe the existing question answering approach and we will then present our modifications to the approach to make it suitable for use in detecting social engineering attacks.

#### A. PARALEX Question Answering System

The existing PARALEX question answering system which we modified is fully described in previous work [8] and is outlined in Figure 3. Answers are found in an SQL database and the SQLite database engine [22] is used to search the database for answers. The database is a collection of triples of the form  $r(e_1, e_2)$ , where r is a relation and  $e_1$ ,  $e_2$  are entities. For example, the fact that the population of New York City is 8.5 million people might be stored as the triple population(new york, 8.5 \* 10<sup>6</sup>). A set of formal queries are generated from the original natural language question and the queries are ranked according to the likelihood of being a semantic match to the original query. The highest ranked query is used to search the database and the matching result is returned as the answer. Each query is in one of two forms: either r(?, e) or r(e, ?). Searching the database using a query returns the entity e which satisfies the given relationship.

The challenge is to generate a formal query which is semantically equivalent to the natural language question. Each formal query is composed of database concepts, specifically a relation r and an entity e. The approach uses a **lexicon** to associate natural language patterns

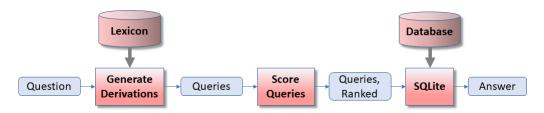


Fig. 3. PARALEX question answering approach

with database concepts. Each lexicon entry has the form (p, d), where p is a string pattern found in a natural language question, and d is a database concept. There are three types of entries in the lexicon: *entity entries* pair strings with database entities ("NYC" and new - york), *relation entries* pair strings with database relations ("big" and *population*), and *question pattern entries* pair string patterns with query templates ("how r is e" and r(?, e)).

A derivation is a mapping from a natural language question to a formal query. A derivation is generated by matching lexicon entry patterns to strings in the natural language question. The database concepts of the matching lexicon entries are combined to make the query. For example, assume that we have a lexicon containing the following two entries: ("How big is e", population(?, e)) and ("NYC", new - york). Since the question "How big is NYC?" matches both lexicon entries, a derivation for this question would combine the database concepts of both entries to create the query population(?, new - york). It is important to observe that there are often many possible derivations for a question with a given lexicon. This happens due to noise in the lexicon which may occur as a result of the learning process used to generate the lexicon [8]. A lexicon may contain entries which interpret the same natural language string pattern in different ways. The question How big is NYC? could be interpreted as asking about population or asking about land area. To describe these interpretations, the lexicon could contain both entries ("How big is e", population(?, e)) and ("How big is  $e^{n}$ , area(?, e)), leading to two possible derivations. The Generate Derivations step shown in Figure 3 uses the lexicon to generate all possible derivations based on the entries in the lexicon. The queries produced by the derivations are scored in the Score Queries step and the top ranked query is used to search the database.

#### B. Modifications to Question Answering

We have modified the PARALEX question answering approach to determine whether or not the answer to a factoid question is private or not. We have made the following three modifications.

1) Creating a Private Database: We replace the database of facts with a database containing only facts which are considered to be private. This guarantees that if an answer to a query is found in the database, it must be a private answer. Since the number of private facts is very small relative to the set of answers to all possible factoid questions, the database used to determine privacy is much smaller than the database used in the original PARALEX approach which contained over 15 million facts. This system requires the creation of a database of private information. Such a database could be created manually, allowing a user to match the database contents to his/her enterprise. For example, if the system is being used to protect a medical office then the database would contain private medical information. Since we are experimenting with a set of phishing emails targeted at generic users, we have created our database based on samples of those emails.

Our procedure for creating the private database was to manually identify private questions and from 20,000 randomly selected phishing emails, and private form questions from 2,000 phishing emails within the larger set of 20,000. We manually determined that a question was private if we could not find the answer using Google. For each private question, we presented the question to the PARALEX tool and observed the formal queries that it created for the question using relations and entities already defined in its lexicon. We examined the top four queries generated by PARALEX and inserted answers to those queries into the private database, using the relations and entities contained in the queries. This process guarantees that if this question or a similar question is posed to the question answering tool, and answer will be found in the database and the question will be identified as being private.

2) *k-best Queries:* : Rather than using only the top ranked query, we search the database using the *k*-best queries. If matches are found for any of the k-best queries, the question is considered to be private. The chance that the correct answer will be found by one of the top k queries is considerably higher than the top query alone. The potential problem with this approach is that a question whose answer is not private may be incorrectly

classified because one of the queries generated from it does have a private answer. However this is unlikely because private data is such a small subset of the set of all question answers.

3) Lexicon Modification: : The original lexicon developed as part of the PARALEX system provides a mapping from natural language strings to concepts in the original database. Since we are changing the database, the lexicon must be modified to map to the concepts in the new database. The original lexicon is quite expansive, having been generated from a corpus of over 15 million question-answer pairs, but occasionally a new entity must be added to the database, and appropriate entries must be added to the lexicon. During the process of creating the new database, we needed to define only two new entities which were not part of the original lexicon. We also modified only 341 lexicon entries out of a total of over 6 million entries.

## VII. COMMAND ANALYSIS

Command analysis is performed by extracting the verb and the direct object of the command so that the verbobject pair can be used as a summary of the intent of the command. A command is considered to refer to a forbidden operation if its verb-object pair is found in a verb-object blacklist which describes forbidden operations. Extraction of the verb and direct object is performed by examining the typed dependency parse of the sentence which is generated during sentence processing as described in Section III. The *dobj* dependency relation indicates the direct object for phrases written in the active voice, and the nsubjpass dependency relation indicates the direct object for phrases written in the passive voice. Both the *dobj* and *nsubjpass* dependencies relate the verb to the direct object, so the verb-object pair is determined using one of these two relations.

#### A. Generating the Verb-Object Blacklist

Command analysis depends on the existence of a blacklist of verb-object pairs which is correct and complete. The blacklist could be created manually, allowing a user to match blacklist contents to his/her enterprise. For example, if the system is being used to protect a bank then the blacklist would contain the pair (*give*, *combination*). Since we are experimenting with a set of phishing emails targeted at generic users, we have created our blacklist based on samples of those emails.

Our goal is to find the verb-object pairs which are most closely associated with phishing emails, but are also most weakly associated with non-phishing emails. For this purpose, we compute the *term frequency-inverse document frequency* (TF-IDF) statistic [27] for each verbobject pair. TF-IDF is a well accepted statistic used in data mining and information retrieval to determine how important a term is in a corpus. The statistic takes the product of the *term frequency* which is a measure of how often a term appears in a corpus of documents, and the *inverse document frequency* which is a measure of how often the term appears in documents outside of the corpus. A term receives a high TF-IDF score if it is common within the corpus, but rare outside of the corpus.

For our problem, a term is a verb-object pair in a command, and the corpus in question is a random selection of 100,000 phishing emails from the set of phishing emails which we are using. For a set of non-corpus documents, we use 100,000 emails in the Enron email corpus [21] which is assumed not to contain phishing emails. All commands are identified in both the phishing and nonphishing emails, and all verb-object pairs are identified in each command. The TF-IDF statistic is computed for each verb-object pair and all verb-object pairs whose TF-IDF is above a threshold (0.45) is included in the blacklist. This produced a blacklist containing 508 verbobject pairs.

In order to improve the generality of the blacklist, we performed two additional processing steps on the blacklist. First, we considered synonyms of each word in the blacklist so that the use of synonyms in the social engineering attacks will not cause a command to be classified incorrectly. Additionally, we perform *lemmatization* which reduces different forms of the same word to their common stem. Lemmatization allows words to be recognized regardless of the form in which they are used in a sentence. We use the lemmatizer which is part of the Stanford CoreNLP Toolkit [23]. After this processing, the final blacklist contains 1709 verb-object pairs.

#### VIII. EXPERIMENTAL RESULTS

We have evaluated our approach by implementing it and using it to identify phishing emails. Our implementation is primarily a set of Python code, using Java when necessary to interface with a particular tool. Specifically, Java is used to interact with the Stanford Parser and CoreNLP [23] which have a Java API. The phishing email datasets which we use are presented in Table I and the non-phishing emails which we use are those contained in the Enron email corpus [21]. Of the total set of 187,048 phishing emails, we subtract the 100,000 which we used for creating the verb-object blacklist and creating the private database. For evaluating our system, we use the remaining 87,048 phishing emails and an equal number of non-phishing emails taken from the Enron corpus.

Table II contains the raw detection results using our system. Each cell in the table contains the count of

	Phishing	Enron			
Detected	56616 (TP)	14168 (FP)			
Not Detected	30432 (FN)	72880 (TN)			
TABLE II					
RAW DETECTION RESULTS					

how many emails fell into each category. The two rows indicate the labeling applied by our tool, either Detected or Not Detected. The two columns indicate the true label of the email, either Phishing (social engineering) or Enron (not social engineering). Each cell also contains initials indicating the correctness of the labeling: TP (true positive), TN (true negative), FP (false positive), or (FN) false negative. Both FP and FN indicate that the email was labeled incorrectly by our system. We also present the Precision (TP/(TP + FP)) and Recall (TP/(TP + FN)) summary statistics, Precision = 0.800 and Recall = 0.650.

## IX. DISCUSSION OF RESULTS

It is important to understand the reasons for the suboptimal results shown in Table II in order to determine if the approach is inherently flawed, or improvements can be made in the future to make the approach more effective. We will examine the reasons for both false negative and false positive examples.

#### A. False Negatives

False negative examples are those emails which are phishing emails but were not detected as phishing emails by our approach. In order to consider the reason for false negatives, we first need to classify different stages of a social engineering attack. A social engineering attack can be subdivided into at least 3 parts.

1) **Pretext** The act of *pretexting* is the creation of a scenario to persuade the target to either provide the desired information, or perform the desired action. We define the pretext of the attack as the communication which is used by the attacker to present the pretext to the target. The context of the pretext will define a false identity for the attacker which is trusted by the target to some degree. The pretext may be as simple as a false introduction such as, "Hi, I am Joe from the bank", but it may also include a detailed description of a false situation which would justify the communication attempt from the attacker's false identity. For example, the pretext might be, "Hi, I am Joe from the bank and we have detected strange activity on your account. We will need to verify your account information before we can fix the problem". This pretext defines a false, trusted identity, and justifies requests for account information.

- 2) Elicitation Elicitation is the process of building a rapport with the target in order to make the target comfortable enough to provide the desired information or perform the desired action. The target needs to trust the attacker and elicitation is the act of building that trust through communication. The degree of elicitation required depends on the self-awareness of the target; a naive target may immediately accept the pretext but a more sophisticated target might not. Intelligence field agents are often trained in elicitation, so a significant body of work exists exploring the different techniques available. Common techniques include the following [12]:
  - Appealing to Someone's Ego Subtle flattery can coax person into participating in an inappropriate conversation.
  - Expressing a Mutual Interest People tend to trust a person who seems to share the same interests and values.
  - Volunteering "Private" Information People tend to trust a person who shares information which seems to be private. Sharing private information can also create a sense of obligation in the target, creating that feeling that he should reciprocate by providing his own private information.
- 3) Information/Command Goal The culmination of the social engineering attack is to either request private information or ask the target to perform an inappropriate operation. The goal will vary based on the information desired ("Please confirm your social security number") or the operation desired ("Please click on the link").

Our detection approach can only detect the final stage of the attack, the **Information/Command Goal**. We observe that many of the undetected phishing emails are only the first stage in a potential sequence of emails, and as a result, involve pretexting and elicitation. These emails may tell a story to engage the victim, and then request that the victim respond in order to start a conversation. The following email is an example of this type of phishing email

I KNOW THIS MAIL WILL COME AS SURPRISE TO YOU BUT IN A BRIEF INTRODUCTION . MY NAME IS MR TERRY ARUMAH FROM GHANA WEST AFRICA . I AM A MARKETING MANGER OF TARKWAH COMMUNITY GOLD MINING CON-PAY IN TARKWAH COMMUNITY HERE IN THE REPUBLIC OF GHANA, WE HAVE GOLD DUST AND ALSO GOLD BAR OUR PRODUCT IS GOOD ,FOR YOU TO BE SURE OF THE TYPE OF GOLD YOU ARE BUYING YOU WILL BE ALLOWED TO TEST IT IN ANY PLACE OF YOUR CHOOSE SO IF YOU ARE INTERESTED PLEASE YOU CAN CALL US HERE +2335403977 OR REPLY US HERE OKAY. GOOD BYE TAKE GOOD CARE OF YOUR SELF .

Notice that the email requests that the victim responds with the statement, "PLEASE YOU CAN CALL US", but no overt attempt is made to gain information or suggest a forbidden operation. We manually examined 100 of the false negative emails in order to determine the specific reason why these were not detected. We found that the majority of these emails, 79%, were this type of email, only the beginning of a longer sequence of attack emails.

Although our approach does not detect pretexting or elicitation, we claim that our approach is still useful in practice because the Information/Command Goal stage must eventually occur, and our technique would detect the attack at that point.

### B. False Positives

False positives are the emails which are not phishing (Enron emails) but are detected as phishing emails by our approach. We manually examined 100 of the false positive emails in order to determine the specific reason why these were falsely detected. We found that the large majority of these emails, 97%, were detected because they were found to contain suspicious commands whose verb-object pairs were found to be in the blacklist. This occurred with the verb-object pairs such as (call, me), and (pay, < number >). These verb-object pairs are part of the blacklist, so they must have had relatively high TF-IDF scores, but these pairs can also be used in an innocuous way.

This indicates to us that we will need to improve the blacklist in the future. We can experiment with changing the TF-IDF threshold, but this may increase the number of false negatives. This may indicate that the pair of the verb and direct object are not sufficient to summarize the meaning of a command. We will explore using additional semantic information to add context, such as indirect objects also contained in the sentence.

## X. RELATED WORK

A commonly used approach to social engineering detection and prevention is to provide training for employees to make them aware of the risks [28], [10]. Training-based approaches rely on the human to detect and prevent attacks manually. The problem with these techniques is that the vulnerability of a person to a social engineering attack depends on the person's emotional state at the time of the attack, regardless of training

received. Manual attack prevention demands more discipline than can be expected from most people. For example, one training-based approach expects a person to internally answer a set of security-related questions before providing information to an external agent [4]. It is hard to believe that a person will consistently maintain this procedure, especially when under the influence of an attacker who is expert at manipulating the emotions of a victim.

## A. Automatic Detection

Many previous contributions in phishing detection rely on non-content-based information associated with the email, data contained in headers or log file entries. Examples of non-content-based information used include SMTP headers, NIDS logs, LDAP logs, and cc lists. Several approaches use this information to evaluate emails [14], [7], [30]. A notable approach in this category applied their technique to over 370 million emails and detected spearphishing campaigns with a false positive rate of only 0.004%. Existing non-content-based information are effective for detecting email-based social engineering attacks, but would not be useful for non-email attacks, since the same information is not available.

A number of approaches detect phishing email by performing *authorship identification*, analyzing various features of the email to verify that the true email author is the author who is claimed in the email [14], [7], [30], [18]. These approaches characterize emails and their senders using both non-content-based information as well as content-based information. Content-based information includes statistics on the frequency of words, characters, and n-grams in the text. An example is the ASCAI approach [18] which generates a *writeprint* for each known sender which is a list of the most common n-grams used in a compilation of emails attributed to the sender. A writeprint is generated for the email and it is compared to the writeprint of the sender to verify authorship.

Several approaches examine the URLs contained inside the message [9], [5]. The assumption is that many phishing attacks have the goal of convincing the user to click on a malicious link embedded inside the email in order to execute an attack such as downloading malware to the victim machine. Work in [9] performs logistic regression classification using a range of URL features. Features include the page rank of the domain, domain name presence in a white list, obfuscation of the domain name, and the inclusion of suspicious words in the URL. The LinkGuard tool presented in [5] uses regular expression pattern matching to identify URLs containing suspicious features. Features used in [5] include mismatch between URL domain name in the anchor text and the link, using the dotted decimal form IP address instead of a domain name, and use of encoding in the URL, domain names which are similar to well-known domain names.

Some content-based approaches use natural language processing (NLP) techniques to extract information from the email content. For example, EmailProfiler [7] uses the number of each part-of-speech as a feature, using a Stanford Parser to perform part-of-speech tagging. Other techniques attempt to infer some aspect of sentence meaning based on the presence of particular words. An example of this type of text analysis is seen in [29] which defines a set of rules which are regular expressions that match each expected category of phishing email. For example, [29] presents a rule for "financial opportunity" which detects when a windfall offer is sent. These emails typically contain congratulatory language such as "pleased", and "congratulations", and financial language such as "\$", and "dollars". PhishNet-NLP [33] defines several sets of words which indicate different goals on the part of the speaker. For example, if an attacker is attempting to convince a victim to perform a suspicious activity then words used might include "click", "follow", "visit", or "confirm". An attacker might convey a sense of urgency using the words "urgently", "desperately", or "immediately". The word lists are developed by evaluating a set of 20 known phishing emails. Work presented in [2] uses a similar approach, defining word lists which indicate a sense of urgency and the mention of money. Additionally, [2] defines word lists which indicate that the speaker is inducing a reply ("write", "contact", "get back", etc.) and the absence of the user's name.

#### XI. CONCLUSION

We present an approach to detect social engineering attacks and phishing emails. Our approach relies on semantic analysis of the content, rather than metadata which might be associated with emails. As a result, our approach can be applied to detecting social engineering dialogs which are composed of pure text. Our results on phishing emails demonstrate that the use of question answering and verb-object semantic information is useful in detecting social engineering. The applicability of our approach to the detection of any text-based social engineering attacks is also unique.

#### REFERENCES

- [1] 20% indians are victims of phishing attacks: Microsoft computing safety index. https://news.microsoft.com/en-in/20indians-are-victims-of-phishing-attacks-microsoft-computingsafety-index/#sm.0001dwtfby4yvdi411usig1jo8g4q, February 2014. Accessed: 2016-09-13.
- [2] S. Aggarwal, V. Kumar, and S. D. Sudarsan. Identification and detection of phishing emails using natural language processing techniques. In *Proceedings of the 7th International Conference* on Security of Information and Networks, SIN '14, 2014.

- [3] T. Bakhshi, M. Papadaki, and S. Furnell. A practical assessment of social engineering vulnerabilities. In *Human Aspects of Information Security and Assurance (HAISA)*, 2008.
- [4] M. Bezuidenhout, F. Mouton, and H. S. Venter. Social engineering attack detection model: Seadm. In *Information Security for South Africa (ISSA)*, 2010.
- [5] J. Chen and C. Guo. Online detection and prevention of phishing attacks. In *First International Conference on Communications* and Networking in China, Oct 2006.
- [6] M.-C. de Marneffe and C. D. Manning. The stanford typed dependencies representation. In Coling 2008: Proceedings of the workshop on Cross-Framework and Cross-Domain Parser Evaluation, 2008.
- [7] S. Duman, K. Kalkan-Cakmakci, M. Egele, W. Robertson, and E. Kirda. Emailprofiler: Spearphishing filtering with header and stylometric features of emails. In 2016 IEEE 40th Annual Computer Software and Applications Conference (COMPSAC), volume 1, June 2016.
- [8] A. Fader, L. S. Zettlemoyer, and O. Etzioni. Paraphrase-driven learning for open question answering. In ACL, 2013.
- [9] S. Garera, N. Provos, M. Chew, and A. D. Rubin. A framework for detection and measurement of phishing attacks. In *Proceed*ings of the 2007 ACM Workshop on Recurring Malcode, 2007.
- [10] D. Gragg. A multi-level defense against social engineering. Technical report, SANS Institute, December 2002.
- [11] T. Greening. Ask and ye shall receive: A study in social engineering. *SIGSAC Rev.*, 14(2), Apr. 1996.
- [12] C. Hadnagy. Social Engineering The Art of Human Hacking. Wiley Publishing Inc., 2011.
- [13] C. Hadnagy and P. Wilson. Social Engineering: The Art of Human Hacking. Wiley, 2010.
- [14] G. Ho, A. Sharma, M. Javed, V. Paxson, and D. Wagner. Detecting credential spearphishing in enterprise settings. In 26th USENIX Security Symposium (USENIX Security 17), 2017.
- [15] T. N. Jagatic, N. A. Johnson, M. Jakobsson, and F. Menczer. Social phishing. *Commun. ACM*, 50(10):94–100, 2007.
- [16] A. Karakasilitiosis, S. M. Furnell, and M. Papadaki. Assessing end-user awareness of social engineering and phishing. In Australian Information Warfare and Security Conference, 2006.
- [17] L. Kerstein, Paul. How can we stop http://www. phishing and pharming scams? csoonline.com/article/2118332/data-protection/ how-can-we-stop-phishing-and-pharming-scams-.html, July 2005. Accessed: 2016-09-13.
- [18] M. Khonji, Y. Iraqi, and A. Jones. Mitigation of spear phishing attacks: A content-based authorship identification framework. In 2011 International Conference for Internet Technology and Secured Transactions, December 2011.
- [19] T. Kiss and J. Strunk. Unsupervised multilingual sentence boundary detection. *Comput. Linguist.*, 32(4), Dec. 2006.
- [20] D. Klein and C. D. Manning. Accurate unlexicalized parsing. In Proceedings of the 41st Annual Meeting on Association for Computational Linguistics - Volume 1, 2003.
- [21] B. Klimt and Y. Yang. The Enron Corpus: A New Dataset for Email Classification Research. 2004.
- [22] J. A. Kreibich. Using SQLite. O'Reilly Media, Inc., 1st edition, 2010.
- [23] C. D. Manning, M. Surdeanu, J. Bauer, J. Finkel, S. J. Bethard, and D. McClosky. The Stanford CoreNLP natural language processing toolkit. In Association for Computational Linguistics (ACL) System Demonstrations, pages 55–60, 2014.
- [24] M. P. Marcus, M. A. Marcinkiewicz, and B. Santorini. Building a large annotated corpus of english: The penn treebank. *Comput. Linguist.*, 19(2), June 1993.
- [25] K. Mitnick and W. Simon. The Art of Intrusion: The Real Stories Behind the Exploits of Hackers, Intruders and Deceivers. Wiley, 2009.
- [26] G. L. Orgill, G. W. Romney, M. G. Bailey, and P. M. Orgill. The urgency for effective user privacy-education to counter social engineering attacks on secure computer systems. In *Proceedings*

of the 5th Conference on Information Technology Education, 2004.

- [27] G. Salton and M. J. McGill. Introduction to Modern Information Retrieval. McGraw-Hill, Inc., New York, NY, USA, 1986.
- [28] J. Scheeres. Establishing the Human Firewall: Reducing an Individual's Vulnerability to Social Engineering Attacks. Biblioscholar, 2012.
- [29] A. Stone. Natural-language processing for intrusion detection. *Computer*, 40(12), Dec 2007.
- [30] G. Stringhini and O. Thonnard. That ain't you: Blocking spearphishing through behavioral modelling. In Proceedings of the 12th International Conference on Detection of Intrusions and Malware, and Vulnerability Assessment - Volume 9148, DIMVA 2015, 2015.
- [31] O. Tilk and T. Alumäe. Bidirectional recurrent neural network with attention mechanism for punctuation restoration. In *Inter-speech 2016*, 2016.
- [32] 2013 Data Breach Investigations Report. Verizon, 2013.
- [33] R. Verma, N. Shashidhar, and N. Hossain. Detecting phishing emails the natural language way. In S. Foresti, M. Yung, and F. Martinelli, editors, *Computer Security ESORICS 2012*, volume 7459 of *Lecture Notes in Computer Science*. Springer Berlin Heidelberg, 2012.
- [34] M. Workman. A test of interventions for security threats from social engineering. *Inf. Manag. Comput. Security*, 16(5), 2008.