
## Local search algorithms

CS171, Fall Quarter, 2019
Introduction to Artificial Intelligence
Prof. Richard Lathrop



Read Beforehand: R&N 4.1-4.2, 4.6

**Optional:** R&N 4.3-4.5





## Local search algorithms

- In many optimization problems, the path to the goal is irrelevant; the goal state itself is the solution
  - Local search: widely used for <u>very big</u> problems
  - Returns good but <u>not optimal</u> solutions
  - Usually very slow, but can yield good solutions if you wait
- State space = set of "complete" configurations
- Find a complete configuration satisfying constraints
  - Examples: n-Queens, VLSI layout, airline flight schedules
- Local search algorithms
  - Keep a single "current" state, or small set of states
  - Iteratively try to improve it / them
  - Very memory efficient
    - keeps only one or a few states
    - You control how much memory you use

## Basic idea of local search (many variations)

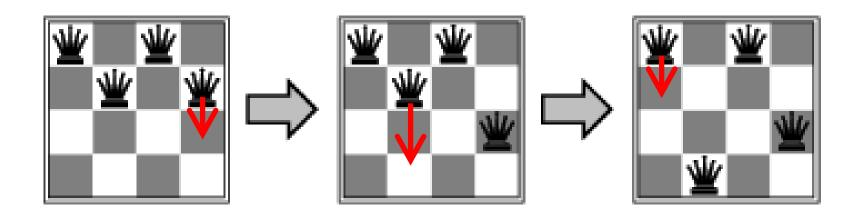
```
// initialize to something, usually a random initial state
// alternatively, might pass in a human-generated initial state
best\ found \leftarrow current\ state \leftarrow RandomState()
                                                      You, as algorithm
// now do local search
                                                      designer, write
loop do
                                                      the functions
                                                      named in red.
  if (tired of doing it) then return best found
  else
     current state ← MakeNeighbor( current state )
     if ( Cost(current state) < Cost(best found) ) then</pre>
        // keep best result found so far
```

Typically, "tired of doing it" means that some resource limit is exceeded, e.g., number of iterations, wall clock time, CPU time, etc. It may also mean that result improvements are small and infrequent, e.g., less than 0.1% result improvement in the last week of run time.

best found  $\leftarrow$  current state

## Example: *n*-queens

- Goal: Put n queens on an n × n board with no two queens on the same row, column, or diagonal
- Neighbor: move one queen to another row
- Search: go from one neighbor to the next...



## Algorithm design considerations

- How do you represent your problem?
- What is a "complete state"?
- What is your objective function?
  - How do you measure <u>cost</u> or <u>value</u> of a state?
  - Stand on your head: cost = -value, value = -cost
- What is a "neighbor" of a state?
  - Or, what is a "step" from one state to another?
  - How can you compute a neighbor or a step?
- Are there any constraints you can exploit?

## Random restart wrapper

- We'll use stochastic local search methods
  - Return different solution for each trial & initial state
- Almost every trial hits difficulties (see sequel)
  - Most trials will not yield a good result (sad!)
- Using many random restarts improves your chances
  - Many "shots at goal" may finally get a good one
- Restart a random initial state, many times
  - Report the best result found across many trials

## Random restart wrapper

best\_found ← RandomState() // initialize to something

```
// now do repeated local search
loop do
  if (tired of doing it)
    then return best_found
  else
    result ← LocalSearch( RandomState() )
    if ( Cost(result) < Cost(best_found) )
        // keep best result found so far
        then best_found ← result</pre>
```

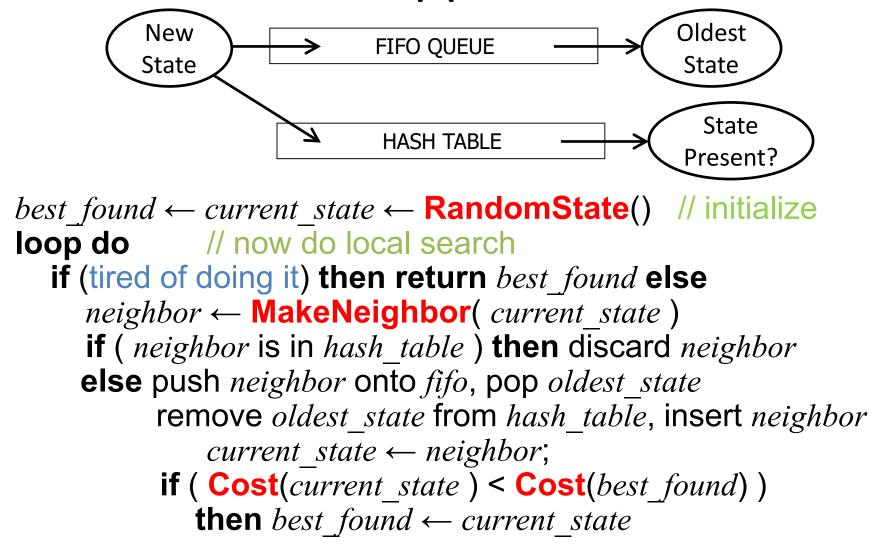
You, as algorithm designer, write the functions named in red.

Typically, "tired of doing it" means that some resource limit has been exceeded, e.g., number of iterations, wall clock time, CPU time, etc. It may also mean that result improvements are small and infrequent, e.g., less than 0.1% result improvement in the last week of run time.

## Tabu search wrapper

- Add recently visited states to a tabu-list
  - Temporarily excluded from being visited again
  - Forces solver away from explored regions
  - Less likely to get stuck in local minima (hope, in principle)
- Implemented as a hash table + FIFO queue
  - Unit time cost per step; constant memory cost
  - You control how much memory is used
- RandomRestart( TabuSearch ( LocalSearch() ) )

## Tabu search wrapper (inside random restart!)



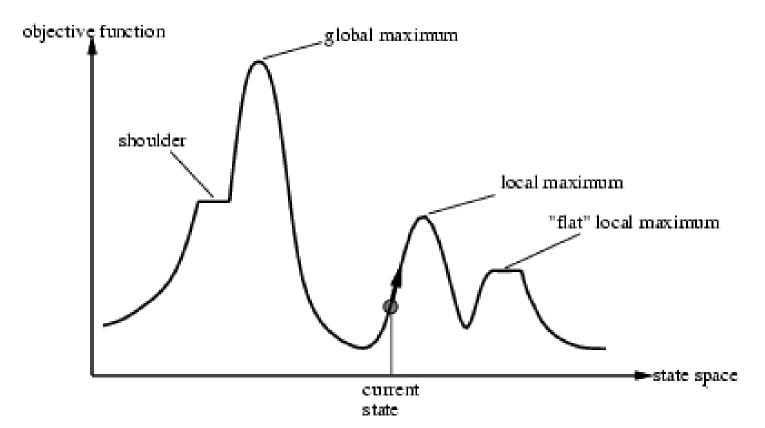
## Local search algorithms

- Hill-climbing search
  - Gradient descent in continuous state spaces
  - Can use, e.g., Newton's method to find roots
- Simulated annealing search
- Local beam search
- Genetic algorithms
- Linear Programming (for specialized problems)

#### **Local Search Difficulties**

These difficulties apply to ALL local search algorithms, and become MUCH more difficult as the search space increases to high dimensionality.

- Problems: depending on state, can get stuck in local maxima
  - Many other problems also endanger your success!!



#### **Local Search Difficulties**

These difficulties apply to ALL local search algorithms, and become MUCH more difficult as the search space increases to high dimensionality.

- Ridge problem: Every neighbor appears to be downhill
  - But the search space has an uphill!! (worse in high dimensions)

#### Ridge:

Fold a piece of paper and hold it tilted up at an unfavorable angle to every possible search space step.
Every step leads downhill; but the ridge leads uphill.

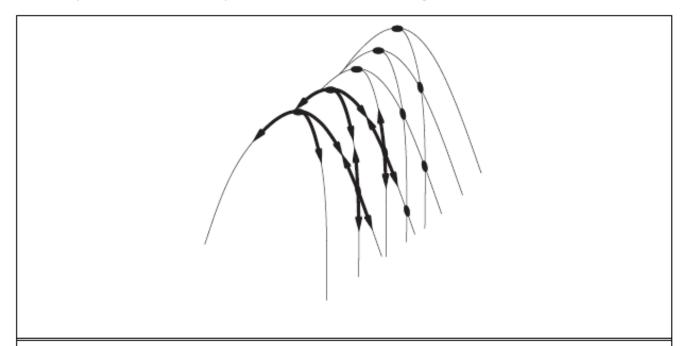


Figure 4.4 FILES: figures/ridge.eps (Tue Nov 3 16:23:29 2009). Illustration of why ridges cause difficulties for hill climbing. The grid of states (dark circles) is superimposed on a ridge rising from left to right, creating a sequence of local maxima that are not directly connected to each other. From each local maximum, all the available actions point downhill.

## Hill-climbing search

You must shift effortlessly between maximizing value and minimizing cost

"...like trying to find the top of Mount Everest in a thick fog while suffering from amnesia"

```
function Hill-Climbing(problem) returns a state that is a local maximum inputs: problem, a problem local variables: current, a node neighbor, a node

current ← Make-Node(Initial-State[problem])

loop do

neighbor ← a highest-valued successor of current

if Value[neighbor] ≤ Value[current] then return State[current]

current ← neighbor
```


Equivalently: "if Cost[neighbor] ≥ Cost[current] then ..."

# Example: Hill-climbing, 8-queens

h = # of pairs of queens that are attacking each other, either directly or indirectly (cost)

h=17 for this state


Each number indicates *h* if we move a queen in its column to that square



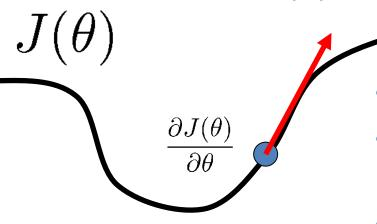
12 (boxed) = best h among all neighors; select one randomly

# Example: Hill-climbing, 8-queens

- A local minimum with h=1
- All one-step neighbors have higher h values
- What can you do to get out of this local minimum?



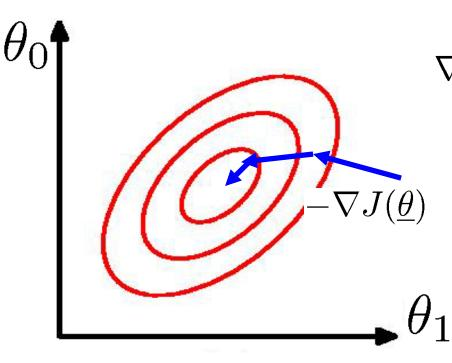
- Hill-climbing in continuous state spaces
- Denote "state" as  $\theta$ , a vector of parameters
- Denote cost as J(θ)



The curly D means to take a derivative while holding all other variables constant. You are not responsible for multivariate calculus, but gradient descent is a very important method, so it is presented.

- How to change θ to improve J(θ)?
- Choose a direction in which J(θ) is decreasing
  - Derivative  $\frac{\partial J(\theta)}{\partial \theta}$ 
    - Positive => increasing cost
    - Negative => decreasing cost

Hill-climbing in continuous spaces



Gradient vector

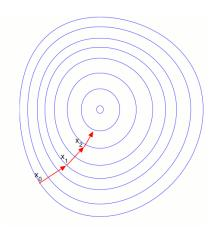
$$\nabla J(\underline{\theta}) = \begin{bmatrix} \frac{\partial J(\underline{\theta})}{\partial \theta_0} & \frac{\partial J(\underline{\theta})}{\partial \theta_1} & \dots \end{bmatrix}$$

Gradient = direction of steepest ascent

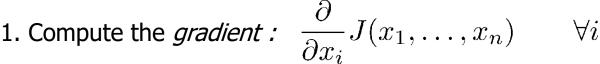
Negative gradient = steepest descent

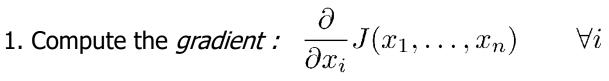
#### Hill-climbing in continuous spaces

Gradient = the most direct direction up-hill in the objective (cost) function, so its negative minimizes the cost function.



\* Assume we have some cost-function:  $J(x_1, x_2, \ldots, x_n)$ and we want minimize over continuous variables  $x_1, x_2, ..., x_n$ 





2. Take a small step downhill in the direction of the gradient:

$$x_i' = x_i - \lambda \frac{\partial}{\partial x_i} J(x_1, \dots, x_n)$$

3. Check if  $J(x'_1, ..., x'_n) < J(x_1, ..., x_n)$ 

(or, Armijo rule, etc.)

4. If true then accept move, if not "reject".

(decrease step size, etc.)

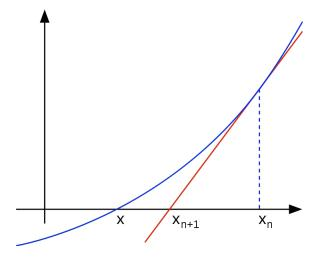
5. Repeat.

#### Hill-climbing in continuous spaces

- How do I determine the gradient?
  - Derive formula using multivariate calculus.
  - Ask a mathematician or a domain expert.
  - Do a literature search.
- Variations of gradient descent can improve performance for this or that special case.
  - See <u>Numerical Recipes in C</u> (and in other languages) by Press, Teukolsky, Vetterling, and Flannery.
  - Simulated Annealing, Linear Programming too
- Works well in smooth spaces; poorly in rough.

## Newton's method

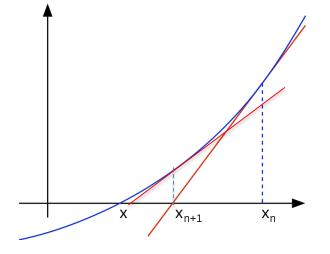
- Want to find the roots of f(x)
  - "Root": value of x for which f(x)=0



- Initialize to some point x<sub>n</sub>
- Compute the tangent at  $x_n$  & compute  $x_{n+1}$  = where it crosses x-axis

## Newton's method

- Want to find the roots of f(x)
  - "Root": value of x for which f(x)=0



- Initialize to some point x<sub>n</sub>
- Compute the tangent at  $x_n$  & compute  $x_{n+1}$  = where it crosses x-axis
- Repeat for  $x_{n+1}$ 
  - Does not always converge; sometimes unstable
  - If converges, usually very fast
  - Works well for smooth, non-pathological functions; accurate linearization
  - Works poorly for wiggly, ill-behaved functions; tangent is a poor guide to root

# Simulated annealing (Physics!)

 Idea: escape local maxima by allowing some "bad" moves but gradually decrease their frequency

function Simulated-Annealing (problem, schedule) returns a solution state

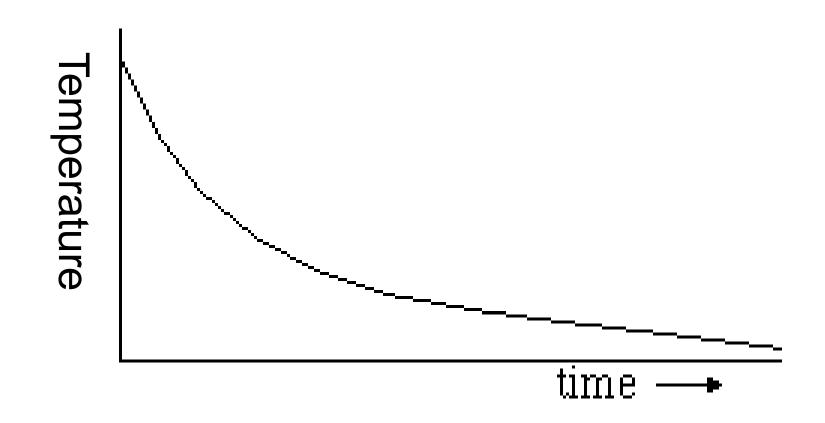
```
inputs: problem, a problem schedule, a mapping from time to "temperature" local variables: current, a node next, a node T, a "temperature" controlling prob. of downward steps current \leftarrow \text{MAKE-NODE}(\text{INITIAL-STATE}[problem]) for t \leftarrow 1 to \infty do T \leftarrow schedule[t] if T = 0 then return current

next \leftarrow \text{a randomly selected successor of } current
\Delta E \leftarrow \text{VALUE}[next] - \text{VALUE}[current]
if \Delta E > 0 then current \leftarrow next
else current \leftarrow next only with probability e^{\Delta E/T} which is
```

Improvement: Track the BestResultFoundSoFar. Here, this slide follows Fig. 4.5 of the textbook, which is simplified.

# Typical annealing schedule

- Usually use a decaying exponential
- Axis values scaled to fit problem characteristics



## Probability( accept worse successor )

- Decreases as temperature T decreases
- •Increases as  $|\Delta E|$  decreases
- •Sometimes, step size also decreases with T

(accept very bad moves early on; later, mainly accept "not very much worse")

Te
3
D D
er:
at
$\overline{\mathbf{Q}}$

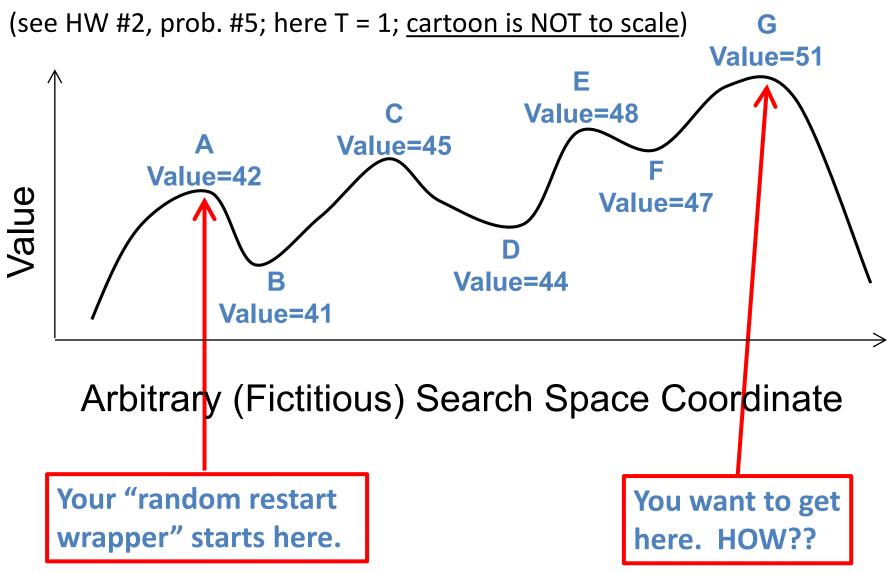
e <sup>ΔE</sup> /T		Temperature T	
		High	Low
Δ <b>E</b>	High	Medium	Low
	Low	High	Medium

 $next \leftarrow$  a randomly selected successor of current $\Delta E \leftarrow VALUE[next] - VALUE[current]$ 

if  $\Delta E > 0$  then  $current \leftarrow next$ else  $current \leftarrow next$  only with probability

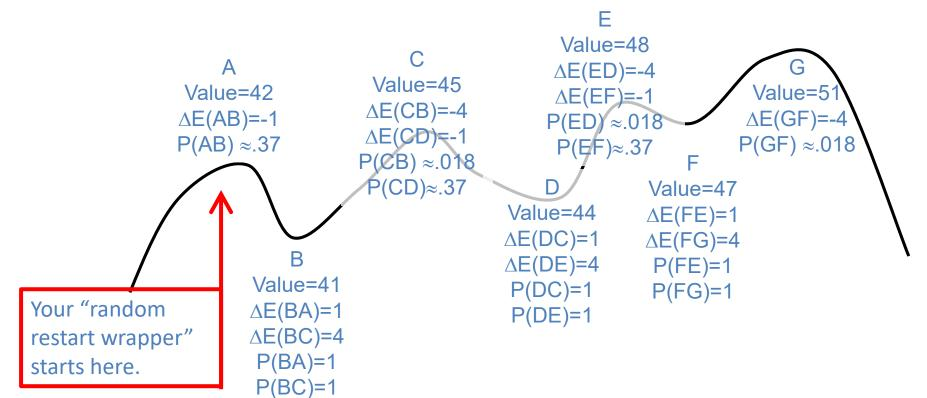


## Goal: "ratchet up" a bumpy slope



This is an illustrative cartoon...

# Goal: "ratchet up" a jagged slope



X	-1	-4
$e^x$	≈.37	≈.018

This is an illustrative cartoon...

From A you will accept a move to B with  $P(AB) \approx .37$ . From B you are equally likely to go to A or to C. From C you are  $\approx 20$ X more likely to go to D than to B. From D you are equally likely to go to C or to E. From E you are  $\approx 20$ X more likely to go to F than to D. From F you are equally likely to go to E or to G. Remember best point you ever found (G or neighbor?).

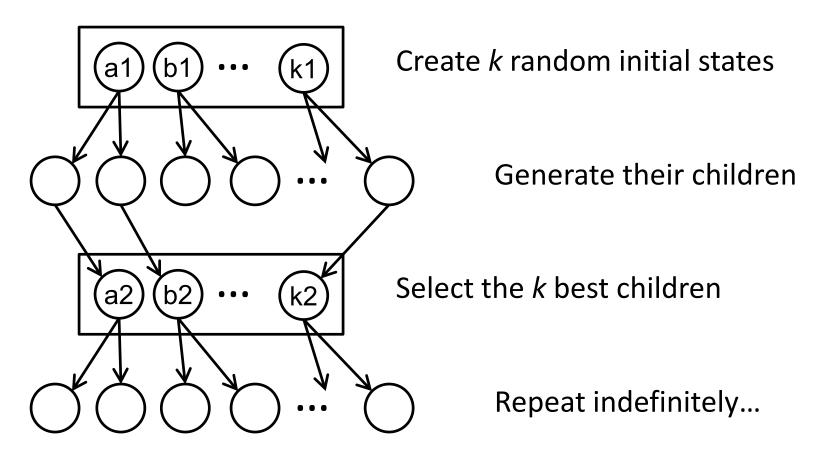
# Properties of simulated annealing

- One can prove:
  - If T decreases slowly enough, then simulated annealing search will find a global optimum with probability approaching 1
  - Unfortunately this can take a VERY VERY long time
  - Note: in any finite search space, random guessing also will find a global optimum with probability approaching 1
  - So, ultimately this is a very weak claim
- Often works very well in practice
  - But usually VERY VERY slow
- Widely used in VLSI layout, airline scheduling, etc.

### Local beam search

- Keep track of k states rather than just one
- Start with k randomly generated states
- At each iteration, all the successors of all k states are generated
- If any one is a goal state, stop; else select the *k* best successors from the complete list and repeat.
- Concentrates search effort in areas believed to be fruitful
  - May lose diversity as search progresses, resulting in wasted effort

## Local beam search



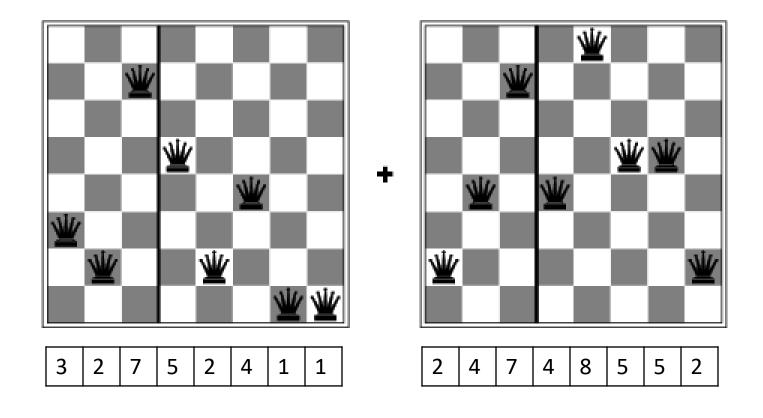
Is it better than simply running k searches? Maybe...??

# Genetic algorithms (<u>Darwin!!</u>)

- A state = a string over a finite alphabet (an <u>individual</u>)
  - A successor state is generated by combining two parent states
- Start with k randomly generated states (a population)
- Fitness function (= our heuristic objective function).
  - Higher fitness values for better states.
- <u>Select</u> individuals for next generation based on fitness
  - P(individual in next gen.) = individual fitness/total population fitness
- <u>Crossover</u> fit parents to yield next generation (<u>offspring</u>)
- Mutate the offspring randomly with some low probability


# Example: N-Queens

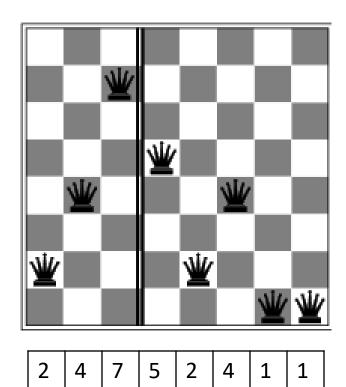
Each "individual" is a vector of each queen's row



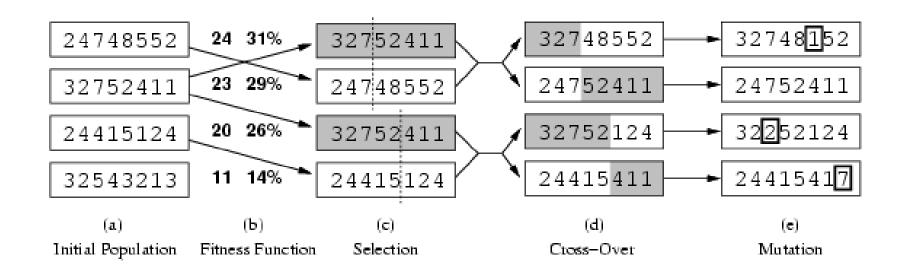
# Example: N-Queens

Resulting individuals after cross-over

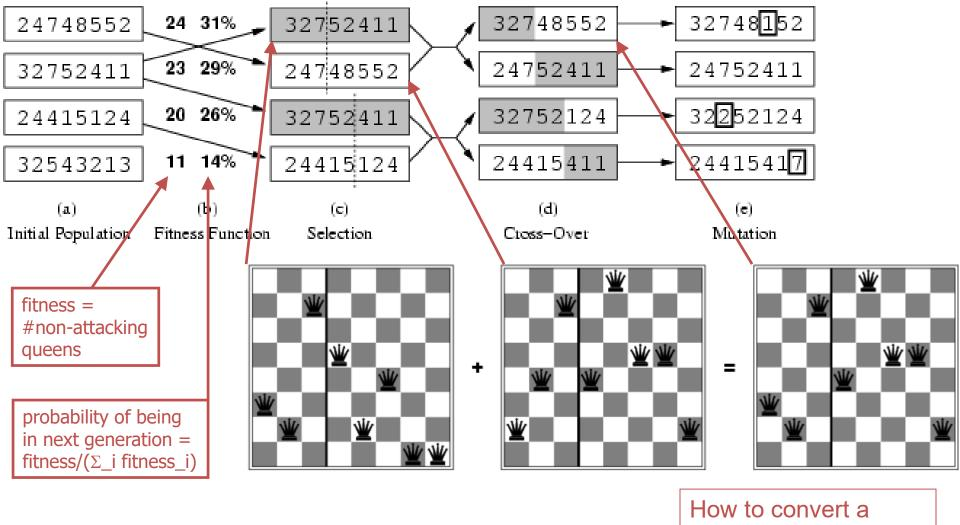




## Genetic algorithms



- Fitness function (value): number of non-attacking pairs of queens (min = 0, max =  $8 \times 7/2 = 28$ )
- 24/(24+23+20+11) = 31%
- 23/(24+23+20+11) = 29%; etc.



- Fitness function: #non-attacking queen pairs
  - min = 0, max = 8 × 7/2 = 28
- $\Sigma_{i}$  fitness\_i = 24+23+20+11 = 78
- P(pick child\_1 for next gen.) = fitness\_1/( $\Sigma_i$  fitness\_i) = 24/78 = 31%
- P(pick child 2 for next gen.) = fitness  $2/(\Sigma \text{ i fitness i}) = 23/78 = 29\%$ ; etc

fitness value into a

probability of being in

the next generation.

## **Linear Programming**

- Maximize:  $z = c_1 x_1 + c_2 x_2 + ... + c_n x_n$
- Primary constraints:  $x_1 \ge 0$ ,  $x_2 \ge 0$ , ...,  $x_n \ge 0$
- Arbitrary additional linear constraints:

$$a_{i1} x_1 + a_{i2} x_2 + \dots + a_{in} x_n \le a_i, (a_i \ge 0)$$

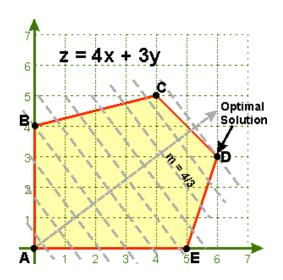
$$a_{j1} x_1 + a_{j2} x_2 + \dots + a_{jn} x_n \ge a_j \ge 0$$

$$b_{k1} x_1 + b_{k2} x_2 + \dots + b_{kn} x_n = b_k \ge 0$$

- Restricted class of linear problems.
  - Efficient for very large problems(!!) in this class.

# Linear Programming Efficient Optimal Solution For a Restricted Class of Problems

- •Very efficient "off-the-shelf" solvers are available for LPs.
- They quickly solve large problems with thousands of variables.



## Summary

- Local search maintains a complete solution
  - Maintains a complete solution, seeks consistent (or at least good)
  - vs: Path search maintains a consistent solution; seeks complete
  - Goal of both: consistent & complete solution

#### Types:

- hill climbing, gradient ascent
- simulated annealing, other Monte Carlo methods
- Population methods: beam search; genetic / evolutionary algorithms
- Wrappers: random restart; tabu search
- Local search often works well on very large problems
  - Abandons optimality
  - Always has some answer available (best found so far)
  - Often requires a very long time to achieve a good result